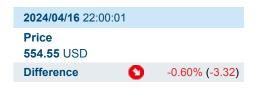
THERMO FISHER SCIENTIFIC INC.

ISIN: **US8835561023** WKN: **883556102**

Overview



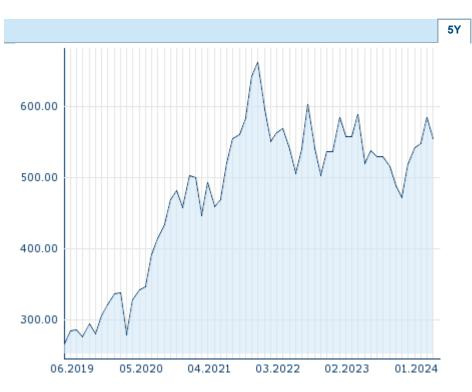
| General attributes | | | | |
|--------------------|------------------------------------|--|--|--|
| ISIN | US8835561023 | | | |
| Symbol | TMO | | | |
| Exchange | NYSE | | | |
| Currency | USD | | | |
| Sector | Chemical / Pharmaceutical / Health | | | |
| Security type | Stock | | | |
| Market cap (m) | 199,316 EUR | | | |
| Benchmark | S&P 500 | | | |

| Market data | |
|-------------------|------------------|
| Bid (Bid size) | 541.14 USD (100) |
| Ask (Ask size) | 579.46 USD (100) |
| Open | 559.04 USD |
| High | 559.04 USD |
| Low | 552.685 USD |
| Close (prev. day) | 557.87 USD |
| VWAP | 554.833805 USD |
| Volume (pcs) | 1,010,299 |
| Trading volume | 560,538,237.14 |
| Number of trades | 31,361 |
| Last size | _ |

| Futures and Options | |
|----------------------------|---|
| Related Futures | - |
| Related Options | _ |

PDF Downloads

Company report: THERMO FISHER SCIENTIFIC INC.



Information about previous performance does not guarantee future performance. **Source:** FactSet

Recent research

| on instrument | on sector | on market | |
|---------------|--------------------|-----------------------|----------|
| Date | | Headline | Download |
| 2024/04/03 | 80. J.S. 821 TS | Global Equity Ratings | |
| 2024/03/13 | 8. LØ Ø1 1% | Global Equity Ratings | |
| 2024/02/22 | 8. J.B 81 TS | Global Equity Ratings | |
| 2024/02/14 | 8. LØ Ø1 1% | Global Equity Ratings | |
| 2024/01/23 | 8. L2 27 TS | Global Equity Ratings | .≛. |



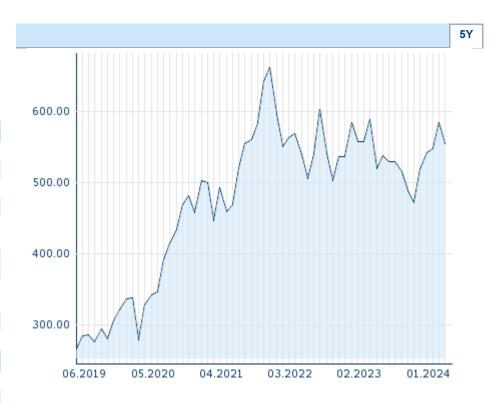
Details

| 2024/04/16 22:00 | :01 | |
|-------------------------|-----|----------------|
| Price | | |
| 554.55 USD | | |
| Difference | 0 | -0.60% (-3.32) |

| General attributes | | |
|--------------------|------------------------------------|--|
| ISIN | US8835561023 | |
| Symbol | TMO | |
| Exchange | NYSE | |
| Currency | USD | |
| Sector | Chemical / Pharmaceutical / Health | |
| Security type | Stock | |
| Market cap (m) | 199,316 EUR | |
| Benchmark | S&P 500 | |

| Market data | |
|-------------------|------------------|
| Bid (Bid size) | 541.14 USD (100) |
| Ask (Ask size) | 579.46 USD (100) |
| Open | 559.04 USD |
| High | 559.04 USD |
| Low | 552.685 USD |
| Close (prev. day) | 557.87 USD |
| VWAP | 554.833805 USD |
| Volume (pcs) | 1,010,299 |
| Trading volume | 560,538,237.14 |
| Number of trades | 31,361 |
| Last size | - |

| Performance and Risk | | | | | |
|----------------------|---------|--------|---------|--|--|
| | 6m | 1Y | 3Y | | |
| Perf (%) | +12.91% | -2.52% | +26.94% | | |
| Perf (abs.) | +59.70 | -13.50 | +110.80 | | |
| Beta | 1.13 | 0.97 | 0.90 | | |
| Volatility | 21.62 | 20.77 | 25.02 | | |



Information about previous performance does not guarantee future performance. $\textbf{Source:} \ \ \textbf{FactSet}$

| Price data | |
|---|-------------------------|
| Ø price 5 days Ø volume 5 days (pcs.) | 565.19 USD (1,164,383) |
| Ø price 30 days Ø volume 30 days (pcs.) | 580.42 USD (1,313,282) |
| Ø price 100 days Ø volume 100 days (pcs.) | 547.82 USD (1,579,612) |
| Ø price 250 days Ø volume 250 days (pcs.) | 528.94 USD (1,634,136) |
| YTD High date | 603.82 USD (2024/03/08) |
| YTD Low date | 527.32 USD (2024/01/04) |
| 52 Weeks High date | 603.82 USD (2024/03/08) |
| 52 Weeks Low date | 415.60 USD (2023/10/25) |

| All listings for THERMO FISHER SCIENTIFIC INC. | | | | | |
|--|----------------|-------|------------|-----------------------|------------------|
| Exchange 🖶 | Date | Time | Price | Trading volume (mio.) | Number of trades |
| Xetra | 2024/ 04/16 | 17:35 | 522.90 EUR | 0.07 | 20 |
| Vienna Stock Exchange | 2024/ 04/16 | 17:32 | 522.00 EUR | 0.00 | 2 |
| Tradegate | 2024/ 04/16 | 22:26 | 522.10 EUR | 0.28 | 64 |
| Stuttgart | 2024/ 04/16 | 21:49 | 521.60 EUR | 0.00 | 5 |
| NYSE | 2024/ | 22:00 | 554.55 USD | 560.54 | 31,361 |



| | 04/16 | | | | |
|--|----------------|-------|-------------|------|----|
| Munich | 2024/ 04/16 | 08:04 | 526.70 EUR | 0.00 | 1 |
| London Stock Exchange | 2024/ 04/16 | 17:13 | 554.64 USD | 0.13 | 11 |
| Frankfurt | 2024/ 04/16 | 15:13 | 523.00 EUR | 0.02 | 2 |
| Euronext Milan MTF Trading After Hours | 2024/ 03/07 | 18:20 | 543.20 EUR | 0.01 | 1 |
| Euronext Milan MTF Global Equity Market | 2024/ 04/16 | 17:44 | 522.50 EUR | 0.00 | 1 |
| Duesseldorf | 2024/ 04/16 | 08:10 | 522.50 EUR | 0.00 | 3 |
| Berlin | 2024/ 04/16 | 08:08 | 522.50 EUR | 0.00 | 2 |
| BX Swiss | 2024/ 04/02 | 18:00 | 514.465 CHF | 0.01 | 3 |



Company profile

Company Logo



Contact Details

THERMO FISHER SCIENTIFIC INC.

- -

168 Third Avenue - 02451 Waltham

Telefon: +1-781-622-1000 Fax: +1-781-622-1207

E-mail: -

PDF Downloads

Company report: THERMO FISHER SCIENTIFIC INC.



Thermo Fisher Scientific, Inc. engages in the provision of analytical instruments, equipment, reagents and consumables, software, and services for research, analysis, discovery, and diagnostics. It operates through the following segments: Life Sciences Solutions, Analytical Instruments, Specialty Diagnostics, and Laboratory Products and Services. The Life Sciences Solutions segment is composed of a portfolio of reagents, instruments, and consumables used in biological and medical research, discovery and production of new drugs and vaccines, as well as diagnosis of infection and disease. The Analytical Instruments segment offers instruments, consumables, software, and services that are used for a range of applications in the laboratory, on the production line, and in the field. The Specialty Diagnostics segment provides diagnostic test kits, reagents, culture media, instruments, and associated products used to increase the speed and accuracy of diagnoses. The Laboratory Products and Services segment is involved in providing everything needed for the laboratory, including a combination of self-manufactured and sourced products for customers in research, academic, government, industrial, and healthcare settings. The company was founded on October 11, 1960 and is headquartered in Waltham, MA.

Members of Management Board

Ł

| | magement Board |
|-------------------------|---------------------------------|
| C. Harris | Member of Board of Directors |
| Debora Spar | Member of Board of Directors |
| Tyler Jacks | Member of Board of Directors |
| Dion Weisler | Member of Board of Directors |
| James Mullen | Member of Board of Directors |
| Jennifer Johnson | Member of Board of Directors |
| Lars Rebien Sørensen | Member of Board of Directors |
| Nelson Chai | Member of Board of Directors |
| R. Keith | Member of Board of Directors |
| Ruby Chandy | Member of Board of Directors |
| Scott Sperling | Member of Board of Directors |
| Marc N. Casper | Chairman of Managing Board |
| Alan Sachs | Member of Executive Committee |
| Dan Shine | Member of Executive Committee |
| Daniella Cramp | Member of Executive Committee |
| Fred Lowery | Member of Executive Committee |
| Gianluca Pettiti | Member of Executive Committee |



| Karen E. Nelson | Member of Executive Committee |
|------------------|-------------------------------|
| Konrad Bauer | Member of Executive Committee |
| Lisa Britt | Member of Executive Committee |
| Michael A. Boxer | Member of Executive Committee |
| Michel Lagarde | Member of Executive Committee |
| Mike Shafer | Member of Executive Committee |
| Monica Manotas | Member of Executive Committee |
| Paul Parker | Member of Executive Committee |

