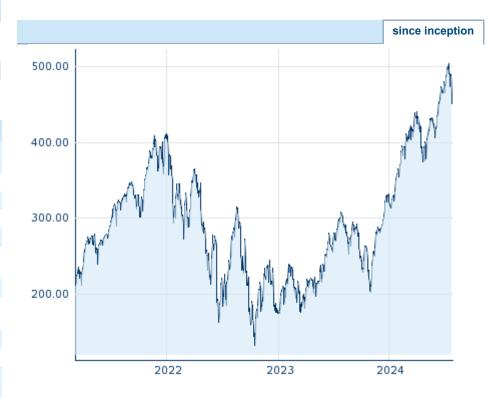
Erste Group Turbo long E-mini S&P 500 Open end

ISIN: AT0000A2QBG7 WKN: EB039K

Overview

2024/07/26 16:29:48	
Bid	Ask
456.41	457.31
Difference <	1.30% (5.87)

General attributes		
Issuer	Erste Group Bank	
	AG	
Product type	Turbo long/short	
Long/ Short	long	
Stock exchange	PRS	
Underlying	E-mini S&P 500	
Current underlying	E-Mini S&P 500 SEP24	
Underlying ISIN	-	
Underlying stock exchange	CME	
Underlying currency	USD	
Price underlying	5,499.25 USD	
Date	2024/07/26 22:59:59	
Strike	3,541.4937 USD	
Strike distance in %	35.60%	
Barrier	3,641.4937 USD	
Barrier distance	1,857.76 USD	
Barrier distance in %	33.78%	
Knocked out	no	
Pay back value	-	
Leverage	2.81	
Multiplier	0.0100000	
Start price product	207.09	
Currency	CZK	
Issue date	2021/03/08	
Last rollover	2024/06/18	
Expected next rollover	2024/09/17	
First trading day	2021/03/08	
Last trading day	Open end	
Maturity	Open end	



Information about previous performance does not guarantee future performance. Performances under 12 month have only little informative value because of the short maturity.

Source: Česká spořitelna, a. s.

Advantages



- With a turbo long you profit from rising underlying prices, with a turbo short from falling prices.
- The time value and the volatility of the underlying have almost no influence on the price of the turbo.
- Turbos have transparent prices.

Disadvantages

Please note that the target market of this investment instrument is listed below. If you do not meet any of the listed parameters, you may be outside the specified target market!

The target market defines the set of investors (retail clients) for whom the investment product is intended.

This investment product is intended for investors who:

Please read the disclaimer at the end of the document.



Quanto no

The calculation of the key figures is based on the most recently delivered price of the underlying (see date/time stamp in tab underlying).

Price information	
Today open	451.36
Today high	458.51
Today low	450.29
Close (previous day)	451.00
Spread in %	0.20 %
Spread absolute	0.90
Spread harmonised	90.00
High price (52 weeks)	506.45
Low price (52 weeks)	140.69

Performance	
Performance YTD in %	+37.74%
Performance 1 month in %	-1.77%
Performance 6 months in %	+27.49%
Performance 1 year in %	+51.81%
Performance 3 years in %	+41.12%
Performance 5 years in %	-
Performance since inception in %	+120.61%

- have sufficient knowledge and/or experience regarding structured products and type of underlying asset.
- seek investment profit
- are able to accept a level of risk that is in accordance with the risk indicator of the product specified in General attributes.
- In the event of an unfavorable development of the investment, they are able to bear the possible loss, which is ilustrated by performance scenarios, see Key Information Document (KID).
- Are interested in holding the product until the maturity specified in General attributes.

This investment product is not intended for investors (negative product target market), who:

- do not have sufficient knowledge regarding structured investment instruments and the type of underlying asset
- are unable to bear the loss of invested funds indicated in the Key Information Document (KID) in the event of an unfavorable development of the investment

The client's compatibility with the product's target market will be evaluated during the purchase process.

The leverage effect can lead to disproportionate losses. There is no capital guarantee, and a total loss of

the invested capital is possible.

- If this product is not secured against a currency risk, the performance of the product is affected by the positive or negative trend of the exchange rate between the product's currency (CZK) and the currency in which the underlying asset is traded. If CZK strengthens, the price falls and if CZK weakens the price rises.
- Investors bear the credit risk of the issuer.
- Investors are exposed to the risk that Erste Group Bank AG may not be able to meet its obligations in the event of insolvency.
- There is a possibility of a total loss of the capital invested
- This security is not covered by any deposit insurance scheme.

Please read the disclaimer at the end of the document.



Turbo long/short | Description

Turbo long/short allow you to benefit from market fluctuations in both ways. Turbo Long benefit from rising prices, Turbo Short from falling ones. Every incremental movement in the price of the underlying may lead to disproportionately high returns due to the leverage effect. However, while the unlimited upward potential is the upside of this particular Turbo , the risk of losing the entire capital invested if the set barrier has been broken is its downside.

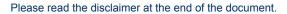
In the case of Turbo Long the barrier is set below the current price of the underlying. Turbo Short will have the barrier set above the current price of the underlying. There are Turbo long/short with and without expiry date.

There is no entitlement to dividends from the underlying instrument.

Secondary market

During the term it is possible to sell the product during the trading hours at the exchanges, where the product is listed.

The settlement at maturity of the certificate will realize within 7 working days. The settlement at knock-out of the certificate will realize within 7 working days.



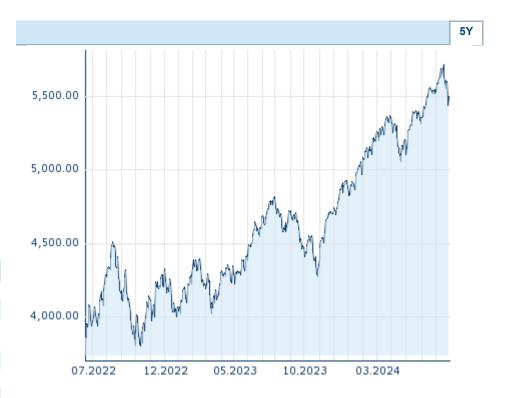


Underlying

2024/07/26 16:29	9:48
Bid	Ask
456.41	457.31
Difference	1.30% (5.87)

Date: 2024/07/26 22:59:59		
Underlying Quote		
5,499.25 USD		
Difference <	+1.07% (58.00)	

General attributes underlying		
Name	E-mini S&P 500	
ISIN	-	
Stock exchange (underlying)	CME	
Currency (underlying)	USD	
Start value underlying	3,873.5000	
Current underlying	E-Mini S&P 500 SEP24	
Last rollover	2024/06/18	
Expected next rollover	2024/09/17	
Price	5,499.25	
Time	24/07/26 - 22:59:59	
Change in %	1.07%	
Today high	5,528.25	
Today low	5,445.25	
High price (52 weeks)	5,721.25	
Low price (52 weeks)	4,255.50	



Information about previous performance does not guarantee future performance. Performances under 12 month have only little informative value because of the short maturity.

Source: FactSet

Notice on chart of future underlyings

The chart displays the performance of the future currently serving as underlying. The underlying changes monthly or quarterly, as shortly before the future expires there is a roll-over in the next due future. Therefore, the price history in the chart solely represents the current future underlying.

Disclaimer

You will get more details of advantages, risks and other significant circumstances related to Certificates at the branches of Česká spořitelna. Information about previous performance does not guarantee future performance. The information sources used are generally regarded as reliable, although Česká spořitelna cannot guarantee the correctness and completeness of the information contained therein. The aim of this material is to give information on the services and products contained therein; it is not a binding proposal establishing any rights and obligations for participants. All information contained in this material is of informative nature only. Before using the material for investment, a specialized consultant should be contacted.

