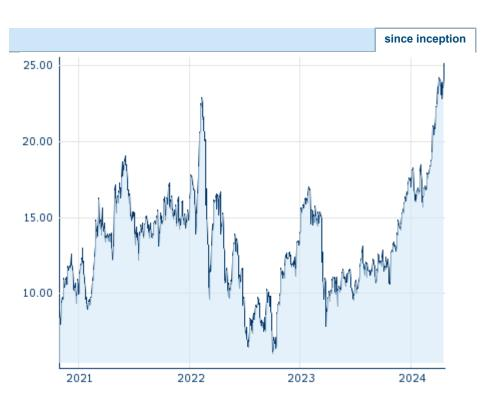
Erste Group Turbo long DEUTSCHE BANK Open end ISIN: AT0000A2KPQ9 WKN: EB02DM

Overview

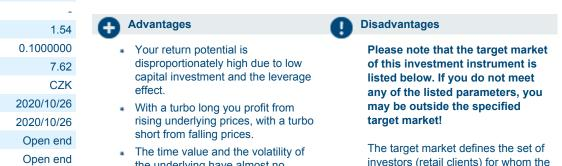
2024/04/23 16:5	9:55	
Bid		Ask
25.12		25.23
Difference	0	2.23% (0.55)

IssuerErste Group Bank AGProduct typeTurbo long/shortLong/ ShortlongStock exchangePRSUnderlyingDEUTSCHE BANKUnderlying ISINDE0005140008Underlying stock exchangeGERUnderlying stock exchangeStock exchangeUnderlying currencyEURPrice underlying15.396 EURDate2024/04/23 17:35:46Strike distance in %64.83%Barrier distance9.48 EURBarrier distance in %61.58%Knocked outnoPay back value-Leverage1.54Multiplier0.100000Start price product7.62CurrencyCZKIssue date2020/10/26First trading dayOpen endMaturityOpen end	General attributes		
Long/ ShortIongStock exchangePRSUnderlyingDEUTSCHE BANKUnderlying ISINDE0005140008Underlying stock exchangeGERUnderlying currencyEURPrice underlying15.396 EURDate2024/04/23 17:35:46Strike5.4153 EURStrike distance in %64.83%Barrier5.9153 EURBarrier distance9.48 EURBarrier distance in %61.58%Knocked outnoPay back value-Leverage1.54Multiplier0.100000Start price product7.62CurrencyCZKIssue date2020/10/26First trading dayOpen end	Issuer		
Stock exchangePRSUnderlyingDEUTSCHE BANKUnderlying ISINDE0005140008Underlying stock exchangeGERUnderlying stock exchangeGERUnderlying currencyEURPrice underlying15.396 EURDate2024/04/23 17:35:46Strike5.4153 EURStrike distance in %64.83%Barrier5.9153 EURBarrier distance9.48 EURBarrier distance in %61.58%Knocked outnoPay back value-Leverage1.54Multiplier0.100000Start price product7.62CurrencyCZKIssue date2020/10/26First trading day2020/10/26Last trading dayOpen end	Product type	Turbo long/short	
UnderlyingDEUTSCHE BANKUnderlying ISINDE0005140008Underlying stock exchangeGERUnderlying currencyEURPrice underlying15.396 EURDate2024/04/23 17:35:46Strike5.4153 EURStrike distance in %64.83%Barrier distance9.48 EURBarrier distance in %61.58%Knocked outnoPay back value-Leverage1.54Multiplier0.1000000Start price product7.62CurrencyCZKIssue date2020/10/26First trading day2020/10/26Last trading dayOpen end	Long/ Short	-	
BANKUnderlying ISINDE0005140008Underlying stock exchangeGERUnderlying currencyEURPrice underlying15.396 EURDate2024/04/23 17:35:46Strike5.4153 EURStrike distance in %64.83%Barrier distance9.48 EURBarrier distance in %61.58%Knocked outnoPay back value-Leverage1.54Multiplier0.100000Start price product7.62CurrencyCZKIssue date2020/10/26First trading day2020/10/26Last trading dayOpen end	Stock exchange	PRS	
Underlying stock exchangeGERUnderlying currencyEURPrice underlying15.396 EURDate2024/04/2317:35:4617:35:46Strike5.4153 EURStrike distance in %64.83%Barrier5.9153 EURBarrier distance9.48 EURBarrier distance in %61.58%Knocked outnoPay back value-Leverage1.54Multiplier0.100000Start price product7.62CurrencyCZKIssue date2020/10/26First trading day2020/10/26Last trading dayOpen end	Underlying		
exchangeUnderlying currencyEURPrice underlying15.396 EURDate2024/04/2317:35:462024/04/23Strike5.4153 EURStrike distance in %64.83%Barrier5.9153 EURBarrier distance9.48 EURBarrier distance in %61.58%Knocked outnoPay back value-Leverage1.54Multiplier0.100000Start price product7.62CurrencyCZKIssue date2020/10/26First trading day2020/10/26Last trading dayOpen end	Underlying ISIN	DE0005140008	
Price underlying15.396 EURDate2024/04/23 17:35:46Strike5.4153 EURStrike distance in %64.83%Barrier5.9153 EURBarrier distance9.48 EURBarrier distance in %61.58%Knocked outnoPay back value-Leverage1.54Multiplier0.100000Start price product7.62CurrencyCZKIssue date2020/10/26First trading day2020/10/26Last trading dayOpen end		GER	
Date2024/04/23 17:35:46Strike5.4153 EURStrike distance in %64.83%Barrier5.9153 EURBarrier distance9.48 EURBarrier distance in %61.58%Knocked outnoPay back value-Leverage1.54Multiplier0.100000Start price product7.62CurrencyCZKIssue date2020/10/26First trading day2020/10/26Last trading dayOpen end	Underlying currency	EUR	
17:35:46Strike5.4153 EURStrike distance in %64.83%Barrier5.9153 EURBarrier distance9.48 EURBarrier distance in %61.58%Knocked outnoPay back value-Leverage1.54Multiplier0.1000000Start price product7.62CurrencyCZKIssue date2020/10/26First trading day2020/10/26Last trading dayOpen end	Price underlying	15.396 EUR	
Strike distance in %64.83%Barrier5.9153 EURBarrier distance9.48 EURBarrier distance in %61.58%Knocked outnoPay back value-Leverage1.54Multiplier0.100000Start price product7.62CurrencyCZKIssue date2020/10/26First trading day2020/10/26Last trading dayOpen end	Date		
Barrier5.9153 EURBarrier distance9.48 EURBarrier distance in %61.58%Knocked outnoPay back value-Leverage1.54Multiplier0.100000Start price product7.62CurrencyCZKIssue date2020/10/26First trading day2020/10/26Last trading dayOpen end	Strike	5.4153 EUR	
Barrier distance9.48 EURBarrier distance in %61.58%Knocked outnoPay back value-Leverage1.54Multiplier0.1000000Start price product7.62CurrencyCZKIssue date2020/10/26First trading day2020/10/26Last trading dayOpen end	Strike distance in %	64.83%	
Barrier distance in %61.58%Knocked outnoPay back value-Leverage1.54Multiplier0.1000000Start price product7.62CurrencyCZKIssue date2020/10/26First trading day2020/10/26Last trading dayOpen end	Barrier	5.9153 EUR	
Knocked outnoPay back value-Leverage1.54Multiplier0.100000Start price product7.62CurrencyCZKIssue date2020/10/26First trading day2020/10/26Last trading dayOpen end	Barrier distance	9.48 EUR	
Pay back value-Leverage1.54Multiplier0.1000000Start price product7.62CurrencyCZKIssue date2020/10/26First trading day2020/10/26Last trading dayOpen end	Barrier distance in %	61.58%	
Leverage1.54Multiplier0.100000Start price product7.62CurrencyCZKIssue date2020/10/26First trading day2020/10/26Last trading dayOpen end	Knocked out	no	
Multiplier0.1000000Start price product7.62CurrencyCZKIssue date2020/10/26First trading day2020/10/26Last trading dayOpen end	Pay back value	-	
Start price product7.62CurrencyCZKIssue date2020/10/26First trading day2020/10/26Last trading dayOpen end	Leverage	1.54	
CurrencyCZKIssue date2020/10/26First trading day2020/10/26Last trading dayOpen end	Multiplier	0.1000000	
Issue date2020/10/26First trading day2020/10/26Last trading dayOpen end	Start price product	7.62	
First trading day2020/10/26Last trading dayOpen end	Currency	CZK	
Last trading day Open end	Issue date	2020/10/26	
	First trading day	2020/10/26	
Maturity Open end	Last trading day	Open end	
	Maturity	Open end	
Quanto no	Quanto	no	



Information about previous performance does not guarantee future performance. Performances under 12 month have only little informative value because of the short maturity.

Source: Česká spořitelna, a. s.



- the underlying have almost no influence on the price of the turbo.
- Turbos have transparent prices.

investors (retail clients) for whom the investment product is intended.

This investment product is intended for investors who:

Please read the disclaimer at the end of the document.



The calculation of the key figures is based on the most recently delivered price of the underlying (see date/time stamp in tab underlying).

Price information

Today open	24.89
Today high	25.18
Today low	24.85
Close (previous day)	24.63
Spread in %	0.44 %
Spread absolute	0.11
Spread harmonised	1.10
High price (52 weeks)	25.18
Low price (52 weeks)	9.04

Performance

Performance YTD in %	+44.15%
Performance 1 month in %	+12.67%
Performance 6 months in %	+134.51%
Performance 1 year in %	+128.86%
Performance 3 years in %	+105.68%
Performance 5 years in %	-
Performance since inception in %	+230.38%

- have sufficient knowledge and/or experience regarding structured products and type of underlying asset.
- seek investment profit
- are able to accept a level of risk that is in accordance with the risk indicator of the product specified in General attributes.
- In the event of an unfavorable development of the investment, they are able to bear the possible loss, which is ilustrated by performance scenarios, see Key Information Document (KID).
- Are interested in holding the product until the maturity specified in General attributes.

This investment product is not intended for investors (negative product target market), who:

- do not have sufficient knowledge regarding structured investment instruments and the type of underlying asset
- are unable to bear the loss of invested funds indicated in the Key Information Document (KID) in the event of an unfavorable development of the investment

The client's compatibility with the product's target market will be evaluated during the purchase process.

- The leverage effect can lead to disproportionate losses. There is no capital guarantee, and a total loss of the invested capital is possible.
- If this product is not secured against a currency risk, the performance of the product is affected by the positive or negative trend of the exchange rate between the product's currency (CZK) and the currency in which the underlying asset is traded. If CZK strengthens, the price falls and if CZK weakens the price rises.
- Investors bear the credit risk of the issuer.
- Investors are exposed to the risk that Erste Group Bank AG may not be able to meet its obligations in the event of insolvency.
- There is a possibility of a total loss of the capital invested
- This security is not covered by any deposit insurance scheme.

Please read the disclaimer at the end of the document.



Turbo long/short | Description

Turbo long/short allow you to benefit from market fluctuations in both ways. Turbo Long benefit from rising prices, Turbo Short from falling ones. Every incremental movement in the price of the underlying may lead to disproportionately high returns due to the leverage effect. However, while the unlimited upward potential is the upside of this particular Turbo , the risk of losing the entire capital invested if the set barrier has been broken is its downside.

In the case of Turbo Long the barrier is set below the current price of the underlying. Turbo Short will have the barrier set above the current price of the underlying. There are Turbo long/short with and without expiry date.

There is no entitlement to dividends from the underlying instrument.

Secondary market

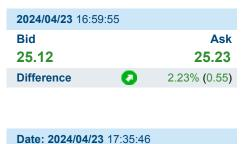
During the term it is possible to sell the product during the trading hours at the exchanges, where the product is listed.

The settlement at maturity of the certificate will realize within 7 working days. The settlement at knock-out of the certificate will realize within 7 working days.

Please read the disclaimer at the end of the document.

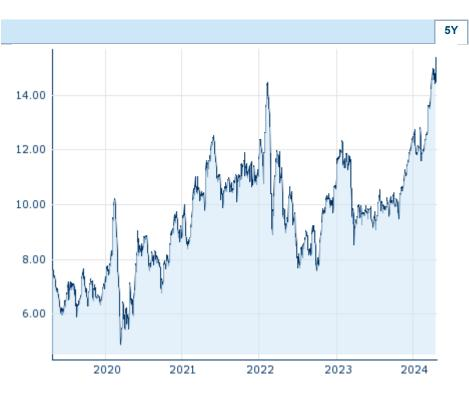


Underlying



Underlying Quote	
15.396 EUR	
Difference	> +1.56% (0.24)

General attributes underlying		
Name	DEUTSCHE BANK	
ISIN	-	
Stock exchange (underlying)	GER	
Currency (underlying)	EUR	
Start value underlying	7.7860	
Price	15.396	
Time	24/04/23 - 17:35:46	
Change in %	1.56%	
Today high	15.396	
Today low	15.17	
High price (52 weeks)	15.396	
Low price (52 weeks)	8.903	



Information about previous performance does not guarantee future performance. Performances under 12 month have only little informative value because of the short maturity. **Source:** FactSet

Notice on chart of future underlyings

The chart displays the performance of the future currently serving as underlying. The underlying changes monthly or quarterly, as shortly before the future expires there is a roll-over in the next due future. Therefore, the price history in the chart solely represents the current future underlying.

Disclaimer

You will get more details of advantages, risks and other significant circumstances related to Certificates at the branches of Česká spořitelna. Information about previous performance does not guarantee future performance. The information sources used are generally regarded as reliable, although Česká spořitelna cannot guarantee the correctness and completeness of the information contained therein. The aim of this material is to give information on the services and products contained therein; it is not a binding proposal establishing any rights and obligations for participants. All information contained in this material is of informative nature only. Before using the material for investment, a specialized consultant should be contacted.

