Erste Group Turbo long SILVER Future Open end

ISIN: AT0000A2GLE2 WKN: EB004W

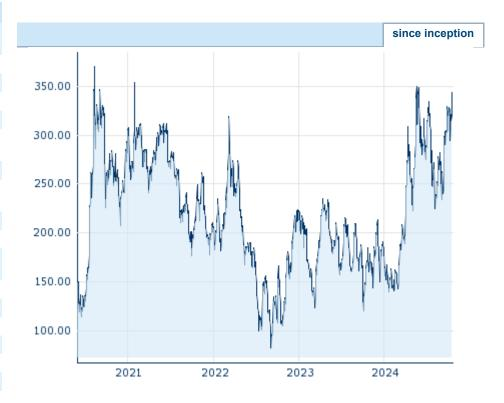
Overview

2024/10/18 16:29:49	
Bid	Ask
343.37	344.37
Difference	5.59% (18.19)

General attributes	
Issuer	Erste Group Bank
Dun dun thum	AG
Product type	Turbo long/short
Long/ Short	long
Stock exchange	PRS
Underlying	SILVER Future
Current underlying	SILVER Future DEC24
Underlying ISIN	-
Underlying stock exchange	CMX
Underlying currency	USD
Price underlying	33.925 USD
Date	2024/10/18 22:59:59
Strike	17.9373 USD
Strike distance in %	47.13%
Barrier	18.9373 USD
Barrier distance	14.99 USD
Barrier distance in %	44.18%
Knocked out	no
Pay back value	-
Leverage	2.28
Multiplier	1.0000000
Start price product	124.90
Currency	CZK
Issue date	2020/06/01
Last rollover	2024/08/27
Expected next rollover	2024/11/26
First trading day	2020/06/01
Last trading day	Open end
Maturity	Open end

Legal note

This product is no longer publicly offered. The product-specific content published here is for information purposes only for those who are already invested and does not constitute marketing communication. Erste Group Bank AG no longer consents to the use of the prospectus for a public offering of this product by third parties. Purchases and sales are made exclusively on the secondary market. Erste Group Bank AG acts solely in the function as market maker and continues to provide bid and ask prices (but is legally not obliged).



Information about previous performance does not guarantee future performance. Performances under 12 month have only little informative value because of the short maturity.

Source: Česká spořitelna, a. s.

Turbo long/short | Description

Turbo long/short allow you to benefit from market fluctuations in both ways. Turbo Long benefit from rising prices, Turbo Short from falling ones. Every incremental movement in the price of the underlying may lead to disproportionately high returns due to the leverage effect. However, while the unlimited upward potential is the upside of this particular Turbo , the risk of losing the entire capital invested if the set barrier has been broken is its downside.

Please read the disclaimer at the end of the document.

no



Quanto

The calculation of the key figures is based on the most recently delivered price of the underlying (see date/time stamp in tab underlying).

332.75
346.64
330.55
325.68
0.29 %
1.00
1.00
355.49
131.50

Performance	
Performance YTD in %	+95.65%
Performance 1 month in %	+18.30%
Performance 6 months in %	+23.04%
Performance 1 year in %	+100.21%
Performance 3 years in %	+62.09%
Performance 5 years in %	-
Performance since inception in %	+175.32%

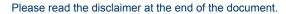
In the case of Turbo Long the barrier is set below the current price of the underlying. Turbo Short will have the barrier set above the current price of the underlying. There are Turbo long/short with and without expiry date.

There is no entitlement to dividends from the underlying instrument.

Secondary market

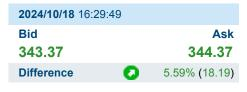
During the term it is possible to sell the product during the trading hours at the exchanges, where the product is listed.

The settlement at maturity of the certificate will realize within 7 working days. The settlement at knock-out of the certificate will realize within 7 working days.



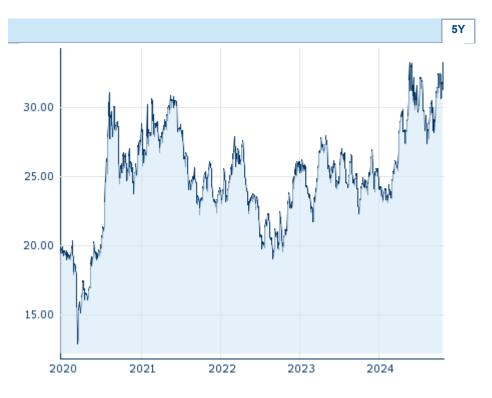


Underlying



Date: 2024/10/18 22:59:59		
Underlying Quo	te	
33.925 USD		
Difference	0	+6.77% (2.15)

General attributes underlying		
Name	SILVER Future	
ISIN	-	
Stock exchange (underlying)	CMX	
Currency (underlying)	USD	
Start value underlying	17.4680	
Current underlying	SILVER Future DEC24	
Last rollover	2024/08/27	
Expected next rollover	2024/11/26	
Price	33.925	
Time	24/10/18 - 22:59:59	
Change in %	6.77%	
Today high	33.97	
Today low	31.855	
High price (52 weeks)	33.97	
Low price (52 weeks)	22.90	



Information about previous performance does not guarantee future performance. Performances under 12 month have only little informative value because of the short maturity.

Source: FactSet

Notice on chart of future underlyings

The chart displays the performance of the future currently serving as underlying. The underlying changes monthly or quarterly, as shortly before the future expires there is a roll-over in the next due future. Therefore, the price history in the chart solely represents the current future underlying.

Disclaimer

You will get more details of advantages, risks and other significant circumstances related to Certificates at the branches of Česká spořitelna. Information about previous performance does not guarantee future performance. The information sources used are generally regarded as reliable, although Česká spořitelna cannot guarantee the correctness and completeness of the information contained therein. The aim of this material is to give information on the services and products contained therein; it is not a binding proposal establishing any rights and obligations for participants. All information contained in this material is of informative nature only. Before using the material for investment, a specialized consultant should be contacted.

