## Erste Group Participation certificate SILVER Open end

ISIN: AT0000A20DM2 WKN: EB0WFX

### Overview

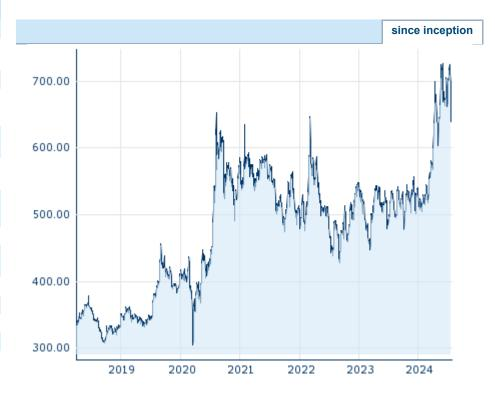
<b>2024/07/26</b> 16:29:48	
Bid	Ask
639.38	640.39
Difference 🕥	-0.40% (-2.56)

General attributes	
Issuer	Erste Group Bank AG
Product type	Index/Participation Certificates
Stock exchange	PRS
Underlying	SILVER
Underlying ISIN	XC0009653103
Underlying stock exchange	-
Underlying currency	USD
Multiplier	1.0000000
Issue date	2018/04/03
Issue price	340.69
Start value underlying	16.5240
Maturity	Open end
First trading day	2018/04/03
Last trading day	Open end
Quanto	no
Currency	CZK

Price information	
Today open	639.61
Today high	644.85
Today low	637.46
Close (previous day)	642.44
Spread in %	0.16 %
Spread absolute	1.01
Spread harmonised	1.01
High price (52 weeks)	731.29
Low price (52 weeks)	476.59

#### Legal note

This product is no longer publicly offered. The product-specific content published here is for information purposes only for those who are already invested and does not constitute marketing communication. Erste Group Bank AG no longer consents to the use of the prospectus for a public offering of this product by third parties. Purchases and sales are made exclusively on the secondary market. Erste Group Bank AG acts solely in the function as market maker and continues to provide bid and ask prices (but is legally not obliged).



Information about previous performance does not guarantee future performance. Performances under 12 month have only little informative value because of the short maturity.

Source: Česká spořitelna, a. s.

#### Index/Participation Certificates | Description

#### Participation certificate for silver

Price of a participation certificate for silver = spot price for silver x RATIO x USDCZK. RATIO is constant throughout the lifecycle of a certificate. The certificate has unlimited maturity.

The performance of this participation certificate for silver therefore depends on the

Please read the disclaimer at the end of the document.



Performance	
Performance YTD in %	+21.52%
Performance 1 month in %	-3.32%
Performance 6 months in %	+23.66%
Performance 1 year in %	+20.83%
Performance 3 years in %	+16.53%
Performance 5 years in %	+69.01%
Performance since inception in %	+87.88%

performance of the price silver and USDCZK exchange rate.

If the USDCZK exchange rate were fixed, the certificate reflects the price movements of the underlying asset (silver) at a ratio of 1:1.

The increase of the USDCZK exchange rate (so-called weakening of the crown against the USD) supports the rise of the certificate price. In contrast, the fall of the USD exchange rate (so-called strengthening of the crown against the USD) supports the fall of the certificate price.

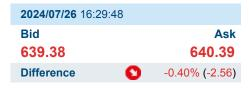
#### **Secondary market**

During the term it is possible to sell the product during the trading hours at the exchanges, where the product is listed.

The settlement at maturity of the certificate will realize within 7 working days.

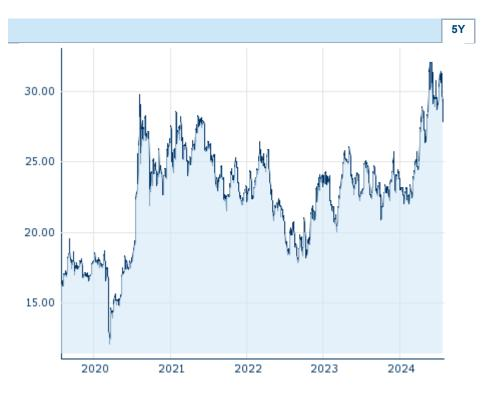
spořitelna

# Underlying



Date: 2024/07/26 23:00:00		
Underlying Quote		
<b>27.915</b> USD		
Difference	0	+0.32% (0.09)

General attributes underlying		
Name	SILVER	
ISIN	XC0009653103	
Stock exchange (underlying)	-	
Currency (underlying)	USD	
Start value underlying	16.5240	
Price	27.915	
Time	24/07/26 - 23:00:00	
Change in %	0.32%	
Today high	28.071	
Today low	27.57	
High price (52 weeks)	32.512	
Low price (52 weeks)	20.66	



Information about previous performance does not guarantee future performance. Performances under 12 month have only little informative value because of the short maturity.

Source: FactSet

Notice on charts of future underlyings ((WTI, Brent Crude, Natural Gas, gold, silver, E-mini S&P 500, DAX future contract)

(does not apply to charts where the underlying asset is the spot price of gold, silver, shares, index, currency pair)

The chart displays the performance of the future currently serving as underlying. The underlying changes monthly or quarterly, as shortly before the future expires there is a roll-over in the next due future. Therefore, the price history in the chart solely represents the current future underlying.

#### **Disclaimer**

You will get more details of advantages, risks and other significant circumstances related to Certificates at the branches of Česká spořitelna. Information about previous performance does not guarantee future performance. The information sources used are generally regarded as reliable, although Česká spořitelna cannot guarantee the correctness and completeness of the information contained therein. The aim of this material is to give information on the services and products contained therein; it is not a binding proposal establishing any rights and obligations for participants. All information contained in this material is of informative nature only. Before using the material for investment, a specialized consultant should be contacted.

