## Erste Group Turbo long ERSTE GROUP Open end

ISIN: AT0000A19L56 WKN: EB0M5D

### Overview

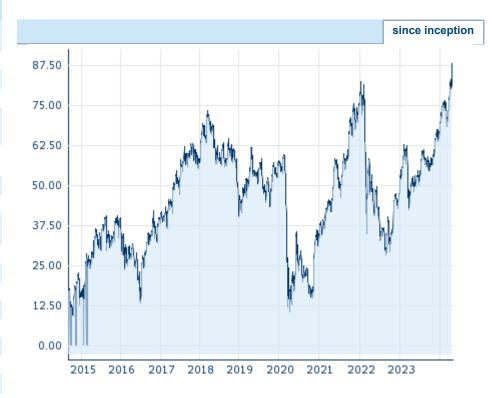
<b>2024/05/03</b> 10:39	9:16	
Bid		Ask
88.74		88.89
Difference	<b>②</b> (	0.75% (0.66)

General attributes	
Issuer	Erste Group Bank
	AG
Product type	Turbo long/short
Long/ Short	long
Stock exchange	PRS
Underlying	ERSTE GROUP
Underlying ISIN	AT0000652011
Underlying stock exchange	VIE
Underlying currency	EUR
Price underlying	45.35 EUR
Date	2024/05/03 10:22:35
Strike	9.8633 EUR
Strike distance in %	78.23%
Barrier	10.8633 EUR
Barrier distance	34.45 EUR
Barrier distance in %	76.02%
Knocked out	no
Pay back value	-
Leverage	1.27
Multiplier	0.1000000
Start price product	16.44
Currency	CZK
Issue date	2014/09/10
First trading day	2014/09/10
Last trading day	Open end
Maturity	Open end
Quanto	no

The calculation of the key figures is

#### Legal note

This product is no longer publicly offered. The product-specific content published here is for information purposes only for those who are already invested and does not constitute marketing communication. Erste Group Bank AG no longer consents to the use of the prospectus for a public offering of this product by third parties. Purchases and sales are made exclusively on the secondary market. Erste Group Bank AG acts solely in the function as market maker and continues to provide bid and ask prices (but is legally not obliged).



Information about previous performance does not guarantee future performance. Performances under 12 month have only little informative value because of the short maturity.

Source: Česká spořitelna, a. s.

#### **Turbo long/short | Description**

Turbo long/short allow you to benefit from market fluctuations in both ways. Turbo Long benefit from rising prices, Turbo Short from falling ones. Every incremental movement in the price of the underlying may lead to disproportionately high returns due to the leverage effect. However, while the unlimited upward potential is the upside of this particular Turbo , the risk of losing the entire capital invested if the set barrier has been broken is its downside.

Please read the disclaimer at the end of the document.



based on the most recently delivered price of the underlying (see date/time stamp in tab underlying).

88.31
88.94
88.31
88.16
0.17 %
0.15
1.50
88.53
25.45

Performance	
Performance YTD in %	+31.71%
Performance 1 month in %	+8.77%
Performance 6 months in %	+46.85%
Performance 1 year in %	+69.51%
Performance 3 years in %	+94.95%
Performance 5 years in %	+48.46%
Performance since inception in %	+440.24%

In the case of Turbo Long the barrier is set below the current price of the underlying. Turbo Short will have the barrier set above the current price of the underlying. There are Turbo long/short with and without expiry date.

There is no entitlement to dividends from the underlying instrument.

#### **Secondary market**

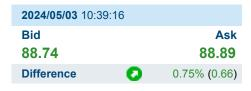
During the term it is possible to sell the product during the trading hours at the exchanges, where the product is listed.

The settlement at maturity of the certificate will realize within 7 working days. The settlement at knock-out of the certificate will realize within 7 working days.



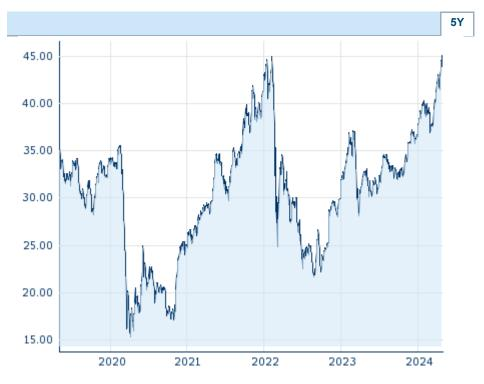


# Underlying



Date: 2024/05/03 10:22:35			
Underlying Quo	te		
<b>45.35</b> EUR			
Difference	0	+0.62% (0.28)	

General attributes underlying		
Name	ERSTE GROUP	
ISIN	-	
Stock exchange (underlying)	VIE	
Currency (underlying)	EUR	
Start value underlying	19.4200	
Price	45.35	
Time	24/05/03 - 10:22:35	
Change in %	0.62%	
Today high	45.36	
Today low	45.16	
High price (52 weeks)	45.25	
Low price (52 weeks)	29.30	



Information about previous performance does not guarantee future performance. Performances under 12 month have only little informative value because of the short maturity.

Source: FactSet

#### Notice on chart of future underlyings

The chart displays the performance of the future currently serving as underlying. The underlying changes monthly or quarterly, as shortly before the future expires there is a roll-over in the next due future. Therefore, the price history in the chart solely represents the current future underlying.

#### **Disclaimer**

You will get more details of advantages, risks and other significant circumstances related to Certificates at the branches of Česká spořitelna. Information about previous performance does not guarantee future performance. The information sources used are generally regarded as reliable, although Česká spořitelna cannot guarantee the correctness and completeness of the information contained therein. The aim of this material is to give information on the services and products contained therein; it is not a binding proposal establishing any rights and obligations for participants. All information contained in this material is of informative nature only. Before using the material for investment, a specialized consultant should be contacted.

