SANOFI S.A.

ISIN: FR0000120578 WKN: 12057

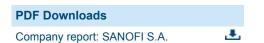
Overview

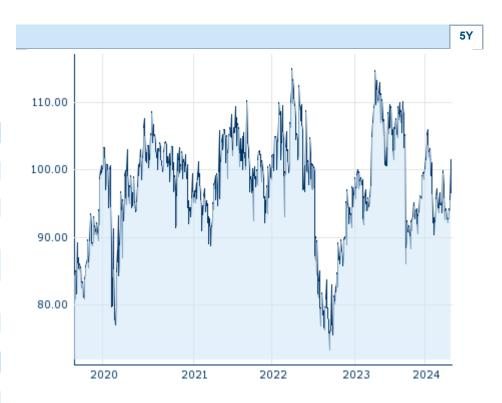
2024/05/08 16:01:30					
Price 101.50 USD					
Difference	0	0.00% (0.00)			

General attributes				
ISIN	FR0000120578			
Symbol	SAN			
Exchange	FINRA other OTC Issues			
Currency	USD			
Sector	Chemical / Pharmaceutical / Health			
Security type	Stock			
Market cap (m)	115,109 EUR			
Benchmark	CAC 40 INDEX			

Market data	
Bid (Bid size)	-
Ask (Ask size)	-
Open	101.50 USD
High	101.50 USD
Low	101.50 USD
Close (prev. day)	101.50 USD
VWAP	101.50 USD
Volume (pcs)	277
Trading volume	27,964.70
Number of trades	2
Last size	225
Futures and Options	

i didico dila Optiono	
Related Futures	53
Related Options	-





Information about previous performance does not guarantee future performance. $\textbf{Source:} \ \mathsf{FactSet}$

Recent research

on instrument	on sector	on market	
Date		Headline	Download
2024/04/26	80. J.26 821 130	Global Equity Ratings	
2024/04/03	86. LØ 87. 198	Global Equity Ratings	
2024/03/13	80. J.26 821 130	Global Equity Ratings	
2024/02/22	86. LØ 87. 198	Global Equity Ratings	
2024/02/14	80. J.26 821 130	Global Equity Ratings	



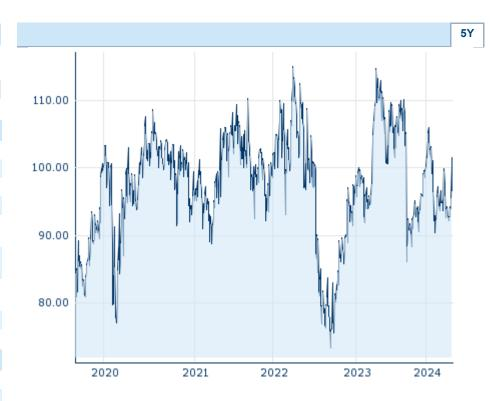
Details

2024/05/08 16:01:30					
Price 101.50 USD					
Difference	0	0.00% (0.00)			

General attributes				
ISIN	FR0000120578			
Symbol	SAN			
Exchange	FINRA other OTC Issues			
Currency	USD			
Sector	Chemical / Pharmaceutical / Health			
Security type	Stock			
Market cap (m)	115,109 EUR			
Benchmark	CAC 40 INDEX			

Market data	
Bid (Bid size)	-
Ask (Ask size)	-
Open	101.50 USD
High	101.50 USD
Low	101.50 USD
Close (prev. day)	101.50 USD
VWAP	101.50 USD
Volume (pcs)	277
Trading volume	27,964.70
Number of trades	2
Last size	225

Performance and Risk					
	6m	1Y	3Y		
Perf (%)	-	-8.10%	-1.96%		
Perf (abs.)	-	-8.95	-2.03		
Beta	0.19	0.66	0.41		
Volatility	22.23	19.18	27.07		



Information about previous performance does not guarantee future performance. $\textbf{Source:} \ \textbf{FactSet}$

Price data	
Ø price 5 days Ø volume 5 days (pcs.)	99.38 USD (886)
Ø price 30 days Ø volume 30 days (pcs.)	95.22 USD (23,107)
Ø price 100 days Ø volume 100 days (pcs.)	96.97 USD (29,919)
Ø price 250 days Ø volume 250 days (pcs.)	98.94 USD (18,018)
YTD High date	106.00 USD (2024/01/12)
YTD Low date	90.45 USD (2024/02/14)
52 Weeks High date	110.16 USD (2023/10/11)
52 Weeks Low date	86.12 USD (2023/10/27)

All listings for SANOFI S.A.					
Exchange	Date	Time	Price	Trading volume (mio.)	Number of trades
Xetra	2024/ 05/08	16:12	93.59 EUR	0.06	17
Vienna Stock Exchange	2024/ 05/08	09:05	92.66 EUR	0.00	2
Tradegate	2024/ 05/08	15:53	93.46 EUR	0.33	45
Stuttgart	2024/ 05/08	16:00	93.57 EUR	0.10	49



Munich	2024/ 05/08	11:27	93.10 EUR	0.02	4
London Stock Exchange European Trade Reporting	2024/ 05/08	11:18	92.8821 EUR	0.36	1
Hanover	2024/ 05/08	08:01	92.20 EUR	0.00	1
Hamburg	2024/ 05/08	08:04	92.29 EUR	0.00	1
Frankfurt	2024/ 05/08	11:58	93.20 EUR	0.01	3
FINRA other OTC Issues	2024/ 05/08	16:01	101.50 USD	0.03	2
Euronext Paris	2024/ 05/08	16:13	93.56 EUR	40.41	6,871
Euronext Milan MTF Trading After Hours	2024/ 05/02	20:28	94.49 EUR	0.00	2
Euronext Milan MTF Global Equity Market	2024/ 05/08	15:59	93.52 EUR	0.12	16
Duesseldorf	2024/ 05/08	12:30	93.21 EUR	0.00	3
Berlin	2024/ 05/08	08:08	92.19 EUR	0.00	1



Company profile

Company Logo



Contact Details

SANOFI

. .

46, avenue de la Grande Armée - 75017 Paris

Telefon: +33-1-53-77-40-00 Fax: +33-1-53-77-44-03 E-mail: -

PDF Downloads

Company report: SANOFI S.A.



Sanofi engages in the research, production, and distribution of pharmaceutical products. It operates through the following business segments: Pharmaceuticals, Consumer Healthcare, and Vaccines. The Pharmaceuticals segment comprises the commercial operations of the following global franchises: specialty care, diabetes and cardiovascular, established prescription products and generics, and research, development, and production activities. The Consumer Healthcare segment includes the commercial operations for its Consumer Healthcare products. The Vaccines segment consists commercial operations of Sanofi Pasteur. The company was founded in 1973 and is headquartered in Paris, France.

Members of Management Board	
Paul Hudson	Chairman of Managing Board
Brendan O'Callaghan	Member of Executive Committee
Brian Foard	Member of Executive Committee
Emmanuel Frenehard	Member of Executive Committee
Houman Ashrafian	Member of Executive Committee
Jean-Baptiste Chasseloup de Chatillon	Member of Executive Committee
Julie Van Ongevalle	Member of Executive Committee
Madeleine Roach	Member of Executive Committee
Natalie Bickford	Member of Executive Committee
Olivier Charmeil	Member of Executive Committee
Roy Papatheodorou	Member of Executive Committee
Thomas Triomphe	Member of Executive

Committee

Board of directors	
Frédéric Oudéa	Chairman of Supervisory Board
Antoine Yver	Member of Supervisory Board
Emile Voest	Member of Supervisory Board
John Sundy	Member of Supervisory Board
Wolfgang Laux	Member of Supervisory Board
Anne-Francoise Nesmes	Member of Supervisory Board
Barbara Lavernos	Member of Supervisory Board
Carole Ferrand	Member of Supervisory Board
Christophe Babule	Member of Supervisory Board
Clotilde Delbos	Member of Supervisory Board
Fabienne Lecorvaisier	Member of Supervisory Board
Gilles Schnepp	Member of Supervisory Board
Lise Kingo	Member of Supervisory Board
Patrick Kron	Member of Supervisory Board
Rachel Duan	Member of Supervisory Board
Yann Tran	Member of Supervisory Board

