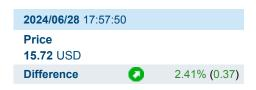
MITSUBISHI ESTATE CORP LTD.

ISIN: **JP3899600005** WKN: **8802**

Overview



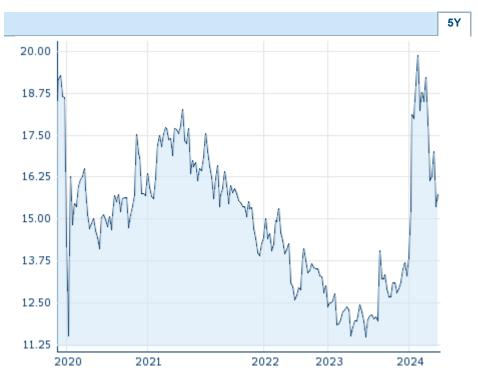
General attributes			
ISIN	JP3899600005		
Symbol	8802		
Exchange	FINRA other OTC Issues		
Currency	USD		
Sector	Other		
Security type	Stock		
Market cap (m)	18,711 EUR		
Benchmark	NIKKEI 225		

Market data	
Bid (Bid size)	-
Ask (Ask size)	-
Open	15.70 USD
High	15.72 USD
Low	15.70 USD
Close (prev. day)	15.35 USD
VWAP	15.71115 USD
Volume (pcs)	2,302
Trading volume	35,988.37
Number of trades	20
Last size	630

Futures and Options	
Related Futures	-
Related Options	-

PDF Downloads

Company report: MITSUBISHI ESTATE
CORP LTD.



Information about previous performance does not guarantee future performance. **Source:** FactSet

Recent research

on sector on mark	ket		
Date		Headline	Download
2024/07/12	8. J.Z 21 1%	Global Equity Ratings	
2024/06/21	S. 125 271 176	Global Equity Ratings	
2024/06/14	8. J.Z 21 1%	Global Equity Ratings	
2024/05/29	S. 125 271 176	Global Equity Ratings	
2024/04/26	8. J.2 27 J.8	Global Equity Ratings	



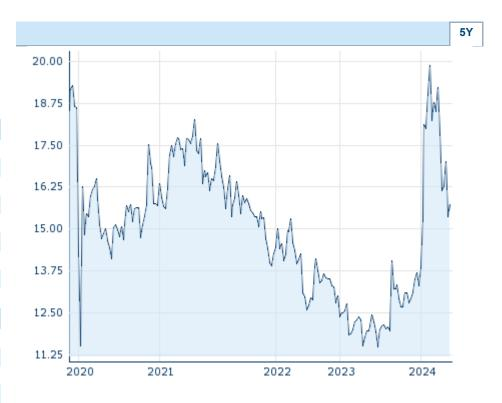
Details

2024/06/28 17:57	7:50	
Price 15.72 USD		
Difference	0	2.41% (0.37)

General attributes			
ISIN	JP3899600005		
Symbol	8802		
Exchange	FINRA other OTC Issues		
Currency	USD		
Sector	Other		
Security type	Stock		
Market cap (m)	18,711 EUR		
Benchmark	NIKKEI 225		

Market data	
Bid (Bid size)	-
Ask (Ask size)	-
Open	15.70 USD
High	15.72 USD
Low	15.70 USD
Close (prev. day)	15.35 USD
VWAP	15.71115 USD
Volume (pcs)	2,302
Trading volume	35,988.37
Number of trades	20
Last size	630

Performance and Risk					
	6m	1Y	3Y		
Perf (%)	-	+31.77%	-		
Perf (abs.)	-	+3.79	-		
Beta	0.91	0.93	0.70		
Volatility	46.97	31.98	22.93		



Information about previous performance does not guarantee future performance. $\textbf{Source:} \ \textbf{FactSet}$

15.72 USD (480)
16.10 USD (167)
17.31 USD (683)
14.69 USD (1,420)
19.88 USD (2024/04/12)
13.81 USD (2024/02/21)
19.88 USD (2024/04/12)
11.48 USD (2023/08/04)

All listings for MITSUBISHI ESTATE CORP LTD.					
Exchange 🕏	Date	Time	Price	Trading volume (mio.)	Number of trades
Tradegate	2024/07/ 12	22:26	15.40 EUR	0.02	3
Tokyo Stock Exchange	2024/07/ 12	08:00	2,653.50 JPY	174.16	10,441
Stuttgart	2024/07/ 12	08:06	15.10 EUR	0.00	3
Munich	2024/07/ 12	08:00	15.10 EUR	0.00	2
Hanover	2024/07/	08:01	15.10 EUR	0.00	3



	12				
Frankfurt	2024/07/ 12	15:29	15.10 EUR	0.00	5
FINRA other OTC Issues	2024/06/ 28	17:57	15.72 USD	0.04	20
Duesseldorf	2024/07/ 12	19:31	15.20 EUR	0.00	5
Berlin	2024/07/ 12	21:05	15.50 EUR	0.00	9



Company profile

Company Logo

MITSUBISHI ESTATE

Contact Details

MITSUBISHI ESTATE CO. LTD.

- -

Otemachi Park Building, 1-1-1 Otemachi - 100-8133 Tokyo

Telefon: +81-3-3287-5100

Fax: + E-mail: -

PDF Downloads

Company report: MITSUBISHI ESTATE
CORP LTD.

Company Profile

Mitsubishi Estate Co., Ltd. engages in the real estate business. It operates through the following segments: Commercial Property, Residential, International, Investment Management, Architectural Design and Engineering; and Real Estate Services, and Other. The Commercial Property segment includes office building, retail facility, outlet mall, logistics facility, hotel, and airport operations. The Residential segment deals with the sale, lease, and management of condominiums, rental apartments, and custom-built housing. The International segment develops office buildings, residential properties, commercial facilities, and other real estate businesses abroad. The Investment Management segment deals with real estate asset management, real estate investment trusts, and private placement funds. The Architectural Design and Engineering; and Real Estate Services segment offers construction, civil engineering, and urban and regional development planning and consulting; as well as real estate problem-solving solutions, including real estate brokerage and condominium and office building leasing management support. The Others segment includes information systems development, maintenance management, and consigned salary structure training services. The company was founded on May 7, 1937 and is headquartered in Tokyo, Japan.

Members of Management Board		Board of directors		
Junichi Yoshida	Chairman of Managing Board	Junichi Yoshida	Chairman of Supervisory Board	
Atsushi Nakajima	Member of Executive Committee	Ayako Sonoda	Member of Supervisory Board	
Bunroku Naganuma	Member of Executive Committee	Bunroku Naganuma	Member of Supervisory Board	
Futoshi Chiba	Member of Executive Committee	Hiroshi Katayama	Member of Supervisory Board	
Haruhiko Araki	Member of Executive Committee	Masaaki Shirakawa	Member of Supervisory Board	
Hitoshi Kubo	Member of Executive Committee	Melanie Brock	Member of Supervisory Board	
Ikuo Ono	Member of Executive Committee	Mikito Hirai	Member of Supervisory Board	
Junichi Tanisawa	Member of Executive Committee	Naoki Umeda	Member of Supervisory Board	
Keiji Takano	Member of Executive Committee	Noboru Nishigai	Member of Supervisory Board	
Kenji Hosokane	Member of Executive Committee	Shin Nagase	Member of Supervisory Board	
Toru Kimura	Member of Executive Committee	Tetsuo Narukawa	Member of Supervisory Board	
Yuji Fujioka	Member of Executive Committee	Tsuyoshi Okamoto	Member of Supervisory Board	
Yutaro Yotsuzuka	Member of Executive Committee	Wataru Sueyoshi	Member of Supervisory Board	

