# YARA INTERNATIONAL ASA

ISIN: NO0010208051 WKN: -

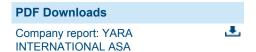
## Overview

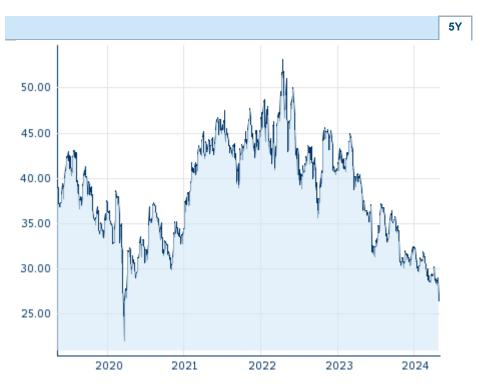


General attributes				
ISIN	NO0010208051			
Symbol	YAR			
Exchange	Munich			
Currency	EUR			
Sector	Chemical / Pharmaceutical / Health			
Security type	Stock			
Market cap (m)	6,825 EUR			
Benchmark	NORWAY OSLO BORS ALL SHARE(TRG)			

Market data	
Bid (Bid size)	27.28 EUR (200)
Ask (Ask size)	27.50 EUR (200)
Open	26.99 EUR
High	26.99 EUR
Low	26.99 EUR
Close (prev. day)	26.55 EUR
VWAP	26.48 EUR
Volume (pcs)	0
Trading volume	0.00
Number of trades	1
Last size	0
<b>Futures and Options</b>	
	0.0

rutures and Options	
Related Futures	30
Related Options	-





Information about previous performance does not guarantee future performance. **Source:** FactSet

#### **Recent research**

on sector			
Date		Headline	Download
2024/04/26	80   28 82   188	Global Equity Ratings	
2024/04/03	8. [28 27] [8]	Global Equity Ratings	
2024/03/13	8.   28 27   18	Global Equity Ratings	
2024/02/22	84 (2) 21 (8)	Global Equity Ratings	
2024/02/14	8.   28 27   18	Global Equity Ratings	



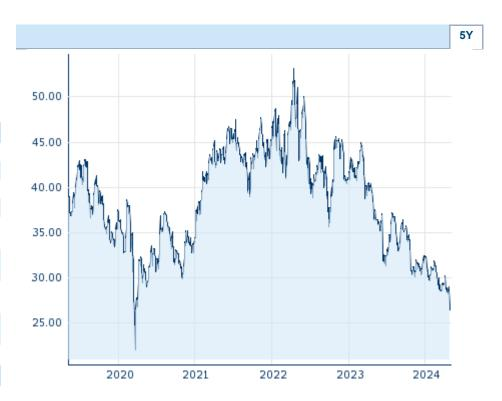
# **Details**

<b>2024/05/06</b> 08:02:20		
Price		
<b>26.99</b> EUR		
Difference	0	1.66% (0.44)

General attributes			
ISIN	NO0010208051		
Symbol	YAR		
Exchange	Munich		
Currency	EUR		
Sector	Chemical / Pharmaceutical / Health		
Security type	Stock		
Market cap (m)	6,825 EUR		
Benchmark	NORWAY OSLO BORS ALL SHARE(TRG)		

Market data	
Bid (Bid size)	27.28 EUR (200)
Ask (Ask size)	27.50 EUR (200)
Open	26.99 EUR
High	26.99 EUR
Low	26.99 EUR
Close (prev. day)	26.55 EUR
VWAP	26.48 EUR
Volume (pcs)	0
Trading volume	0.00
Number of trades	1
Last size	0

Performance and Risk				
6m 1Y 3Y				
Perf (%)	-14.82%	-27.18%	-40.00%	
Perf (abs.)	-4.62	-9.91	-17.70	
Beta	0.69	0.57	0.72	
Volatility	21.54	24.84	29.38	



Information about previous performance does not guarantee future performance.  $\textbf{Source:} \ \ \textbf{FactSet}$ 

26.70 EUR (20)
28.64 EUR (25)
30.05 EUR (15)
32.34 EUR (33)
32.31 EUR (2024/01/02)
26.48 EUR (2024/05/02)
37.48 EUR (2023/05/08)
26.48 EUR (2024/05/02)

All listings for YARA INTERNATIONAL ASA					
Exchange	Date	Time	Price	Trading volume (mio.)	Number of trades
Tradegate	2024/ 05/06	18:24	27.43 EUR	0.08	28
Stuttgart	2024/ 05/06	17:01	27.23 EUR	0.00	11
Munich	2024/ 05/06	08:02	26.99 EUR	0.00	1
London Stock Exchange European Trade Reporting	2024/ 05/03	16:20	316.05 NOK	0.00	6
Hanover	2024/	08:02	27.00 EUR	0.00	1



	05/06				
Frankfurt	2024/ 05/06	15:22	27.41 EUR	0.02	6
First North Stockholm	2024/ 05/06	16:06	322.00 NOK	0.12	6
FINRA other OTC Issues	2024/ 04/30	17:26	29.10 USD	0.00	1
Duesseldorf	2024/ 05/06	08:10	26.91 EUR	0.00	1
Berlin	2024/ 05/06	80:80	27.00 EUR	0.00	1



# Company profile

#### **Company Logo**



Knowledge grow

#### **Contact Details**

YARA INTERNATIONAL ASA

\_ \_

Drammensveien 131 - 0277 Oslo

Telefon: +47-24-15-70-00

Fax: + E-mail: -

### **PDF Downloads**

Company report: YARA INTERNATIONAL ASA



Ψ,

Yara International ASA engages in the production, distribution, and sale of fertilizers. It operates through the following segments: Europe, Americas, Africa and Asia, Global Plants and Operational Excellence, Clean Ammonia, and Industrial Solutions. The Europe segment comprises sales, marketing and production within Europe. The Americas segment includes sales, marketing and production within the regional business units of North America, Latin America and Brazil. The Africa and Asia segment focuses on the sales, marketing, distribution and production of fertilizers and industrial products across the Asia-Pacific, Africa and Oceania regions. The Global Plants and Operational Excellence segment operates Yarašs largest, and export oriented, production plants in Porsgrunn and in Sluiskil. The Clean Ammonia segment contains Yarašs ammonia sales and logistics activity that plays a vital role in Yarašs production system. The Industrial Solutions segment provides nitrogen-based solutions and services across a wide range of industries including automotive, construction, waste handling and circular economy, shipping, chemicals, mining and animal feed. The Company was founded in 1905 and is headquartered in Oslo, Norway.

Members of Management Board				
	Svein Tore Holsether	Chairman of Managing Board		
	Chrystel Monthean	Member of Executive Committee		
	Fernanda Lopes Larsen	Member of Executive Committee		
	Johan Labby	Member of Executive Committee		
	Jorge Noval	Member of Executive Committee		
	Kristine Ryssdal	Member of Executive Committee		
	Magnus Krogh Ankarstrand	Member of Executive Committee		
	Monica Andres Enriquez	Member of Executive Committee		
	Solveig Hellebust	Member of Executive Committee		
	Thor Giaever	Member of Executive Committee		

Board of directors	
Trond Berger	Chairman of Supervisory Board
Jannicke Hilland	Member of Supervisory Board
Tove Feld	Member of Supervisory Board
Eva Safrine Aspvik	Member of Supervisory Board
Geir Olav Sundbø	Member of Supervisory Board
Harald Thorstein	Member of Supervisory Board
John Thuestad	Member of Supervisory Board
Ragnhild Høimyr	Member of Supervisory Board
Rune Asle Bratteberg	Member of Supervisory Board
Therese Log Bergjord	Member of Supervisory Board
Tina Lawton	Member of Supervisory Board

