FORD MOTOR COMPANY

ISIN: **US3453708600** WKN: **345370860**

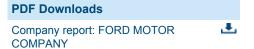
Overview

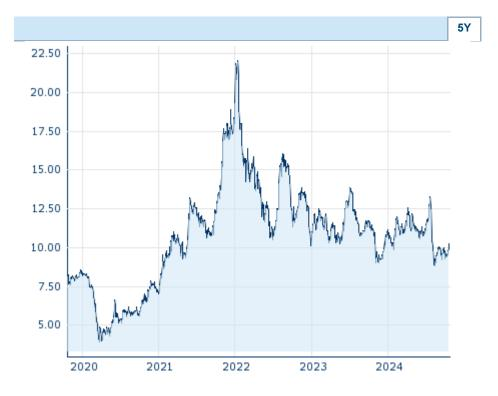
| 2024/10/18 17:25:16 | | | | |
|-----------------------------------|---|--------------|--|--|
| Price 10.222 EUR | | | | |
| Difference | 0 | 0.53% (0.05) | | |

| General attributes | |
|--------------------|--------------|
| ISIN | US3453708600 |
| Symbol | F |
| Exchange | Hanover |
| Currency | EUR |
| Sector | Automotive |
| Security type | Stock |
| Market cap (m) | 40,022 EUR |
| Benchmark | S&P 500 |
| | |

| Market data | |
|-------------------|------------|
| Bid (Bid size) | - |
| Ask (Ask size) | - |
| Open | 10.156 EUR |
| High | 10.222 EUR |
| Low | 10.156 EUR |
| Close (prev. day) | 10.168 EUR |
| VWAP | - |
| Volume (pcs) | 0 |
| Trading volume | 0.00 |
| Number of trades | 4 |
| Last size | 0 |

| Futures and Options | |
|----------------------------|---|
| Related Futures | - |
| Related Options | - |
| | |





Information about previous performance does not guarantee future performance. $\textbf{Source:} \ \mathsf{FactSet}$

Recent research

| on instrument | on sector | on market | |
|---------------|--------------------|-----------------------|----------|
| Date | | Headline | Download |
| 2022/05/04 | 80 28 80 18 | Global Equity Ratings | |
| 2022/04/27 | 86. L29 27. 1% | Global Equity Ratings | |
| 2022/04/14 | 80. J.25 821 TS | Global Equity Ratings | |
| 2022/03/29 | 86. L29 27. 1% | Global Equity Ratings | |
| 2022/03/10 | 83 J.B 87 TS | Global Equity Ratings | |



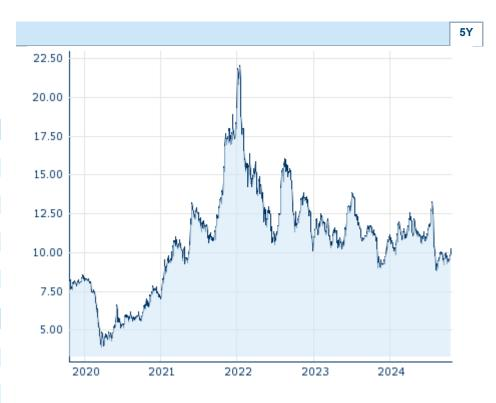
Details

| 2024/10/18 17:25:16 | | | | |
|-----------------------------------|---|--------------|--|--|
| Price 10.222 EUR | | | | |
| Difference | 0 | 0.53% (0.05) | | |

| General attributes | |
|--------------------|--------------|
| ISIN | US3453708600 |
| Symbol | F |
| Exchange | Hanover |
| Currency | EUR |
| Sector | Automotive |
| Security type | Stock |
| Market cap (m) | 40,022 EUR |
| Benchmark | S&P 500 |

| Market data | |
|-------------------|------------|
| Bid (Bid size) | - |
| Ask (Ask size) | - |
| Open | 10.156 EUR |
| High | 10.222 EUR |
| Low | 10.156 EUR |
| Close (prev. day) | 10.168 EUR |
| VWAP | - |
| Volume (pcs) | 0 |
| Trading volume | 0.00 |
| Number of trades | 4 |
| Last size | 0 |

| Performance and Risk | | | | | | |
|----------------------|----------|--------|---------|--|--|--|
| | 6m 1Y 3Y | | | | | |
| Perf (%) | -8.36% | -8.67% | -24.51% | | | |
| Perf (abs.) | -0.93 | -0.97 | -3.32 | | | |
| Beta | 1.10 | 1.25 | 1.40 | | | |
| Volatility | 37.05 | 38.45 | 40.59 | | | |



Information about previous performance does not guarantee future performance. $\textbf{Source:} \ \ \textbf{FactSet}$

| 10.101 EUR (0) |
|-------------------------|
| 9.692 EUR (0) |
| 10.431 EUR (1) |
| 10.650 EUR (24) |
| 13.314 EUR (2024/07/19) |
| 8.841 EUR (2024/08/08) |
| 13.314 EUR (2024/07/19) |
| 8.841 EUR (2024/08/08) |
| |

| Arbitrage views | | | | | |
|-----------------------|----------------|-------|------------|-----------------------|------------------|
| Exchange 🕏 | Date | Time | Price | Trading volume (mio.) | Number of trades |
| Xetra | 2024/ 10/18 | 17:35 | 10.228 EUR | 0.07 | 18 |
| Vienna Stock Exchange | 2024/ 10/18 | 17:32 | 10.238 EUR | 0.00 | 5 |
| Tradegate | 2024/ 10/18 | 22:26 | 10.212 EUR | 0.05 | 26 |
| Stuttgart | 2024/ 10/18 | 21:31 | 10.17 EUR | 0.00 | 4 |
| SIX Swiss Exchange | 2019/ | 17:35 | 10.25 USD | 0.00 | 1 |



| | 06/28 | | | | |
|--|----------------|-------|------------|--------|--------|
| SIX Swiss Exchange | 2019/ 06/28 | 17:35 | 10.01 CHF | 0.00 | 1 |
| NYSE | 2024/ 10/18 | 22:01 | 11.10 USD | 289.57 | 81,186 |
| Munich | 2024/ 10/18 | 12:09 | 10.21 EUR | 0.01 | 2 |
| London Stock Exchange | 2024/ 10/18 | 17:35 | 11.12 USD | 0.00 | 2 |
| Hanover | 2024/ 10/18 | 17:25 | 10.222 EUR | 0.00 | 4 |
| Hamburg | 2024/ 10/18 | 17:25 | 10.222 EUR | 0.00 | 4 |
| Frankfurt | 2024/ 10/18 | 14:28 | 10.154 EUR | 0.00 | 2 |
| Euronext Milan MTF Trading After Hours | 2024/ 10/10 | 18:00 | 9.835 EUR | 0.00 | 1 |
| Euronext Milan MTF Global Equity Market | 2024/ 10/18 | 17:44 | 10.236 EUR | 0.00 | 1 |
| Duesseldorf | 2024/ 10/18 | 19:30 | 10.214 EUR | 0.00 | 7 |
| Berlin | 2024/ 10/18 | 08:08 | 10.14 EUR | 0.00 | 2 |



Company profile

Company Logo



Contact Details

FORD MOTOR CO.

- -

One American Road, Suite 1026 - 48126-2798 Dearborn

Telefon: +1-313-322-3000

Fax: +

E-mail: media@ford.com

PDF Downloads

Company report: FORD MOTOR

COMPANY

Company Profile

Ford Motor Co. engages in the manufacture, distribution, and sale of automobiles. It operates through the following segments: Ford Blue, Ford Model E, Ford Pro, Ford Next, Ford Credit, and Corporate Other. The Ford Blue, Ford Model E, and Ford Pro segment includes the sale of Ford and Lincoln vehicles, service parts, and accessories, together with the associated costs to develop, manufacture, distribute, and service the vehicles, parts, and accessories. The Ford Next segment is involved in the expenses and investments for emerging business initiatives aimed at creating value for Ford in vehicle-adjacent market segments. The Ford Credit segment consists of the Ford Credit business on a consolidated basis, which is primarily vehicle-related financing and leasing activities. The Corporate Other segment refers to corporate governance expenses, past service pension and OPEB income and expense, interest income and gains and losses from cash, cash equivalents, and marketable securities, and foreign exchange derivatives gains, and losses associated with intercompany lending. The company was founded by Henry Ford on June 16, 1903 and is headquartered in Dearborn, MI.

William Ford Chairman of Board of Directors Adriana Cisneros Member of Board of

Œ,

Members of Management Board

de Griffin Directors

Alexandra English Member of Board of

Directors

Beth Mooney Member of Board of

Directors

Henry Ford Member of Board of Directors

John Lawler Member of Board of Directors

John May Member of Board of Directors

John Thornton Member of Board of Directors

John Veihmeyer Member of Board of Directors

John Weinberg Member of Board of Directors

Jon Huntsman Member of Board of Directors

Kimberly Casiano Member of Board of Directors

Lynn Radakovich Member of Board of

Directors

William Helman Member of Board of Directors

William Kennard Member of Board of

Directors

William Kozyra Member of Board of Directors

James Duncan Chairman of Managing Farley, Jr. Board

Anthony Lo Member of Executive



| | Committee |
|-------------------|-------------------------------|
| Bob Holycross | Member of Executive Committee |
| Christopher Smith | Member of Executive Committee |
| Doug Field | Member of Executive Committee |
| Elena Ford | Member of Executive Committee |
| Jennifer Waldo | Member of Executive Committee |
| John Lawler | Member of Executive Committee |
| Kumar Galhotra | Member of Executive Committee |

