
## CITIGROUP INC ISIN: US1729674242 WKN:

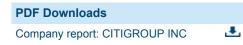
WKN: 172967424

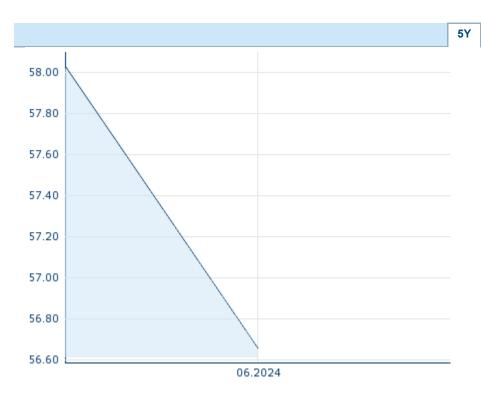
## Overview



General attributes		
ISIN	US1729674242	
Symbol	С	
Exchange	Euronext Milan MTF Trading After Hours	
Currency	EUR	
Sector	Financial	
Security type	Stock	
Market cap (m)	105,402 EUR	
Benchmark	S&P 500	

Market data	
Bid (Bid size)	55.28 EUR (214)
Ask (Ask size)	55.91 EUR (214)
Open	56.66 EUR
High	56.66 EUR
Low	56.66 EUR
Close (prev. day)	58.03 EUR
VWAP	-
Volume (pcs)	189
Trading volume	10,709.00
Number of trades	1
Last size	189
Futures and Options	
<b>Related Futures</b>	15
Related Options	-





Information about previous performance does not guarantee future performance. **Source:** FactSet

### **Recent research**

on instrument	on sector	on market	
Date		Headline	Download
2024/06/14	85. L28 87 155	Global Equity Ratings	
2024/05/29	85. L28 87 155	Global Equity Ratings	
2024/04/26	85. 128 81 155	Global Equity Ratings	. ا
2024/04/03	85. L28 27 195	Global Equity Ratings	. <b>.</b>
2024/03/13	80. 198 90 199	Global Equity Ratings	٩



# Details

2024/06/10 18:00:04

Price 56.66 EUR

Difference

-2.36% (-1.37)

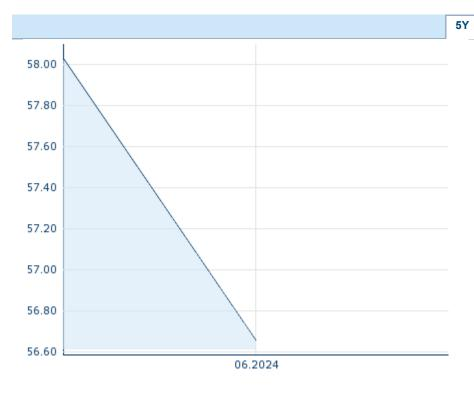
**General attributes** ISIN US1729674242 Symbol С Euronext Milan MTF Trading Exchange After Hours EUR Currency Sector Financial Security Stock type Market cap 105,402 EUR (m) Benchmark S&P 500

Ο

Market data	
Bid (Bid size)	55.28 EUR (214)
Ask (Ask size)	55.91 EUR (214)
Open	56.66 EUR
High	56.66 EUR
Low	56.66 EUR
Close (prev. day)	58.03 EUR
VWAP	-
Volume (pcs)	189
Trading volume	10,709.00
Number of trades	1
Last size	189

Performance	and Risk	
	6m	

	6m	1Y	3Y
Perf (%)	-	-	-
Perf (abs.)	-	-	-
Beta	0.84	0.91	0.98
Volatility	-	-	-



Information about previous performance does not guarantee future performance. Source: FactSet

Price data	
Ø price 5 days   Ø volume 5 days (pcs.)	- EUR (-)
Ø price 30 days   Ø volume 30 days (pcs.)	- EUR (-)
Ø price 100 days   Ø volume 100 days (pcs.)	- EUR (-)
Ø price 250 days   Ø volume 250 days (pcs.)	- EUR (-)
YTD High   date	- EUR (-)
YTD Low   date	- EUR (-)
52 Weeks High   date	- EUR (-)
52 Weeks Low   date	- EUR (-)

### All listings for CITIGROUP INC

<b>J</b>					
Exchange 🖨	Date	Time	Price	Trading volume (mio.)	Number of trades
Xetra	2024/ 06/14	17:35	55.60 EUR	0.04	16
Vienna Stock Exchange	2024/ 06/14	17:32	55.69 EUR	0.00	3
Tradegate	2024/ 06/14	22:26	55.43 EUR	0.48	44
Stuttgart	2024/ 06/14	12:28	55.52 EUR	0.01	4
SIX Swiss Exchange	2019/	17:35	68.05 CHF	0.00	1



	06/28				
SIX Swiss Exchange	2024/ 05/31	17:36	61.80 USD	0.00	1
NYSE	2024/ 06/14	22:00	59.33 USD	623.52	97,001
Munich	2024/ 06/14	08:00	55.84 EUR	0.00	2
London Stock Exchange European Trade Reporting	2024/ 06/14	17:30	59.85 USD	0.00	8
Hanover	2024/ 06/14	08:06	55.87 EUR	0.00	3
Hamburg	2024/ 06/14	08:03	55.83 EUR	0.00	3
Frankfurt	2024/ 06/14	16:55	55.55 EUR	0.00	1
Euronext Milan MTF Trading After Hours	2024/ 06/10	18:00	56.66 EUR	0.01	1
Euronext Milan MTF Global Equity Market	2024/ 06/14	17:44	55.58 EUR	0.00	4
Duesseldorf	2024/ 06/14	08:10	55.83 EUR	0.00	3
Berlin	2024/ 06/14	08:09	55.88 EUR	0.00	3



# Company profile

#### **Company Logo**



## **Contact Details**

CITIGROUP INC.

- -

388 Greenwich Street - 10013 New York Telefon: +1-212-559-1000 Fax: +

1

E-mail: info@citigroup.com

#### **PDF Downloads**

Company report: CITIGROUP INC

#### **Company Profile**

Citigroup, Inc. is a holding company, which engages in the provision of financial products and services. It operates through the following segments: Global Consumer Banking, Institutional Clients Group, and Corporate and Other. The Global Consumer Banking segment provides traditional banking services to retail customers through retail banking, including commercial banking, and Citi-branded cards and Citi retail services. The Institutional Clients Group segment provides corporate, institutional, public sector and highnet-worth clients around the world with a full range of wholesale banking products and services. This segment includes fixed income and equity sales and trading, foreign exchange, prime brokerage, derivative services, equity and fixed income research, corporate lending, investment banking and advisory services, private banking, cash management, trade finance and securities services. The Corporate and Other segment includes certain unallocated costs of global staff functions, other corporate expenses and unallocated global operations and technology expenses, Corporate Treasury, certain North America and international legacy consumer loan portfolios, other legacy assets, and discontinued operations. The company was founded in 1812 and is headquartered in New York, NY.

# Members of Management Board

	•
John Dugan	Chairman of Board of Directors
Peter Henry	Member of Board of Directors
Barbara Desoer	Member of Board of Directors
Casper Wilhelm von Koskull	Member of Board of Directors
Diana Taylor	Member of Board of Directors
Duncan Hennes	Member of Board of Directors
Ellen Costello	Member of Board of Directors
Gary Reiner	Member of Board of Directors
Grace Dailey	Member of Board of Directors
James Turley	Member of Board of Directors
Renée James	Member of Board of Directors
S. Leslie Ireland	Member of Board of Directors
Jane Fraser	Chairman of Managing Board
Anand Selvakesari	Member of Executive Committee
Brent McIntosh	Member of Executive Committee
David Livingstone	Member of Executive Committee
Edward Skyler	Member of Executive Committee



Ernesto Torres Cantu	Member of Executive Committee
Margo Pilic	Member of Executive Committee
Mark Mason	Member of Executive Committee
Mike Whitaker	Member of Executive Committee
Nadir Darrah	Member of Executive Committee
Paco Ybarra	Member of Executive Committee
Peter Babej	Member of Executive Committee
Sara Wechter	Member of Executive Committee

