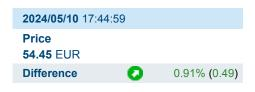
## BANK OF NEW YORK MELLON CORP.

ISIN: **US0640581007** WKN: **064058100** 

### Overview



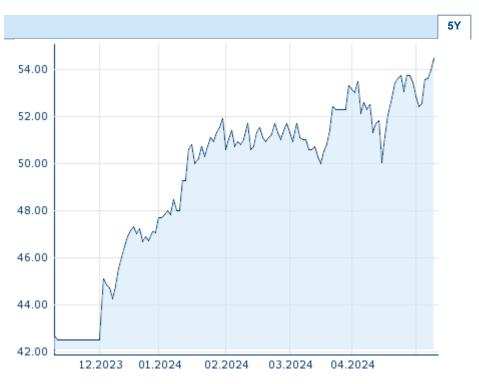
General attributes		
ISIN	US0640581007	
Symbol	BK	
Exchange	Euronext Milan MTF Global Equity Market	
Currency	EUR	
Sector	Financial	
Security type	Stock	
Market cap (m)	40,535 EUR	
Benchmark	S&P 500	

Market data	
Bid (Bid size)	54.21 EUR (185)
Ask (Ask size)	54.67 EUR (183)
Open	54.45 EUR
High	54.45 EUR
Low	54.45 EUR
Close (prev. day)	53.96 EUR
VWAP	51.385714 EUR
Volume (pcs)	-
Trading volume	-
Number of trades	1
Last size	-

Related Futures	<b>Futures and Options</b>	
Notated Futures	Related Futures	-
Related Options	Related Options	-

#### **PDF Downloads**

Company report: BANK OF NEW YORK 
MELLON CORP.



Information about previous performance does not guarantee future performance. **Source:** FactSet

#### **Recent research**

on sector	on market		
Date		Headline	Download
2024/05/10	<b></b>	Akciové trhy - Denní zpráva	
2024/05/09		Akciové trhy - denní zpráva	
2024/05/07	<b></b>	Akciové trhy - denní zpráva	
2024/05/06		Akciové trhy - denní zpráva	
2024/05/03	<b>—</b>	Akciové trhy - denní zpráva	



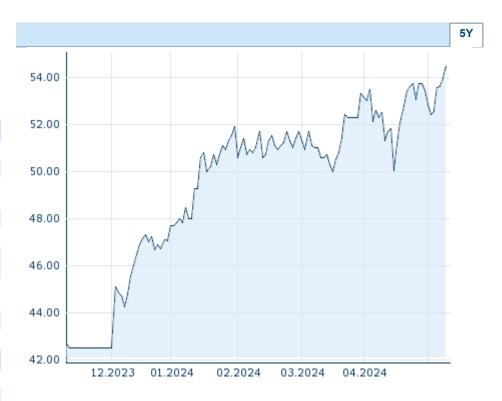
# **Details**

<b>2024/05/10</b> 17:44:59			
Price			
<b>54.45</b> EUR			
Difference	0	0.91% (0.49)	

General attributes		
ISIN	US0640581007	
Symbol	BK	
Exchange	Euronext Milan MTF Global Equity Market	
Currency	EUR	
Sector	Financial	
Security type	Stock	
Market cap (m)	40,535 EUR	
Benchmark	S&P 500	

Market data	
Bid (Bid size)	54.21 EUR (185)
Ask (Ask size)	54.67 EUR (183)
Open	54.45 EUR
High	54.45 EUR
Low	54.45 EUR
Close (prev. day)	53.96 EUR
VWAP	51.385714 EUR
Volume (pcs)	-
Trading volume	-
Number of trades	1
Last size	-

Performance and Risk			
	6m	1Y	3Y
Perf (%)	+27.67%	-	-
Perf (abs.)	+11.80	-	-
Beta	0.67	0.85	0.95
Volatility	_	_	_



Information about previous performance does not guarantee future performance.  $\textbf{Source:} \ \ \textbf{FactSet}$ 

Price data	
Ø price 5 days   Ø volume 5 days (pcs.)	53.62 EUR (0)
Ø price 30 days   Ø volume 30 days (pcs.)	52.78 EUR (0)
Ø price 100 days   Ø volume 100 days (pcs.)	50.93 EUR (6)
Ø price 250 days   Ø volume 250 days (pcs.)	- EUR (-)
YTD High   date	54.45 EUR (2024/05/10)
YTD Low   date	46.55 EUR (2024/02/06)
52 Weeks High   date	- EUR (-)
52 Weeks Low   date	- EUR (-)

All listings for BANK OF NEW YORK MELLON CORP.					
Exchange 🖶	Date	Time	Price	Trading volume (mio.)	Number of trades
Xetra	2023/ 12/15	17:35	47.15 EUR	0.01	1
Vienna Stock Exchange	2024/ 05/10	17:32	54.46 EUR	0.00	2
Tradegate	2024/ 05/10	22:02	54.25 EUR	0.00	1
Stuttgart	2024/ 05/10	08:01	54.16 EUR	0.00	3
NYSE	2024/	22:00	58.44 USD	190.45	37,852



	05/10				
Munich	2024/ 05/10	08:03	54.16 EUR	0.00	2
London Stock Exchange	2024/ 04/09	15:40	57.3287 USD	0.04	1
Hanover	2024/ 05/10	08:00	54.19 EUR	0.00	3
Frankfurt	2024/ 05/10	08:04	54.16 EUR	0.00	2
Euronext Milan MTF Trading After Hours	2024/ 03/01	20:10	50.80 EUR	0.00	1
Euronext Milan MTF Global Equity Market	2024/ 05/10	17:44	54.45 EUR	0.00	1
Duesseldorf	2024/ 05/10	19:31	54.14 EUR	0.00	5
Berlin	2024/ 05/10	08:08	54.16 EUR	0.00	2



## Company profile

#### **Company Logo**



#### **Contact Details**

THE BANK OF NEW YORK MELLON CORP.

- -

240 Greenwich Street - 10286 New York

Telefon: +1-212-495-1784

Fax: + E-mail: -

#### **PDF Downloads**

Company report: BANK OF NEW YORK 
MELLON CORP.

#### **Company Profile**

The Bank of New York Mellon Corp. is a bank holding company, which engages in the provision of financial services. It operates through the following segments: Securities Services, Market and Wealth Services, Investment and Wealth Management, and Other segment. The Securities Services segment includes Asset Servicing business, which provides global custody, fund accounting, integrated middle-office solutions, transfer agency and data and analytics solutions. The Market and Wealth Services segment comprises industry leaders pershing and clearance and collateral management, and treasury services business. The Investment and Wealth Management segment provides services to institutional and retail investors, as well as investment management, wealth and estate planning. The Other segment which includes the leasing portfolio, corporate treasury activities, derivatives and other trading activity. The company was founded by Alexander Hamilton on June 9, 1784 and is headquartered in New York, NY.

#### **Members of Management Board**

Joseph Echevarria	Chairman of Board of Directors
Jeffrey Goldstein	Member of Board of Directors
Ralph Izzo	Member of Board of Directors
Alfred Zollar	Member of Board of Directors
Elizabeth Robinson	Member of Board of Directors
K. Guru Gowrappan	Member of Board of Directors
Linda Cook	Member of Board of Directors
Marguerite Gilliland	Member of Board of Directors
Rakefet Russak- Aminoach	Member of Board of Directors
Sandie Oconnor	Member of Board of Directors
Robin Vince	Chairman of Managing Board
Adam Vos	Member of Executive Committee
Akash Shah	Member of Executive Committee
Alejandro Perez	Member of Executive Committee
Brian Ruane	Member of Executive Committee
Bridget E. Engle	Member of Executive Committee
Catherine M. Keating	Member of Executive Committee
Dermot McDonogh	Member of Executive Committee
Emily Portney	Member of Executive



	Committee
Hani Kablawi	Member of Executive Committee
Hanneke Smits	Member of Executive Committee
J. Kevin McCarthy	Member of Executive Committee
James T. Crowley	Member of Executive Committee
Jayee Koffey	Member of Executive Committee
Jennifer Barker	Member of Executive Committee

