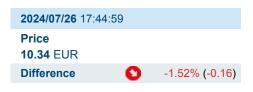
FORD MOTOR COMPANY

ISIN: **US3453708600** WKN: **345370860**

Overview

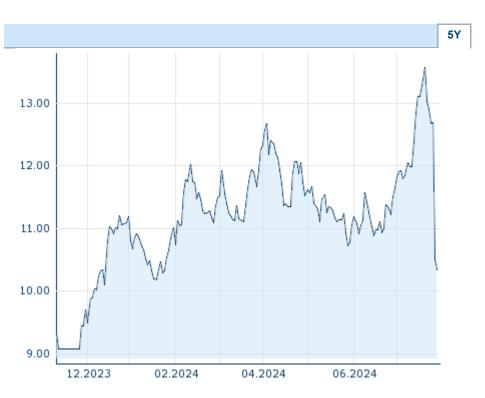


General attributes				
ISIN	US3453708600			
Symbol	F			
Exchange	Euronext Milan MTF Global Equity Market			
Currency	EUR			
Sector	Automotive			
Security type	Stock			
Market cap (m)	40,440 EUR			
Benchmark	S&P 500			

Market data	
Bid (Bid size)	10.26 EUR (8)
Ask (Ask size)	10.404 EUR (2,000)
Open	10.42 EUR
High	10.42 EUR
Low	10.25 EUR
Close (prev. day)	10.50 EUR
VWAP	10.293946 EUR
Volume (pcs)	1,731
Trading volume	17,819.00
Number of trades	8
Last size	-

Futures and Options	
Related Futures	-
Related Options	-

PDF Downloads	
Company report: FORD MOTOR COMPANY	



Information about previous performance does not guarantee future performance. **Source:** FactSet

Recent research

on instrument	on sector	on market	
Date		Headline	Download
2022/05/04	80 J.26 87 TS	Global Equity Ratings	
2022/04/27	84 L2 27 F8	Global Equity Ratings	
2022/04/14	83 J.B 87 TS	Global Equity Ratings	
2022/03/29	84 L2 27 F8	Global Equity Ratings	
2022/03/10	80 J./2 27 J./80	Global Equity Ratings	.≛.



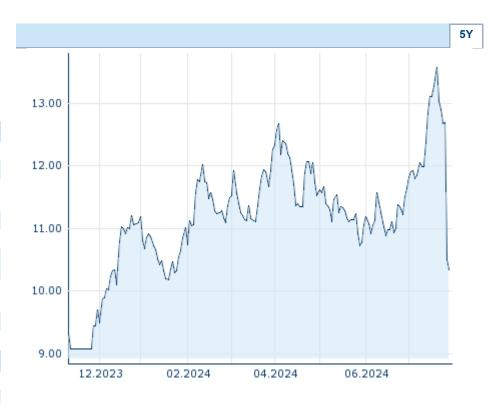
Details

2024/07/26 17:44:59				
Price				
10.34 EUR				
Difference	0	-1.52% (-0.16)		

General attributes				
ISIN	US3453708600			
Symbol	F			
Exchange	Euronext Milan MTF Global Equity Market			
Currency	EUR			
Sector	Automotive			
Security type	Stock			
Market cap (m)	40,440 EUR			
Benchmark	S&P 500			

Market data	
Bid (Bid size)	10.26 EUR (8)
Ask (Ask size)	10.404 EUR (2,000)
Open	10.42 EUR
High	10.42 EUR
Low	10.25 EUR
Close (prev. day)	10.50 EUR
VWAP	10.293946 EUR
Volume (pcs)	1,731
Trading volume	17,819.00
Number of trades	8
Last size	-

Performance and Risk					
6m 1Y 3Y					
Perf (%)	-1.79%	-	-		
Perf (abs.)	-0.19	-	-		
Beta	1.21	1.19	1.41		
Volatility	39.18	_	_		



Information about previous performance does not guarantee future performance. $\textbf{Source:} \ \ \textbf{FactSet}$

Price data	
Ø price 5 days Ø volume 5 days (pcs.)	11.82 EUR (1,068)
Ø price 30 days Ø volume 30 days (pcs.)	11.93 EUR (368)
b price 30 days b volume 30 days (pcs.)	11.93 EUR (300)
Ø price 100 days Ø volume 100 days (pcs.)	11.63 EUR (240)
Ø price 250 days Ø volume 250 days (pcs.)	- EUR (-)
VTD Light data	12 E7 ELID (2024/07/19)
YTD High date	13.57 EUR (2024/07/18)
YTD Low date	9.99 EUR (2024/01/19)
52 Weeks High date	- EUR (-)
F2 Wooks Low Lasto	ELID ()
52 Weeks Low date	- EUR (-)

All listings for FORD MOTOR COMPANY					
Exchange 🖨	Date	Time	Price	Trading volume (mio.)	Number of trades
Xetra	2024/ 07/26	17:35	10.344 EUR	0.24	71
Vienna Stock Exchange	2024/ 07/26	17:32	10.334 EUR	0.00	5
Tradegate	2024/ 07/26	22:26	10.302 EUR	0.55	129
Stuttgart	2024/ 07/26	15:36	10.30 EUR	0.01	5
SIX Swiss Exchange	2019/	17:35	10.25 USD	0.00	1



	06/28				
SIX Swiss Exchange	2019/ 06/28	17:35	10.01 CHF	0.00	1
NYSE	2024/ 07/26	22:00	11.19 USD	891.83	192,470
Munich	2024/ 07/26	08:02	10.418 EUR	0.00	2
London Stock Exchange	2024/ 07/26	17:35	11.20 USD	0.00	17
Hanover	2024/ 07/26	08:01	10.332 EUR	0.00	1
Hamburg	2024/ 07/26	08:01	10.332 EUR	0.00	1
Frankfurt	2024/ 07/26	17:07	10.396 EUR	0.12	14
Euronext Milan MTF Trading After Hours	2024/ 07/25	19:57	10.464 EUR	0.01	1
Euronext Milan MTF Global Equity Market	2024/ 07/26	17:44	10.34 EUR	0.02	8
Duesseldorf	2024/ 07/26	19:30	10.37 EUR	0.00	7
Berlin	2024/ 07/26	08:08	10.324 EUR	0.00	3



Company profile

Company Logo



Contact Details

FORD MOTOR CO.

- -

One American Road, Suite 1026 - 48126-2798 Dearborn

Telefon: +1-313-322-3000

Fax: +

E-mail: media@ford.com

PDF Downloads

Company report: FORD MOTOR

COMPANY

Company Profile

Ford Motor Co. engages in the manufacture, distribution, and sale of automobiles. It operates through the following segments: Ford Blue, Ford Model E, Ford Pro, Ford Next, Ford Credit, and Corporate Other. The Ford Blue, Ford Model E, and Ford Pro segment includes the sale of Ford and Lincoln vehicles, service parts, and accessories, together with the associated costs to develop, manufacture, distribute, and service the vehicles, parts, and accessories. The Ford Next segment is involved in the expenses and investments for emerging business initiatives aimed at creating value for Ford in vehicle-adjacent market segments. The Ford Credit segment consists of the Ford Credit business on a consolidated basis, which is primarily vehicle-related financing and leasing activities. The Corporate Other segment refers to corporate governance expenses, past service pension and OPEB income and expense, interest income and gains and losses from cash, cash equivalents, and marketable securities, and foreign exchange derivatives gains, and losses associated with intercompany lending. The company was founded by Henry Ford on June 16, 1903 and is headquartered in Dearborn, MI.

William Ford Chairman of Board of Directors Adriana Cisneros Member of Board of

Œ,

Members of Management Board

de Griffin Directors

Alexandra English Member of Board of

Directors

Beth Mooney Member of Board of

Directors

Henry Ford Member of Board of Directors

John Lawler Member of Board of Directors

John May Member of Board of Directors

John Thornton Member of Board of Directors

John Veihmeyer Member of Board of Directors

John Weinberg Member of Board of Directors

Jon Huntsman Member of Board of Directors

Kimberly Casiano Member of Board of Directors

Lynn Radakovich Member of Board of

Directors

William Helman Member of Board of Directors

William Kennard Member of Board of

Directors

William Kozyra Member of Board of Directors

James Duncan Chairman of Managing Farley, Jr. Board

Anthony Lo Member of Executive



	Committee
Bob Holycross	Member of Executive Committee
Christopher Smith	Member of Executive Committee
Doug Field	Member of Executive Committee
Elena Ford	Member of Executive Committee
Jennifer Waldo	Member of Executive Committee
John Lawler	Member of Executive Committee
Kumar Galhotra	Member of Executive Committee

