

(TAZN) - EUX/202412

2024/07/26 18:44:34

Price
12,009.0376 GBP

Difference  1.00% (118.58)

General attributes

Symbol	TAZN24
Exchange	Eurex
Currency	GBP
Security type	Future
Underlying	ASTRAZENECA PLC
Maturity	12-2024
Contract size	100

Market data

Bid (Bid size)	- GBP (-)
Ask (Ask size)	- GBP (-)
Open	12,009.0376 GBP
High	12,009.0376 GBP
Low	12,009.0376 GBP
Close (prev. day)	11,890.4562 GBP
Underlying	ASTRAZENECA PLC
Underlying price (date)	12,180.00 (24/07/26)
Settlement price (date)	12,009.04 (24/07/26)
Open Interest	0

Performance and Risk

	6m	1Y	3Y
Perf (%)	+14.14%	-	-
Perf (abs.)	+1,488.02	-	-
Beta	-	-	-
Volatility	21.30	-	-

Futures and Options

Related Futures	-
Related Options	-











Information about previous performance does not guarantee future performance.
 Source: FactSet

Price data

Ø price 5 days Ø volume 5 days (pcs.)	12,015.6764 GBP (0)
Ø price 30 days Ø volume 30 days (pcs.)	12,096.2369 GBP (0)
Ø price 100 days Ø volume 100 days (pcs.)	11,647.3501 GBP (0)
Ø price 250 days Ø volume 250 days (pcs.)	- GBP (-)
YTD High date	12,515.1349 GBP (2024/06/10)
YTD Low date	9,447.7971 GBP (2024/02/12)
52 Weeks High date	- GBP (-)
52 Weeks Low date	- GBP (-)

Recent Research

on sector			
Date		Headline	Download
2024/07/24		Global Equity Ratings	
2024/07/12		Global Equity Ratings	
2024/06/21		Global Equity Ratings	
2024/06/14		Global Equity Ratings	
2024/05/29		Global Equity Ratings	