

PROCTER & GAMBLE CO., THE FUTURE (PGFF) - EUX/202411

2024/09/13 18:35:32

Price
175.0151 USD

Difference  0.93% (1.61)

General attributes

Symbol	PGFFX24
Exchange	Eurex
Currency	USD
Security type	Future
Underlying	PROCTER & GAMBLE CO
Maturity	11-2024
Contract size	100

Market data

Bid (Bid size)	- USD (-)
Ask (Ask size)	- USD (-)
Open	175.0151 USD
High	175.0151 USD
Low	175.0151 USD
Close (prev. day)	173.4087 USD
Underlying	PROCTER & GAMBLE CO
Underlying price (date)	174.08 (24/09/13)
Settlement price (date)	175.02 (24/09/13)
Open Interest	0

Performance and Risk

	6m	1Y	3Y
Perf (%)	+5.64%	-	-
Perf (abs.)	+9.34	-	-
Beta	-	-	-
Volatility	15.47	-	-

Futures and Options

Related Futures	-
Related Options	-












5Y

Information about previous performance does not guarantee future performance.
Source: FactSet

Price data

Ø price 5 days Ø volume 5 days (pcs.)	175.7589 USD (0)
Ø price 30 days Ø volume 30 days (pcs.)	172.1821 USD (0)
Ø price 100 days Ø volume 100 days (pcs.)	169.2426 USD (0)
Ø price 250 days Ø volume 250 days (pcs.)	- USD (-)
YTD High date	177.9518 USD (2024/09/10)
YTD Low date	149.8757 USD (2024/01/18)
52 Weeks High date	- USD (-)
52 Weeks Low date	- USD (-)

Recent Research

on underlying	on sector	on market		
Date			Headline	Download
2024/09/11			Global Equity Ratings	
2024/09/05			Global Equity Ratings	
2024/08/12			Global Equity Ratings	
2024/07/24			Global Equity Ratings	
2024/07/12			Global Equity Ratings	