# YARA INTERNATIONAL ASA

ISIN: NO0010208051 WKN: -

### Overview

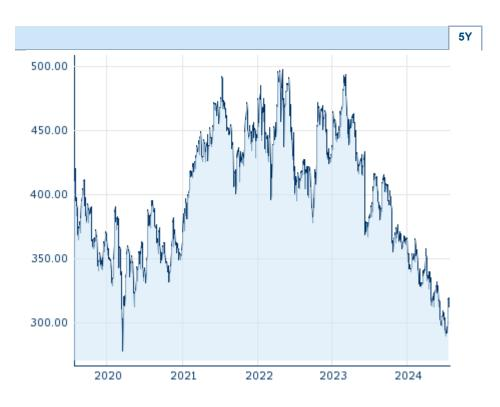
<b>2024/07/29</b> 16:20	0:00	
<b>Price 312.00</b> NOK		
Difference	0	-1.76% (-5.60)

General attributes				
ISIN	NO0010208051			
Symbol	YAR			
Exchange	London Stock Exchange European Trade Reporting			
Currency	NOK			
Sector	Chemical / Pharmaceutical / Health			
Security type	Stock			
Market cap (m)	6,751 EUR			
Benchmark	NORWAY OSLO BORS ALL SHARE(TRG)			

Market data	
Bid (Bid size)	305.70 NOK (7,500)
Ask (Ask size)	318.30 NOK (7,500)
Open	318.85 NOK
High	318.85 NOK
Low	312.00 NOK
Close (prev. day)	317.60 NOK
VWAP	300.50 NOK
Volume (pcs)	-
Trading volume	-
Number of trades	2
Last size	-

<b>Futures and Options</b>	
Related Futures	30
Related Options	-

PDF Downloads	
Company report: YARA	



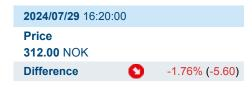
Information about previous performance does not guarantee future performance. **Source:** FactSet

#### **Recent research**

on sector			
Date		Headline	Download
2024/07/24	80 Jan 80 Jan	Global Equity Ratings	
2024/07/12	20 L20 27 FS	Global Equity Ratings	
2024/06/21	80 Jan 80 Jan	Global Equity Ratings	
2024/06/14	20 L20 27 FS	Global Equity Ratings	
2024/05/29	80. J.B. 80. T.B.	Global Equity Ratings	.≛.



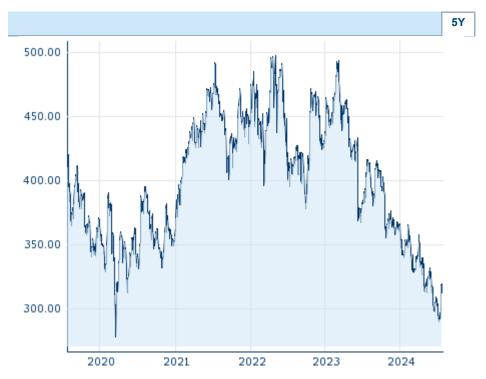
# **Details**



General attri	outes
ISIN	NO0010208051
Symbol	YAR
Exchange	London Stock Exchange European Trade Reporting
Currency	NOK
Sector	Chemical / Pharmaceutical / Health
Security type	Stock
Market cap (m)	6,751 EUR
Benchmark	NORWAY OSLO BORS ALL SHARE(TRG)

Maylest data	
Market data	
Bid (Bid size)	305.70 NOK (7,500)
Ask (Ask size)	318.30 NOK (7,500)
Open	318.85 NOK
High	318.85 NOK
Low	312.00 NOK
Close (prev. day)	317.60 NOK
VWAP	300.50 NOK
Volume (pcs)	-
Trading volume	-
Number of trades	2
Last size	-

Performance and Risk							
6m 1Y 3Y							
Perf (%)	-11.78%	-24.66%	-32.73%				
Perf (abs.)	-41.65	-102.15	-151.80				
Beta	0.69	0.68	0.72				
Volatility	24.07	22.38	27.88				



Information about previous performance does not guarantee future performance.  $\textbf{Source:} \ \ \textbf{FactSet}$ 

Price data	
Trice data	
Ø price 5 days   Ø volume 5 days (pcs.)	316.20 NOK (0)
Ø price 30 days   Ø volume 30 days (pcs.)	303.26 NOK (0)
Ø price 100 days   Ø volume 100 days (pcs.)	320.43 NOK (16,738)
Ø price 250 days   Ø volume 250 days (pcs.)	351.70 NOK (8,244)
YTD High   date	366.50 NOK (2024/01/04)
YTD Low   date	286.75 NOK (2024/07/10)
52 Weeks High   date	416.51 NOK (2023/08/07)
52 Weeks Low   date	286.75 NOK (2024/07/10)

All listings for YARA INTERNATIONAL ASA						
Exchange 🖶	Date	Time	Price	Trading volume (mio.)	Number of trades	
Tradegate	2024/ 07/29	22:26	26.18 EUR	0.22	30	
Stuttgart	2024/ 07/29	15:32	26.39 EUR	0.01	11	
Munich	2024/ 07/29	08:11	26.57 EUR	0.00	2	
London Stock Exchange European Trade Reporting	2024/ 07/29	16:20	312.00 NOK	0.00	2	
Hanover	2024/	08:01	26.69 EUR	0.00	3	



	07/29				
Frankfurt	2024/ 07/29	15:40	26.40 EUR	0.01	1
First North Stockholm	2024/ 07/29	18:00	320.80 NOK	0.12	2
FINRA other OTC Issues	2024/ 07/22	19:47	29.295 USD	0.01	2
Duesseldorf	2024/ 07/29	08:10	26.58 EUR	0.00	2
Berlin	2024/ 07/29	08:08	26.67 EUR	0.00	3



## Company profile

#### **Company Logo**



Knowledge grow

#### **Contact Details**

YARA INTERNATIONAL ASA

\_ \_

Drammensveien 131 - 0277 Oslo

Telefon: +47-24-15-70-00

Fax: + E-mail: -

### **PDF Downloads**

Company report: YARA INTERNATIONAL ASA



Ψ,

Yara International ASA engages in the production, distribution, and sale of fertilizers. It operates through the following segments: Europe, Americas, Africa and Asia, Global Plants and Operational Excellence, Clean Ammonia, and Industrial Solutions. The Europe segment comprises sales, marketing and production within Europe. The Americas segment includes sales, marketing and production within the regional business units of North America, Latin America and Brazil. The Africa and Asia segment focuses on the sales, marketing, distribution and production of fertilizers and industrial products across the Asia-Pacific, Africa and Oceania regions. The Global Plants and Operational Excellence segment operates Yarašs largest, and export oriented, production plants in Porsgrunn and in Sluiskil. The Clean Ammonia segment contains Yarašs ammonia sales and logistics activity that plays a vital role in Yarašs production system. The Industrial Solutions segment provides nitrogen-based solutions and services across a wide range of industries including automotive, construction, waste handling and circular economy, shipping, chemicals, mining and animal feed. The Company was founded in 1905 and is headquartered in Oslo, Norway.

	Members of Management Board	
	Svein Tore Holsether	Chairman of Managing Board
	Chrystel Monthean	Member of Executive Committee
	Fernanda Lopes Larsen	Member of Executive Committee
	Johan Labby	Member of Executive Committee
	Jorge Noval	Member of Executive Committee
	Kristine Ryssdal	Member of Executive Committee
	Magnus Krogh Ankarstrand	Member of Executive Committee
	Monica Andres Enriquez	Member of Executive Committee
	Solveig Hellebust	Member of Executive Committee
	Thor Giaever	Member of Executive Committee
	Johan Labby  Jorge Noval  Kristine Ryssdal  Magnus Krogh Ankarstrand  Monica Andres Enriquez  Solveig Hellebust	Member of Executive Committee  Member of Executive

Board of directo	ors	
Trond Berger	Chairman of Supervisory Board	
Jannicke Hilland	Member of Supervisory Board	
Tove Feld	Member of Supervisory Board	
Eva Safrine Aspvik	Member of Supervisory Board	
Geir Olav Sundbø	Member of Supervisory Board	
Harald Thorstein	Member of Supervisory Board	
John Thuestad	Member of Supervisory Board	
Ragnhild Høimyr	Member of Supervisory Board	
Rune Asle Bratteberg	Member of Supervisory Board	
Therese Log Bergjord	Member of Supervisory Board	
Tina Lawton	Member of Supervisory Board	

