

NETFLIX INC. FUTURE (NTFF) - EUX/202512

2024/07/26 18:35:38

Price
679.4382 USDDifference  -0.62% (-4.26)

General attributes

Symbol	NTFFZ25
Exchange	Eurex
Currency	USD
Security type	Future
Underlying	NETFLIX INC
Maturity	12-2025
Contract size	100

Market data

Bid (Bid size)	- USD (-)
Ask (Ask size)	- USD (-)
Open	679.4382 USD
High	679.4382 USD
Low	679.4382 USD
Close (prev. day)	683.7026 USD
Underlying	NETFLIX INC
Underlying price (date)	631.37 (24/07/26)
Settlement price (date)	679.44 (24/07/26)
Open Interest	0

Performance and Risk

	6m	1Y	3Y
Perf (%)	+8.05%	+44.84%	-
Perf (abs.)	+50.64	+210.33	-
Beta	-	-	-
Volatility	25.37	32.71	-

Futures and Options

Related Futures	-
Related Options	-

5Y











Information about previous performance does not guarantee future performance.
Source: FactSet

Price data

Ø price 5 days Ø volume 5 days (pcs.)	686.6009 USD (0)
Ø price 30 days Ø volume 30 days (pcs.)	716.1212 USD (0)
Ø price 100 days Ø volume 100 days (pcs.)	683.8122 USD (0)
Ø price 250 days Ø volume 250 days (pcs.)	581.1901 USD (0)
YTD High date	748.5267 USD (2024/07/05)
YTD Low date	513.9756 USD (2024/01/03)
52 Weeks High date	748.5267 USD (2024/07/05)
52 Weeks Low date	167.5835 USD (2023/12/14)

Recent Research

on underlying	on sector	on market	
Date		Headline	Download
2024/07/24		Global Equity Ratings	
2024/07/12		Global Equity Ratings	
2024/06/21		Global Equity Ratings	
2024/06/14		Global Equity Ratings	
2024/05/29		Global Equity Ratings	