

LYONDELLBASELL INDUSTRIES NV

ISIN: NL0009434992      WKN: N53745100

Overview

2024/08/15 22:00:02		
Price	97.44 USD	
Difference		1.30% (1.25)

General attributes	
ISIN	NL0009434992
Symbol	LYB
Exchange	NYSE
Currency	USD
Sector	Chemical / Pharmaceutical / Health
Security type	Stock
Market cap (m)	28,869 EUR
Benchmark	FTSE 100

Market data	
Bid (Bid size)	89.00 USD (100)
Ask (Ask size)	107.00 USD (100)
Open	97.50 USD
High	98.47 USD
Low	97.17 USD
Close (prev. day)	96.19 USD
VWAP	97.551255 USD
Volume (pcs)	1,074,166
Trading volume	104,828,319.10
Number of trades	20,575
Last size	-










Futures and Options	
Related Futures	-
Related Options	-

PDF Downloads	
Company report: LYONDELLBASELL INDUSTRIES NV	




Information about previous performance does not guarantee future performance.  
Source: FactSet

Recent research

on sector			
Date		Headline	Download
2024/08/12		Global Equity Ratings	
2024/07/24		Global Equity Ratings	
2024/07/12		Global Equity Ratings	
2024/06/21		Global Equity Ratings	
2024/06/14		Global Equity Ratings	

Details

2024/08/15 22:00:02		
Price	97.44 USD	
Difference		1.30% (1.25)

General attributes	
ISIN	NL0009434992
Symbol	LYB
Exchange	NYSE
Currency	USD
Sector	Chemical / Pharmaceutical / Health
Security type	Stock
Market cap (m)	28,869 EUR
Benchmark	FTSE 100

Market data	
Bid (Bid size)	89.00 USD (100)
Ask (Ask size)	107.00 USD (100)
Open	97.50 USD
High	98.47 USD
Low	97.17 USD
Close (prev. day)	96.19 USD
VWAP	97.551255 USD
Volume (pcs)	1,074,166
Trading volume	104,828,319.10
Number of trades	20,575
Last size	-

Performance and Risk			
	6m	1Y	3Y
Perf (%)	-0.03%	+1.12%	-7.26%
Perf (abs.)	-0.03	+1.08	-7.63
Beta	0.45	0.47	0.97
Volatility	19.76	19.11	27.59



Information about previous performance does not guarantee future performance.  
Source: FactSet

Price data	
Ø price 5 days   Ø volume 5 days (pcs.)	96.57 USD (1,067,365)
Ø price 30 days   Ø volume 30 days (pcs.)	96.10 USD (1,406,173)
Ø price 100 days   Ø volume 100 days (pcs.)	98.25 USD (1,608,454)
Ø price 250 days   Ø volume 250 days (pcs.)	96.71 USD (1,801,815)
YTD High   date	107.02 USD (2024/05/08)
YTD Low   date	91.41 USD (2024/08/05)
52 Weeks High   date	107.02 USD (2024/05/08)
52 Weeks Low   date	88.46 USD (2023/10/27)

All listings for LYONDELLBASELL INDUSTRIES NV					
Exchange 	Date	Time	Price	Trading volume (mio.)	Number of trades
Tradegate	2024/08/16	08:00	89.14 EUR	0.00	1
Stuttgart	2024/08/16	08:04	88.48 EUR	0.00	1
NYSE	2024/08/15	22:00	97.44 USD	104.83	20,575
Munich	2024/08/16	08:08	88.48 EUR	0.00	1
London Stock	2023/11/	15:30	91.15 USD	0.00	1

Exchange	07					
Frankfurt	2024/08/16	08:08	88.40	EUR	0.00	1
Duesseldorf	2024/08/16	09:31	88.26	EUR	0.00	2
Berlin	2024/08/16	08:08	88.48	EUR	0.00	1

## Company profile

### Company Logo



### Contact Details

LYONDELLBASELL INDUSTRIES NV

- -

One Vine Street, 4th Floor - W1J 0AH  
London

Telefon: +44-20-7220-2600

Fax: +44-1908-360-036

E-mail: -

### PDF Downloads

Company report: LYONDELLBASELL  
INDUSTRIES NV



### Company Profile

LyondellBasell Industries NV engages in the refinery and production of plastic resins and other chemicals. It operates through the following segments: Olefins and Polyolefins-Americas; Olefins and Polyolefins-Europe, Asia, International; Intermediates and Derivatives; Advanced Polymer Solutions; Refining; and Technology. The Olefins and Polyolefins-Americas segment produces and markets olefins and co-products, polyethylene and polypropylene. The Olefins and Polyolefins-Europe, Asia, International segment also offers olefins and polyolefins. The Intermediates and Derivatives segment includes propylene oxide and its derivatives; oxyfuels and related products; and intermediate chemicals. The Advanced Polymer Solutions segment produces and markets compounding and solutions, such as polypropylene compounds, engineered plastics, masterbatches, colors and powders, engineered composites, and advanced polymers. The Refining segment refines heavy, high-sulfur crude oil and other crude oils of varied types and sources. The Technology segment develops chemical and polyolefin process technologies and manufactures and sells polyolefin catalysts. The company was founded in December 2007 and is headquartered in London, the United Kingdom.

### Members of Management Board

Peter Vanacker	Chairman of Managing Board
Jim Seward	Member of Executive Committee
Michael McMurray	Member of Executive Committee

### Board of directors

Jacques Aigrain	Chairman of Supervisory Board
Albert Manifold	Member of Supervisory Board
Anthony Chase	Member of Supervisory Board
Bridget Karlin	Member of Supervisory Board
Claire Farley	Member of Supervisory Board
Lincoln Benet	Member of Supervisory Board
Michael Hanley	Member of Supervisory Board
Rita Griffin	Member of Supervisory Board
Robert Dudley	Member of Supervisory Board
Robin Buchanan	Member of Supervisory Board
Virginia Kamsky	Member of Supervisory Board