CHINA CONSTRUCTION BANK CORP HONG KONG

ISIN: CNE1000002H1 WKN: -

Overview

2024/08/30 17:32	2:18	
Price 0.634 EUR		
Difference	0	-2.61% (-0.02)

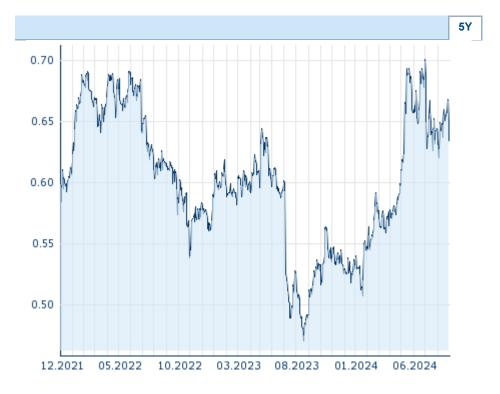
General attr	ibutes
ISIN	CNE1000002H1
Symbol	939
Exchange	Vienna Stock Exchange
Currency	EUR
Sector	Financial
Security type	Stock
Market cap (m)	153,600 EUR
Benchmark	MSCI WORLD INDEX (STRD, UHD)

Market data	
Bid (Bid size)	0.621 EUR (14,761)
Ask (Ask size)	0.647 EUR (14,761)
Open	0.638 EUR
High	0.648 EUR
Low	0.634 EUR
Close (prev. day)	0.651 EUR
VWAP	0.00 EUR
Volume (pcs)	0
Trading volume	0.00
Number of trades	5
Last size	0

Futures and Options	
Related Futures	-
Related Options	_

PDF Downloads

Company report: CHINA CONSTRUCTION BANK CORP HONG KONG



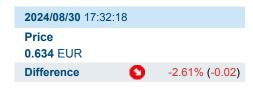
Information about previous performance does not guarantee future performance. **Source:** FactSet

Recent research

on instrument	on sector		
Date		Headline	Download
2024/08/12	80. 526 821 100	Global Equity Ratings	
2024/07/24	60. 126 221 120	Global Equity Ratings	
2024/07/12	801 526 824 128	Global Equity Ratings	
2024/06/21	60. 126 221 120	Global Equity Ratings	
2024/06/14	80. 128 201 100	Global Equity Ratings	



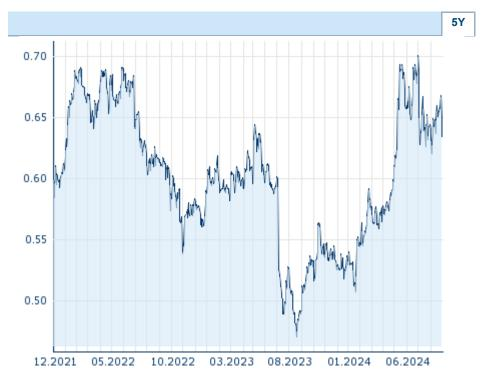
Details



General attr	ibutes
ISIN	CNE1000002H1
Symbol	939
Exchange	Vienna Stock Exchange
Currency	EUR
Sector	Financial
Security type	Stock
Market cap (m)	153,600 EUR
Benchmark	MSCI WORLD INDEX (STRD, UHD)

Market data	
Bid (Bid size)	0.621 EUR (14,761)
Ask (Ask size)	0.647 EUR (14,761)
Open	0.638 EUR
High	0.648 EUR
Low	0.634 EUR
Close (prev. day)	0.651 EUR
VWAP	0.00 EUR
Volume (pcs)	0
Trading volume	0.00
Number of trades	5
Last size	0

Performance and Risk				
	6m	1Y	3Y	
Perf (%)	+9.78%	+29.39%	-	
Perf (abs.)	+0.06	+0.14	-	
Beta	0.38	0.40	0.22	
Volatility	24.56	22.32	_	



Information about previous performance does not guarantee future performance. **Source:** FactSet

Price data	
Ø price 5 days Ø volume 5 days (pcs.)	0.656 EUR (0)
Ø price 30 days Ø volume 30 days (pcs.)	0.646 EUR (0)
Ø price 100 days Ø volume 100 days (pcs.)	0.648 EUR (0)
Ø price 250 days Ø volume 250 days (pcs.)	0.586 EUR (0)
YTD High date	0.704 EUR (2024/07/02)
YTD Low date	0.508 EUR (2024/01/22)
52 Weeks High date	0.704 EUR (2024/07/02)
52 Weeks Low date	0.490 EUR (2023/08/31)

Arbitrage views					
Exchange 🖨	Date	Time	Price	Trading volume (mio.)	Number of trades
Vienna Stock Exchange	2024/08/ 30	17:32	0.634 EUR	0.00	5
Tradegate	2024/08/ 30	22:26	0.632 EUR	0.18	20
Stuttgart	2024/08/ 30	08:10	0.6376 EUR	0.00	3
Munich	2024/08/ 30	08:14	0.6535 EUR	0.00	1
Hong Kong Stock	2024/08/	10:08	5.52 HKD	-	-



Exchange	30				
Hanover	2024/08/ 30	17:25	0.63 EUR	0.00	4
Hamburg	2024/08/ 30	17:25	0.6145 EUR	0.00	4
Frankfurt	2024/08/ 30	14:04	0.652 EUR	0.00	3
FINRA other OTC Issues	2024/08/ 29	18:44	0.7158 USD	0.00	1
Duesseldorf	2024/08/ 30	19:30	0.6135 EUR	0.00	7
Berlin	2024/08/ 30	80:80	0.6365 EUR	0.00	3



Company profile

Company Logo



Contact Details

CHINA CONSTRUCTION BANK CORP.

- -

No. 25 Financial Street, Xicheng District - 100033 Beijing

Telefon: +86-10-6621-5533 Fax: +86-10-6621-8888 E-mail: ir@ccb.com

PDF Downloads

Company report: CHINA
CONSTRUCTION BANK CORP HONG
KONG

Œ.

Company Profile

China Construction Bank Corp. engages in the provision of corporate and personal banking services. It operates through the following business segments: Corporate Banking, Personal Banking, Treasury Business, and Others. The Corporate Banking segment provides a range of financial products and services to corporations, government agencies, and financial institutions, which comprises of corporate loans, trade financing, deposit taking, and wealth management services, agency services, financial consulting, and advisory services, cash management services, remittance and settlement services, custody services, and guarantee services. The Personal Banking segment includes personal loans, deposit taking and wealth management services, card business, remittance services, and agency services to individual customers. The Treasury segment represents inter-bank money market transactions, repurchase and resale transactions, investments in debt securities, and trade of derivatives and foreign currency. The Others segment refers to equity investments and revenues, results, assets and liabilities of overseas branches and subsidiaries. The company was founded in October 1954 and is headquartered in Beijing, China.

Members of	Management Board
Bing Wang	Member of Executive Committee
Jianjiang Li	Member of Executive Committee
Jinliang Zhang	Member of Executive Committee
Liurong Sheng	Member of Executive Committee
Min Li	Member of Executive Committee
Panshi Jin	Member of Executive Committee
Yun Li	Member of Executive Committee
Zhihong Ji	Member of Executive Committee

Board of directors	
Jin Liang Zhang	Chairman of Supervisory Board
Hong Lin	Member of Supervisory Board
Kam Chung Leung	Member of Supervisory Board
Sheng Lin Ben	Member of Supervisory Board
Xi Jun Zhao	Member of Supervisory Board
Yang Xia	Member of Supervisory Board
Zhi Hong Ji	Member of Supervisory Board
Zhi Jun Lin	Member of Supervisory Board
James Sassoon	Member of Supervisory Board
Bo Tian	Member of Supervisory Board
Fang Liu	Member of Supervisory Board
Graeme Wheeler	Member of Supervisory Board
Huan Liu	Member of Supervisory Board
Jun Liu	Member of Supervisory Board
Lu Li	Member of Supervisory Board
Michel Madelain	Member of Supervisory Board
William Coen	Member of Supervisory Board
Yi Zhang	Member of Supervisory



Board

