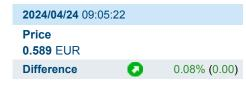
CHINA CONSTRUCTION BANK CORP HONG KONG ISIN: CNE1000002H1 WKN: -

Overview



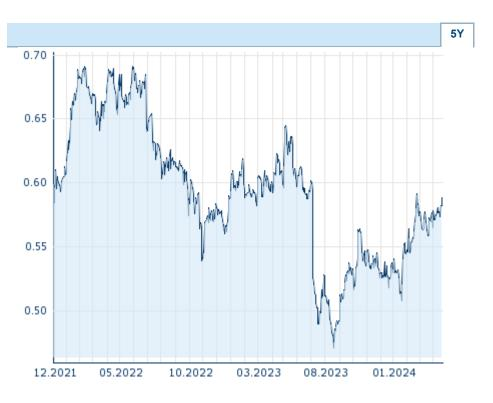
General attr	ibutes
ISIN	CNE1000002H1
Symbol	939
Exchange	Vienna Stock Exchange
Currency	EUR
Sector	Financial
Security type	Stock
Market cap (m)	141,369 EUR
Benchmark	MSCI WORLD INDEX (STRD, UHD)

Market data	
Bid (Bid size)	0.576 EUR (17,347)
Ask (Ask size)	0.601 EUR (17,347)
Open	0.589 EUR
High	0.589 EUR
Low	0.589 EUR
Close (prev. day)	0.5885 EUR
VWAP	0.00 EUR
Volume (pcs)	0
Trading volume	0.00
Number of trades	1
Last size	0

Futures and Options
Related Futures
Related Options

PDF Downloads

Company report: CHINA CONSTRUCTION BANK CORP HONG KONG



Information about previous performance does not guarantee future performance. **Source:** FactSet

Recent research

+

on instrument	on sector		
Date		Headline	Download
2024/04/03	80. 88 81 108	Global Equity Ratings	
2024/03/13	80. L28 821 198	Global Equity Ratings	
2024/02/22	80. 80 80 100	Global Equity Ratings	. .
2024/02/14	80. L20 871 198	Global Equity Ratings	
2024/01/23	201 - 102 201 - 102	Global Equity Ratings	٠.



Details

2024/04/24 09:05:22 Price

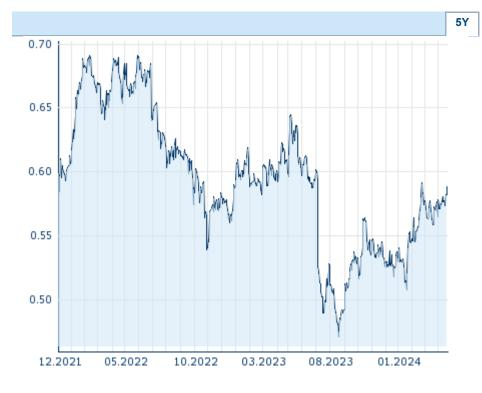
0.589 EUR Difference

0.08% (0.00)

General attributes		
ISIN	CNE1000002H1	
Symbol	939	
Exchange	Vienna Stock Exchange	
Currency	EUR	
Sector	Financial	
Security type	Stock	
Market cap (m)	141,369 EUR	
Benchmark	MSCI WORLD INDEX (STRD, UHD)	

Market data	
Bid (Bid size)	0.576 EUR (17,347)
Ask (Ask size)	0.601 EUR (17,347)
Open	0.589 EUR
High	0.589 EUR
Low	0.589 EUR
Close (prev. day)	0.5885 EUR
VWAP	0.00 EUR
Volume (pcs)	0
Trading volume	0.00
Number of trades	1
Last size	0

Performance and Risk				
	6m	1Y	3Y	
Perf (%)	+9.18%	-4.31%	-	
Perf (abs.)	+0.05	-0.03	-	
Beta	0.26	0.58	0.20	
Volatility	18.06	22.74	-	



Information about previous performance does not guarantee future performance. **Source:** FactSet

Price data	
Ø price 5 days Ø volume 5 days (pcs.)	0.582 EUR (0)
Ø price 30 days Ø volume 30 days (pcs.)	0.573 EUR (0)
Ø price 100 days Ø volume 100 days (pcs.)	0.552 EUR (0)
Ø price 250 days Ø volume 250 days (pcs.)	0.550 EUR (1)
YTD High date	0.592 EUR (2024/02/23)
YTD Low date	0.508 EUR (2024/01/22)
52 Weeks High date	0.645 EUR (2023/05/09)
52 Weeks Low date	0.471 EUR (2023/08/21)

Arbitrage views					
Exchange 🖨	Date	Time	Price	Trading volume (mio.)	Number of trades
Vienna Stock Exchange	2024/04/ 24	09:05	0.589 EUR	0.00	1
Tradegate	2024/04/ 23	22:26	0.588 EUR	0.01	8
Stuttgart	2024/04/ 24	08:17	0.5817 EUR	0.00	1
Munich	2024/04/ 24	08:12	0.578 EUR	0.00	1
Hong Kong Stock	2024/04/	10:08	4.93 HKD	-	-



Exchange	24				
Hanover	2024/04/ 24	08:03	0.5751 EUR	0.00	1
Hamburg	2024/04/ 24	08:01	0.5751 EUR	0.00	1
Frankfurt	2024/04/ 24	08:20	0.5754 EUR	0.00	1
FINRA other OTC Issues	2024/04/ 23	21:24	0.60 USD	0.02	6
Duesseldorf	2024/04/ 24	09:30	0.5762 EUR	0.00	2
Berlin	2024/04/ 24	08:08	0.5753 EUR	0.00	1



Company profile

Company Logo



Contact Details

CHINA CONSTRUCTION BANK CORP.

- -

No. 25 Financial Street, Xicheng District -100033 Beijing Telefon: +86-10-6621-5533 Fax: +86-10-6621-8888

E-mail: ir@ccb.com

PDF Downloads

Company report: CHINA CONSTRUCTION BANK CORP HONG KONG

÷

Company Profile

China Construction Bank Corp. engages in the provision of corporate and personal banking services. It operates through the following business segments: Corporate Banking, Personal Banking, Treasury Business, and Others. The Corporate Banking segment provides a range of financial products and services to corporations, government agencies, and financial institutions, which comprises of corporate loans, trade financing, deposit taking, and wealth management services, agency services, financial consulting, and advisory services, cash management services, remittance and settlement services, custody services, and guarantee services. The Personal Banking segment includes personal loans, deposit taking and wealth management services, card business, remittance services, and agency services to individual customers. The Treasury segment represents inter-bank money market transactions, repurchase and resale transactions, investments in debt securities, and trade of derivatives and foreign currency. The Others segment refers to equity investments and revenues, results, assets and liabilities of overseas branches and subsidiaries. The company was founded in October 1954 and is headquartered in Beijing, China.

Board of direct

Members of	Management Board
Bing Wang	Member of Executive Committee
Changmiao Hu	Member of Executive Committee
Jinliang Zhang	Member of Executive Committee
Liurong Sheng	Member of Executive Committee
Min Li	Member of Executive Committee
Panshi Jin	Member of Executive Committee
Yong Cui	Member of Executive Committee
Yun Li	Member of Executive Committee
Zhihong Ji	Member of Executive Committee

Board of directors			
Jin Liang Zhang	Chairman of Supervisory Board		
Hong Lin	Member of Supervisory Board		
Kam Chung Leung	Member of Supervisory Board		
Sheng Lin Ben	Member of Supervisory Board		
Xi Jun Zhao	Member of Supervisory Board		
Yang Xia	Member of Supervisory Board		
Zhi Hong Ji	Member of Supervisory Board		
James Sassoon	Member of Supervisory Board		
Bo Tian	Member of Supervisory Board		
Fang Liu	Member of Supervisory Board		
Graeme Wheeler	Member of Supervisory Board		
Huan Liu	Member of Supervisory Board		
Jun Liu	Member of Supervisory Board		
Kenneth Chung	Member of Supervisory Board		
Lu Li	Member of Supervisory Board		
Michel Madelain	Member of Supervisory Board		
Min Shao	Member of Supervisory Board		
William Coen	Member of Supervisory		



Board

