

# HOLCIM LTD. FUTURE (HOLI) - EUX/202412

2024/07/26 18:35:23

Price  
**84.0164** CHF

Difference  0.36% (0.30)

### General attributes

Symbol	HOLIZ24
Exchange	Eurex
Currency	CHF
Security type	Future
Underlying	HOLCIM LTD.
Maturity	12-2024
Contract size	100

### Market data

Bid (Bid size)	- CHF (-)
Ask (Ask size)	- CHF (-)
Open	84.0164 CHF
High	84.0164 CHF
Low	84.0164 CHF
Close (prev. day)	83.7159 CHF
Underlying	HOLCIM LTD.
Underlying price (date)	83.64 (24/07/26)
Settlement price (date)	84.02 (24/07/26)
Open Interest	0

### Performance and Risk

	6m	1Y	3Y
Perf (%)	+34.24%	+42.71%	-
Perf (abs.)	+21.43	+25.15	-
Beta	-	-	-
Volatility	17.47	17.63	-

### Futures and Options

Related Futures	-
Related Options	-

5Y












Information about previous performance does not guarantee future performance.  
Source: FactSet

### Price data

Ø price 5 days   Ø volume 5 days (pcs.)	84.4450 CHF (0)
Ø price 30 days   Ø volume 30 days (pcs.)	81.9271 CHF (0)
Ø price 100 days   Ø volume 100 days (pcs.)	79.0751 CHF (0)
Ø price 250 days   Ø volume 250 days (pcs.)	68.1030 CHF (0)
YTD High   date	85.6229 CHF (2024/07/23)
YTD Low   date	61.6673 CHF (2024/01/23)
52 Weeks High   date	85.6229 CHF (2024/07/23)
52 Weeks Low   date	53.5945 CHF (2023/10/20)

### Recent Research

on sector		on market	
Date		Headline	Download
2024/07/24		Global Equity Ratings	
2024/07/12		Global Equity Ratings	
2024/06/21		Global Equity Ratings	
2024/06/14		Global Equity Ratings	
2024/05/29		Global Equity Ratings	