# AIR PRODUCTS & CHEMICALS INC

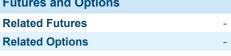
ISIN: US0091581068 WKN: 009158106

### Overview

<b>2024/04/23</b> 08:0	0:29	
<b>Price 219.50</b> EUR		
Difference	0	0.69% (1.50)

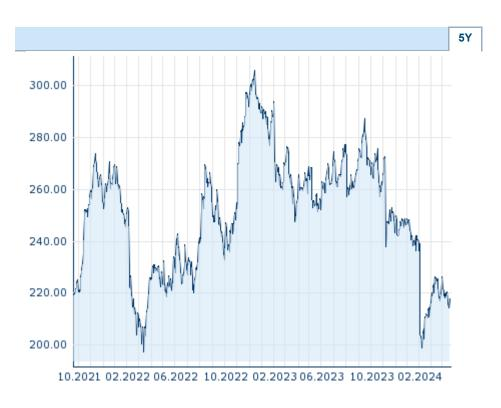
General attrib	outes
ISIN	US0091581068
Symbol	APD
Exchange	Hanover
Currency	EUR
Sector	Chemical / Pharmaceutical / Health
Security type	Stock
Market cap (m)	48,905 EUR
Benchmark	S&P 500

Market data	
Bid (Bid size)	220.40 EUR (50)
Ask (Ask size)	221.20 EUR (50)
Open	219.50 EUR
High	219.50 EUR
Low	219.50 EUR
Close (prev. day)	218.00 EUR
VWAP	-
Volume (pcs)	0
Trading volume	0.00
Number of trades	1
Last size	0
<b>Futures and Options</b>	



#### **PDF Downloads**

Company report: AIR PRODUCTS & LEMICALS INC



Information about previous performance does not guarantee future performance. **Source:** FactSet

#### **Recent research**

on sector on mark	et		
Date		Headline	Download
2024/04/03	80 J# 87 198	Global Equity Ratings	
2024/03/13	80 JW 87 JW	Global Equity Ratings	
2024/02/22	80   186 82   186	Global Equity Ratings	
2024/02/14	80 JW 87 JW	Global Equity Ratings	
2024/01/23	85 J./2 27 J./8	Global Equity Ratings	



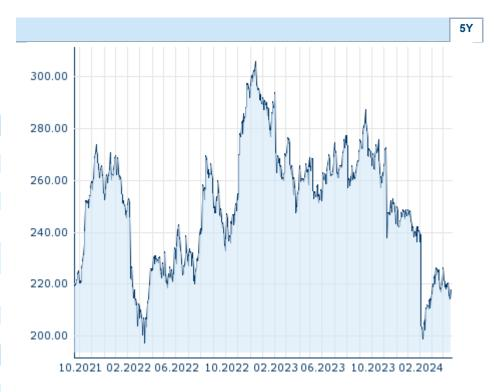
# **Details**

<b>2024/04/23</b> 08:00	):29	
Price		
<b>219.50</b> EUR		
Difference	0	0.69% (1.50)

General attrib	outes
ISIN	US0091581068
Symbol	APD
Exchange	Hanover
Currency	EUR
Sector	Chemical / Pharmaceutical / Health
Security type	Stock
Market cap (m)	48,905 EUR
Benchmark	S&P 500

Market data	
Bid (Bid size)	220.40 EUR (50)
Ask (Ask size)	221.20 EUR (50)
Open	219.50 EUR
High	219.50 EUR
Low	219.50 EUR
Close (prev. day)	218.00 EUR
VWAP	-
Volume (pcs)	0
Trading volume	0.00
Number of trades	1
Last size	0

Performance and Risk				
	6m	1Y	3Y	
Perf (%)	-17.61%	-18.17%	-	
Perf (abs.)	-46.60	-48.40	-	
Beta	0.76	0.85	0.79	
Volatility	34.47	28.29	-	



Information about previous performance does not guarantee future performance.  $\textbf{Source:} \ \ \textbf{FactSet}$ 

Price data	
Ø price 5 days   Ø volume 5 days (pcs.)	215.92 EUR (2)
Ø price 30 days   Ø volume 30 days (pcs.)	220.55 EUR (7)
Ø price 100 days   Ø volume 100 days (pcs.)	228.99 EUR (3)
Ø price 250 days   Ø volume 250 days (pcs.)	250.15 EUR (3)
YTD High   date	248.80 EUR (2024/01/03)
YTD Low   date	199.05 EUR (2024/02/08)
52 Weeks High   date	287.50 EUR (2023/09/15)
52 Weeks Low   date	199.05 EUR (2024/02/08)

All listings for AIR PRODUCTS & CHEMICALS INC					
Exchange 🛊	Date	Time	Price	Trading volume (mio.)	Number of trades
Xetra	2024/ 04/23	15:00	220.10 EUR	0.01	5
Vienna Stock Exchange	2024/ 04/23	09:05	220.30 EUR	0.00	1
Tradegate	2024/ 04/23	14:41	221.20 EUR	0.05	13
Stuttgart	2024/ 04/23	08:04	219.60 EUR	0.00	1
NYSE	2024/	22:00	234.36 USD	370.31	32,919



	04/22				
Munich	2024/ 04/23	08:04	219.50 EUR	0.00	1
London Stock Exchange	2024/ 04/11	17:25	236.40 USD	0.00	1
Hanover	2024/ 04/23	08:00	219.50 EUR	0.00	1
Frankfurt	2024/ 04/23	14:47	221.10 EUR	0.02	4
Euronext Milan MTF Trading After Hours	2024/ 01/25	20:21	242.30 EUR	0.00	1
Euronext Milan MTF Global Equity Market	2024/ 04/22	17:44	216.50 EUR	0.01	2
Duesseldorf	2024/ 04/23	12:31	220.30 EUR	0.00	3
Berlin	2024/ 04/23	08:08	219.60 EUR	0.00	1



## Company profile

#### **Company Logo**



#### **Contact Details**

AIR PRODUCTS & CHEMICALS INC.

- -

1940 Air Products Boulevard - 18106-5500 Allentown

Telefon: +1-610-481-4911

Fax: +

E-mail: info@airproducts.com

#### **PDF Downloads**

Company report: AIR PRODUCTS & CHEMICALS INC

æ,

# Company Profile Air Products & Che

Air Products & Chemicals, Inc. engages in the manufacture and distribution of atmospheric gases. It operates through the following segments: Americas, Asia, Europe, Middle East and India, and Corporate and Other. The Americas, Asia, Europe, and Middle East and India segments focuses on producing and selling gases to customers, including those in refining, chemicals, metals, electronics, manufacturing, medical, and food industries. The Corporate and Other segment is involved in sales of cryogenic and gas processing equipment for air separation that is sold worldwide to customers in a variety of industries, including chemical and petrochemical manufacturing, oil and gas recovery and processing, and steel and primary metals processing. The company was founded by Leonard Parker Pool on September 30, 1940 and is headquartered in Allentown, PA.

#### **Members of Management Board**

Wellibers of Wallagement Board			
Charles Cogut	Member of Board of Directors		
Edward Monser	Member of Board of Directors		
Hing Yuen Ho	Member of Board of Directors		
Jessica Graziano	Member of Board of Directors		
Lisa Davis	Member of Board of Directors		
Matthew Paull	Member of Board of Directors		
Tonit Calaway	Member of Board of Directors		
Wayne Smith	Member of Board of Directors		
Seifi Ghasemi	Chairman of Managing Board		
Samir J. Serhan	Member of Executive Committee		
Brian Galovich	Member of Executive Committee		
Francesco Maione	Member of Executive Committee		
Ivo Bols	Member of Executive Committee		
Melissa Schaeffer	Member of Executive Committee		
Sean D. Major	Member of Executive Committee		
Victoria Brifo	Member of Executive Committee		
Wilbur W. Mok	Member of Executive Committee		

