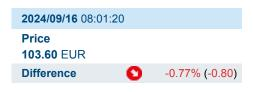
## MERCK & CO. INC.

ISIN: **US58933Y1055** WKN: **58933Y105** 

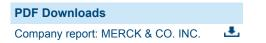
## Overview

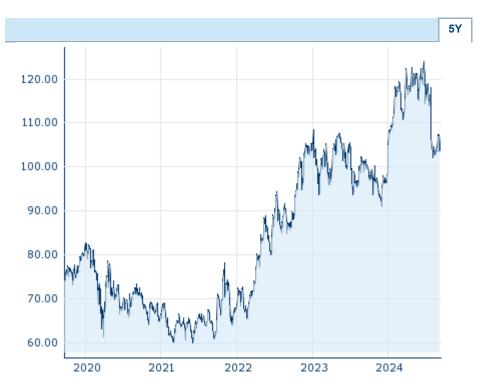


General attributes				
ISIN	US58933Y1055			
Symbol	MRK			
Exchange	Hanover			
Currency	EUR			
Sector	Chemical / Pharmaceutical / Health			
Security type	Stock			
Market cap (m)	264,878 EUR			
Benchmark	S&P 500			

Market data	
Bid (Bid size)	103.80 EUR (155)
Ask (Ask size)	104.40 EUR (154)
Open	103.60 EUR
High	103.60 EUR
Low	103.60 EUR
Close (prev. day)	104.40 EUR
VWAP	-
Volume (pcs)	0
Trading volume	0.00
Number of trades	1
Last size	0

Futures and Options	
Related Futures	15
Related Options	-





Information about previous performance does not guarantee future performance. **Source:** FactSet

#### **Recent research**

on instrument	on sector	on market	
Date		Headline	Download
2024/09/11	801 126 821 128	Global Equity Ratings	
2024/09/05	60. L66 601 150	Global Equity Ratings	
2024/08/12	801 128 821 138	Global Equity Ratings	
2024/07/24	60. L66 601 150	Global Equity Ratings	
2024/07/12	801   100 801   100	Global Equity Ratings	



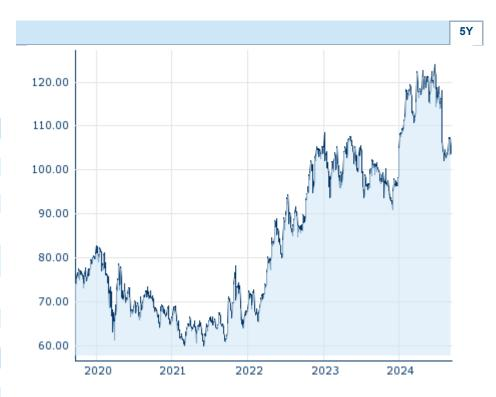
# **Details**

<b>2024/09/16</b> 08:01	1:20	
Price		
103.60 EUR		
Difference	0	-0.77% (-0.80)

General attributes			
ISIN	US58933Y1055		
Symbol	MRK		
Exchange	Hanover		
Currency	EUR		
Sector	Chemical / Pharmaceutical / Health		
Security type	Stock		
Market cap (m)	264,878 EUR		
Benchmark	S&P 500		

Market data	
Bid (Bid size)	103.80 EUR (155)
Ask (Ask size)	104.40 EUR (154)
Open	103.60 EUR
High	103.60 EUR
Low	103.60 EUR
Close (prev. day)	104.40 EUR
VWAP	-
Volume (pcs)	0
Trading volume	0.00
Number of trades	1
Last size	0

Performance and Risk						
	6m 1Y 3Y					
Perf (%)	-6.79%	+3.16%	+68.22%			
Perf (abs.)	-7.60	+3.20	+42.34			
Beta	-	-	-			
Volatility	25.28	22.03	24.29			



Information about previous performance does not guarantee future performance.  $\textbf{Source:} \ \ \textbf{FactSet}$ 

Price data	
Ø price 5 days   Ø volume 5 days (pcs.)	104.32 EUR (0)
Ø price 30 days   Ø volume 30 days (pcs.)	104.31 EUR (0)
Ø price 100 days   Ø volume 100 days (pcs.)	114.03 EUR (2)
Ø price 250 days   Ø volume 250 days (pcs.)	109.27 EUR (1)
YTD High   date	124.00 EUR (2024/06/26)
YTD Low   date	98.40 EUR (2024/01/02)
52 Weeks High   date	124.00 EUR (2024/06/26)
52 Weeks Low   date	91.00 EUR (2023/11/29)

All listings for MERCK & CO. INC.					
Exchange 🛊	Date	Time	Price	Trading volume (mio.)	Number of trades
Xetra	2024/ 09/16	13:13	104.00 EUR	0.09	16
Vienna Stock Exchange	2024/ 09/16	13:00	104.20 EUR	0.00	3
Tradegate	2024/ 09/16	12:45	103.80 EUR	0.11	20
Stuttgart	2024/ 09/16	08:12	103.60 EUR	0.00	1
SIX Swiss Exchange	2022/	17:36	400.00 CHF	0.00	1



	12/05				
SIX Swiss Exchange	2020/ 02/03	17:36	75.00 USD	0.00	1
NYSE	2024/ 09/13	22:00	115.86 USD	776.45	89,240
Munich	2024/ 09/16	08:00	103.60 EUR	0.00	1
London Stock Exchange	2024/ 09/13	17:35	119.20 USD	0.00	3
Hanover	2024/ 09/16	08:01	103.60 EUR	0.00	1
Hamburg	2024/ 09/16	08:01	103.60 EUR	0.00	1
Frankfurt	2024/ 09/16	08:44	104.00 EUR	0.00	2
Euronext Milan MTF Trading After Hours	2024/ 07/30	18:00	105.80 EUR	0.01	2
Euronext Milan MTF Global Equity Market	2024/ 09/16	11:57	104.60 EUR	0.01	2
Duesseldorf	2024/ 09/16	12:30	103.60 EUR	0.00	3
Berlin	2024/ 09/16	13:14	104.00 EUR	0.00	6



## Company profile

#### **Company Logo**



### **Contact Details**

MERCK & CO. INC.

- -

126 East Lincoln Avenue - 07065 Rahway

Telefon: +1-908-740-4000

Fax: +

E-mail: -

#### **PDF Downloads**

Company report: MERCK & CO. INC.

Ł



Merck & Co., Inc. is a health care company, which engages in the provision of health solutions through its prescription medicines, vaccines, biologic therapies, animal health, and consumer care products. It operates through the following segments: Pharmaceutical, Animal Health, and Other. The Pharmaceutical segment includes human health pharmaceutical and vaccine products. The Animal Health segment discovers, develops, manufactures, and markets animal health products, such as pharmaceutical and vaccine products, for the prevention, treatment and control of disease in livestock, and companion animal species. The Other segment consists of sales for the non-reportable segments of healthcare services. The company was founded in 1891 and is headquartered in Rahway, N.I.

<b>Members of Manage</b>	ement Board
--------------------------	-------------

	3
Christine Seidman	Member of Board of Directors
Paul Rothman	Member of Board of Directors
Risa Lavizzo- Mourey	Member of Board of Directors
Stephen Mayo	Member of Board of Directors
Douglas Baker	Member of Board of Directors
Inge Thulin	Member of Board of Directors
Kathy Warden	Member of Board of Directors
Mary Coe	Member of Board of Directors
Pamela Craig	Member of Board of Directors
Patricia Russo	Member of Board of Directors
Thomas Glocer	Member of Board of Directors
Robert M. Davis	Chairman of Managing Board
Caroline Litchfield	Member of Executive Committee
Chirfi Guindo	Member of Executive Committee
Cristal N. Downing	Member of Executive Committee
Dave Williams	Member of Executive Committee
Dean Y. Li	Member of Executive Committee
Jannie Oosthuizen	Member of Executive Committee
Jennifer Zachary	Member of Executive Committee
Joseph	Member of Executive



Romanelli	Committee
Michael A. Klobuchar	Member of Executive Committee
Richard R. DeLuca Jr.	Member of Executive Committee
Sanat Chattopadhyay	Member of Executive Committee
Steven C. Mizell	Member of Executive Committee

