CHINA CONSTRUCTION BANK CORP HONG KONG

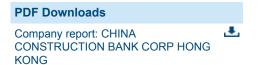
ISIN: CNE1000002H1 WKN: -

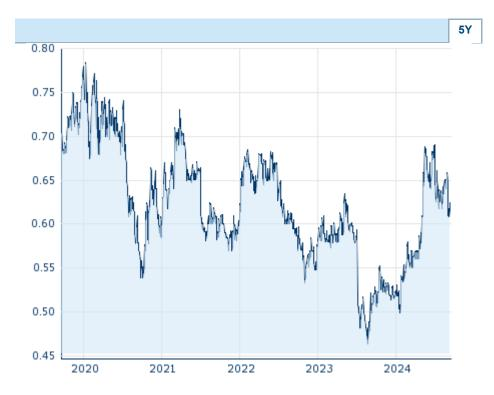
Overview

2024/09/13 19:30:19	
Price 0.6241 EUR	
Difference	1.12% (0.01)

General attr	ibutes
ISIN	CNE1000002H1
Symbol	939
Exchange	Duesseldorf
Currency	EUR
Sector	Financial
Security type	Stock
Market cap (m)	151,685 EUR
Benchmark	MSCI WORLD INDEX (STRD, UHD)

Market data	
Bid (Bid size)	-
Ask (Ask size)	-
Open	0.6192 EUR
High	0.6241 EUR
Low	0.6192 EUR
Close (prev. day)	0.6172 EUR
VWAP	-
Volume (pcs)	0
Trading volume	0.00
Number of trades	7
Last size	0
Futures and Options	
Related Futures	-
Related Options	-





Information about previous performance does not guarantee future performance. **Source:** FactSet

Recent research

on instrument	on sector		
Date		Headline	Download
2024/09/11	801 F26 924 NO	Global Equity Ratings	
2024/09/05	60. L26 601 150	Global Equity Ratings	
2024/08/12	801 126 921 120	Global Equity Ratings	
2024/07/24	80.1 (28) 821 (18)	Global Equity Ratings	
2024/07/12	801 126 921 120	Global Equity Ratings	



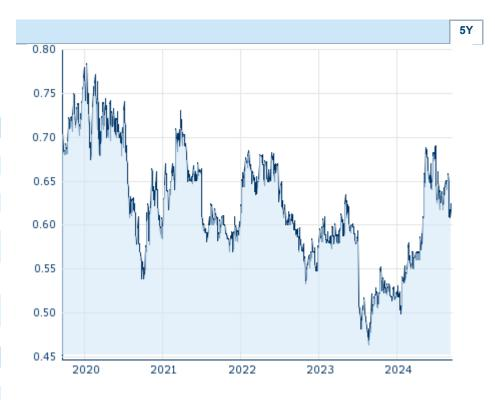
Details

2024/09/13 19:30):19	
Price 0.6241 EUR		
Difference	0	1.12% (0.01)

General attr	ibutes
ISIN	CNE1000002H1
Symbol	939
Exchange	Duesseldorf
Currency	EUR
Sector	Financial
Security type	Stock
Market cap (m)	151,685 EUR
Benchmark	MSCI WORLD INDEX (STRD, UHD)

Market data	
Bid (Bid size)	-
Ask (Ask size)	-
Open	0.6192 EUR
High	0.6241 EUR
Low	0.6192 EUR
Close (prev. day)	0.6172 EUR
VWAP	-
Volume (pcs)	0
Trading volume	0.00
Number of trades	7
Last size	0

Performance and Risk				
	6m	1Y	3Y	
Perf (%)	+9.49%	+22.73%	+3.40%	
Perf (abs.)	+0.05	+0.12	+0.02	
Beta	-	-	-	
Volatility	26.45	24.43	23.91	



Information about previous performance does not guarantee future performance. $\textbf{Source:} \ \ \textbf{FactSet}$

Price data	
Ø price 5 days Ø volume 5 days (pcs.)	0.6192 EUR (220)
Ø price 30 days Ø volume 30 days (pcs.)	0.6324 EUR (37)
Ø price 100 days Ø volume 100 days (pcs.)	0.6437 EUR (183)
Ø price 250 days Ø volume 250 days (pcs.)	0.5804 EUR (88)
YTD High date	0.6934 EUR (2024/07/02)
YTD Low date	0.4985 EUR (2024/01/22)
52 Weeks High date	0.6934 EUR (2024/07/02)
52 Weeks Low date	0.4985 EUR (2024/01/22)

All listings for CHINA CONSTRUCTION BANK CORP HONG KONG					
Exchange 🖨	Date	Time	Price	Trading volume (mio.)	Number of trades
Vienna Stock Exchange	2024/09/ 13	17:32	0.6305 EUR	0.00	5
Tradegate	2024/09/ 13	22:26	0.6338 EUR	0.01	7
Stuttgart	2024/09/ 13	10:34	0.6235 EUR	0.00	4
Munich	2024/09/ 13	08:12	0.6211 EUR	0.00	2
Hong Kong Stock	2024/09/	10:08	5.45 HKD	-	-



Exchange	13				
Hanover	2024/09/ 13	17:25	0.621 EUR	0.00	4
Hamburg	2024/09/ 13	17:25	0.6258 EUR	0.00	4
Frankfurt	2024/09/ 13	08:20	0.621 EUR	0.00	2
FINRA other OTC Issues	2024/09/ 13	20:54	0.6975 USD	0.38	6
Duesseldorf	2024/09/ 13	19:30	0.6241 EUR	0.00	7
Berlin	2024/09/ 13	80:80	0.6211 EUR	0.00	3



Company profile

Company Logo



Contact Details

CHINA CONSTRUCTION BANK CORP.

- -

No. 25 Financial Street, Xicheng District - 100033 Beijing

Telefon: +86-10-6621-5533 Fax: +86-10-6621-8888 E-mail: ir@ccb.com

PDF Downloads

Company report: CHINA
CONSTRUCTION BANK CORP HONG
KONG

Œ.

Company Profile

China Construction Bank Corp. engages in the provision of corporate and personal banking services. It operates through the following business segments: Corporate Banking, Personal Banking, Treasury Business, and Others. The Corporate Banking segment provides a range of financial products and services to corporations, government agencies, and financial institutions, which comprises of corporate loans, trade financing, deposit taking, and wealth management services, agency services, financial consulting, and advisory services, cash management services, remittance and settlement services, custody services, and guarantee services. The Personal Banking segment includes personal loans, deposit taking and wealth management services, card business, remittance services, and agency services to individual customers. The Treasury segment represents inter-bank money market transactions, repurchase and resale transactions, investments in debt securities, and trade of derivatives and foreign currency. The Others segment refers to equity investments and revenues, results, assets and liabilities of overseas branches and subsidiaries. The company was founded in October 1954 and is headquartered in Beijing, China.

Members of	Management Board
Bing Wang	Member of Executive Committee
Jianjiang Li	Member of Executive Committee
Jinliang Zhang	Member of Executive Committee
Liurong Sheng	Member of Executive Committee
Min Li	Member of Executive Committee
Panshi Jin	Member of Executive Committee
Yun Li	Member of Executive Committee
Zhihong Ji	Member of Executive Committee

Board of directors	
Jin Liang Zhang	Chairman of Supervisory Board
Hong Lin	Member of Supervisory Board
Kam Chung Leung	Member of Supervisory Board
Sheng Lin Ben	Member of Supervisory Board
Xi Jun Zhao	Member of Supervisory Board
Yang Xia	Member of Supervisory Board
Zhi Hong Ji	Member of Supervisory Board
Zhi Jun Lin	Member of Supervisory Board
James Sassoon	Member of Supervisory Board
Bo Tian	Member of Supervisory Board
Fang Liu	Member of Supervisory Board
Graeme Wheeler	Member of Supervisory Board
Huan Liu	Member of Supervisory Board
Jun Liu	Member of Supervisory Board
Lu Li	Member of Supervisory Board
Michel Madelain	Member of Supervisory Board
William Coen	Member of Supervisory Board
Yi Zhang	Member of Supervisory



Board

