## ALIBABA GROUP HOLDING LTD.

ISIN: **KYG017191142** WKN: -

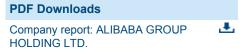
### Overview

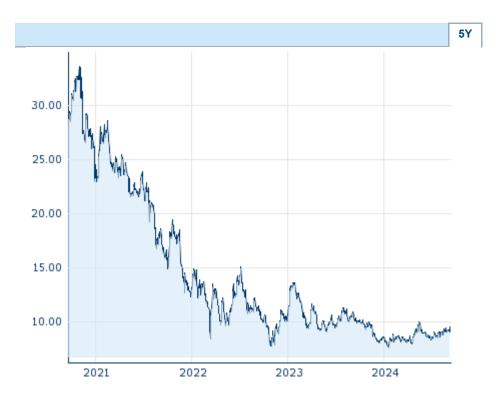
<b>2024/09/13</b> 17:25:02				
Price 9.453 EUR				
Difference	0	-1.03% (-0.10)		

General attr	ibutes
ISIN	KYG017191142
Symbol	9988
Exchange	Hanover
Currency	EUR
Sector	IT-Technology
Security type	Stock
Market cap (m)	166,618 EUR
Benchmark	MSCI WORLD INDEX (STRD, UHD)

Market data	
Bid (Bid size)	9.441 EUR (1,056)
Ask (Ask size)	9.615 EUR (1,034)
Open	9.521 EUR
High	9.521 EUR
Low	9.453 EUR
Close (prev. day)	9.551 EUR
VWAP	-
Volume (pcs)	0
Trading volume	0.00
Number of trades	2
Last size	0
<b>Futures and Options</b>	

· didino dina optiono	
Related Futures	-
Related Options	-





Information about previous performance does not guarantee future performance. **Source:** FactSet

### **Recent research**

on sector			
Date		Headline	Download
2024/09/13		Akciové trhy - denní zpráva	
2024/09/12		Akciové trhy - denní zpráva	
2024/09/11	80 J.25 87 J.78	Global Equity Ratings	
2024/09/11		Akciové trhy - denní zpráva	
2024/09/10		Akciové trhy - denní zpráva	



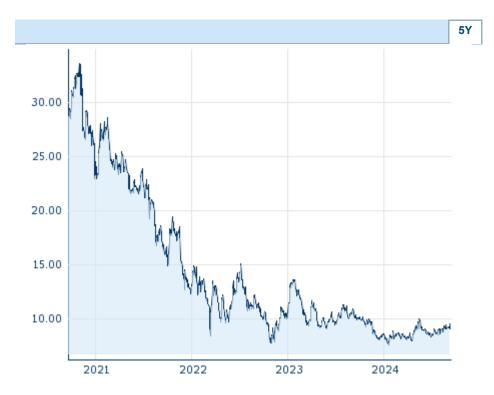
## **Details**

<b>2024/09/13</b> 17:25:02				
Price				
9.453 EUR				
Difference	0	-1.03% (-0.10)		

General attr	ibutes
ISIN	KYG017191142
Symbol	9988
Exchange	Hanover
Currency	EUR
Sector	IT-Technology
Security type	Stock
Market cap (m)	166,618 EUR
Benchmark	MSCI WORLD INDEX (STRD, UHD)

Market data	
Bid (Bid size)	9.441 EUR (1,056)
Ask (Ask size)	9.615 EUR (1,034)
Open	9.521 EUR
High	9.521 EUR
Low	9.453 EUR
Close (prev. day)	9.551 EUR
VWAP	-
Volume (pcs)	0
Trading volume	0.00
Number of trades	2
Last size	0

Performance and Risk						
	6m	3Y				
Perf (%)	+10.49%	-6.84%	-47.03%			
Perf (abs.)	+0.91	-0.70	-8.48			
Beta	-	-	-			
Volatility	33.63	34.11	50.86			



Information about previous performance does not guarantee future performance.  $\textbf{Source:} \ \ \textbf{FactSet}$ 

Price data	
Ø price 5 days   Ø volume 5 days (pcs.)	9.335 EUR (40)
Ø price 30 days   Ø volume 30 days (pcs.)	9.140 EUR (7)
Ø price 100 days   Ø volume 100 days (pcs.)	9.004 EUR (8)
Ø price 250 days   Ø volume 250 days (pcs.)	8.862 EUR (11)
YTD High   date	10.008 EUR (2024/05/16)
YTD Low   date	7.611 EUR (2024/01/22)
52 Weeks High   date	10.342 EUR (2023/09/15)
52 Weeks Low   date	7.611 EUR (2024/01/22)

All listings for ALIBABA GROUP HOLDING LTD.					
Exchange 🖨	Date	Time	Price	Trading volume (mio.)	Number of trades
Tradegate	2024/09/ 13	21:01	9.615 EUR	0.07	16
Stuttgart	2024/09/ 13	10:34	9.477 EUR	0.00	2
Munich	2024/09/ 13	19:54	9.497 EUR	0.00	2
Hong Kong Stock Exchange	2024/09/ 13	10:08	82.75 HKD	-	-
Hanover	2024/09/	17:25	9.453 EUR	0.00	2



	13				
Hamburg	2024/09/ 13	17:25	9.453 EUR	0.00	2
Frankfurt	2024/09/ 13	15:24	9.441 EUR	0.01	3
FINRA other OTC Issues	2024/09/ 13	16:41	10.05 USD	1.36	7
Duesseldorf	2024/09/ 13	19:30	9.412 EUR	0.00	5
Berlin	2024/09/ 13	08:07	9.542 EUR	0.00	1



## Company profile

#### **Company Logo**



### **Contact Details**

ALIBABA GROUP HOLDING LTD.

- -

969 West Wen Yi Road, Yu Hang District - 311121 Hangzhou

Telefon: +86-571-8502-2088 Fax: +86-571-8656-1717

E-mail: alibaba@service.alibaba.com

### **PDF Downloads**

Company report: ALIBABA GROUP HOLDING LTD.



# Company Profile

Alibaba Group Holding Ltd. engages in providing technology infrastructure and marketing reach. It operates through the following business segments: China Commerce, International Commerce, Local Consumer Services, Cainiao, Cloud, Digital Media and Entertainment, and Innovation Initiatives and Others segments. The Core Commerce segment consists of platforms operating in retail and wholesale. The China Commerce segment includes China commerce retail and wholesale businesses. The International Commerce segment focuses on international commerce retail and wholesale businesses. The Local Consumer Services segment is involved in "To-Home" businesses, which include Ele.me, local services and delivery platform, and Taoxianda, and "To-Destination" segment businesses which include Amap, the provider of mobile digital map, navigation and real-time traffic information, and restaurant and local services guide platform. The Cainiao segment has Cainiao Network and offers domestic and international one-stop-shop logistics services and supply chain management solution. The Cloud segment includes Alibaba Cloud and DingTalk. The company was founded by Chung Tsai and Yun Ma on June 28, 1999 and is headquartered in Hangzhou, China.

Mambara of Management Board		
Members of Management Board		
Eddie Wu	Chairman of Managing Board	
Fan Jiang	Member of Executive Committee	
J. Michael Evans	Member of Executive Committee	
Jane Jiang	Member of Executive Committee	
Joseph C. Tsai	Member of Executive Committee	
Lin Wan	Member of Executive Committee	
Luyuan Fan	Member of Executive Committee	
Maggie Wei Wu	Member of Executive Committee	
Sara Yu	Member of Executive Committee	
Sara Yu	Member of Executive Committee	
Toby Xu	Member of Executive Committee	
Trudy Shan Dai	Member of Executive Committee	

Member of Executive

Member of Executive

Committee

Committee

Yongfu Yu

Zeming Wu

Board of directors		
Chung Hsin Tsai	Chairman of Supervisory Board	
Weijian Shan	Member of Supervisory Board	
Chih Yuan Yang	Member of Supervisory Board	
John Evans	Member of Supervisory Board	
Kabir Misra	Member of Supervisory Board	
Kong-Ping Ng	Member of Supervisory Board	
Wan Ling Martello	Member of Supervisory Board	
Wei Wu	Member of Supervisory Board	
Yun-Lien Lee	Member of Supervisory Board	

