# **FEDEX CORP**

ISIN: **US31428X1063** WKN: **31428X106** 

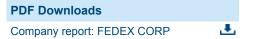
## Overview

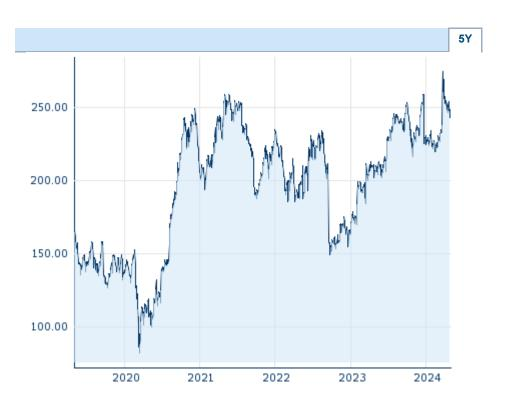
<b>2024/05/03</b> 22:26:2	6	
Price		
<b>242.15</b> EUR		
Difference	0	-0.86% (-2.10)

General attributes	
ISIN	US31428X1063
Symbol	FDX
Exchange	Tradegate
Currency	EUR
Sector	Transport
Security type	Stock
Market cap (m)	59,778 EUR
Benchmark	S&P 500

Market data	
Bid (Bid size)	241.65 EUR (41)
Ask (Ask size)	242.60 EUR (41)
Open	245.25 EUR
High	246.10 EUR
Low	242.00 EUR
Close (prev. day)	244.25 EUR
VWAP	244.70892 EUR
Volume (pcs)	157
Trading volume	38,419.30
Number of trades	10
Last size	-

<b>Futures and Options</b>	
Related Futures	15
Related Options	-





Information about previous performance does not guarantee future performance. **Source:** FactSet

#### **Recent research**

on sector on mark	et		
Date		Headline	Download
2024/04/26	80 J26 27 T8	Global Equity Ratings	
2024/04/03	8.   22 27   78	Global Equity Ratings	
2024/03/13	80   120 221   150	Global Equity Ratings	
2024/02/22	80 J26 27 J78	Global Equity Ratings	
2024/02/14	80   20 20   180	Global Equity Ratings	



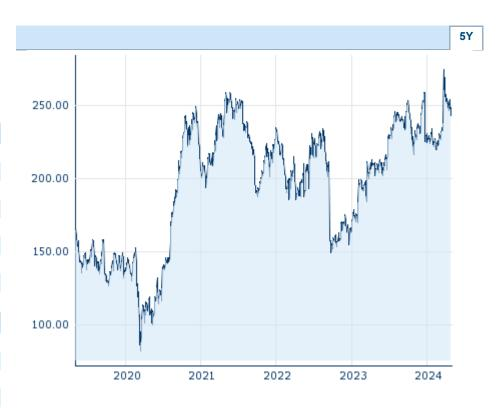
# **Details**

<b>2024/05/03</b> 22:26:26				
Price 242.15 FUR				
	_	0.000/ ( 0.40)		
Difference	0	-0.86% (-2.10)		

General attributes	
ISIN	US31428X1063
Symbol	FDX
Exchange	Tradegate
Currency	EUR
Sector	Transport
Security type	Stock
Market cap (m)	59,778 EUR
Benchmark	S&P 500

Market data	
Bid (Bid size)	241.65 EUR (41)
Ask (Ask size)	242.60 EUR (41)
Open	245.25 EUR
High	246.10 EUR
Low	242.00 EUR
Close (prev. day)	244.25 EUR
VWAP	244.70892 EUR
Volume (pcs)	157
Trading volume	38,419.30
Number of trades	10
Last size	_

Performance and Risk							
	6m 1Y 3Y						
Perf (%)	+5.38%	+17.34%	-3.80%				
Perf (abs.)	+12.40	+35.90	-9.60				
Beta	1.05	0.97	0.98				
Volatility	33.02	28.09	33.25				



Information about previous performance does not guarantee future performance.  $\textbf{Source:} \ \ \textbf{FactSet}$ 

Price data	
Ø price 5 days   Ø volume 5 days (pcs.)	245.78 EUR (281)
Ø price 30 days   Ø volume 30 days (pcs.)	253.39 EUR (513)
Ø price 100 days   Ø volume 100 days (pcs.)	237.11 EUR (575)
Ø price 250 days   Ø volume 250 days (pcs.)	233.48 EUR (463)
YTD High   date	276.00 EUR (2024/03/21)
YTD Low   date	217.50 EUR (2024/02/20)
52 Weeks High   date	276.00 EUR (2024/03/21)
52 Weeks Low   date	199.80 EUR (2023/06/01)

All listings for FEDEX CORP					
Exchange 🕏	Date	Time	Price	Trading volume (mio.)	Number of trades
Xetra	2024/ 05/03	17:35	243.80 EUR	0.02	5
Vienna Stock Exchange	2024/ 05/03	17:32	243.70 EUR	0.00	2
Tradegate	2024/ 05/03	22:26	242.15 EUR	0.04	10
Stuttgart	2024/ 05/03	08:01	245.35 EUR	0.00	3
SIX Swiss Exchange	2023/	17:35	170.00 CHF	0.00	1



	06/21				
SIX Swiss Exchange	2019/ 06/21	05:55	165.25 USD	0.00	1
NYSE	2024/ 05/03	22:00	260.65 USD	284.06	27,808
Munich	2024/ 05/03	08:06	243.50 EUR	0.00	1
London Stock Exchange	2024/ 04/26	15:30	264.13 USD	0.01	1
Hanover	2024/ 05/03	08:02	245.25 EUR	0.00	3
Hamburg	2024/ 05/03	08:00	245.25 EUR	0.00	3
Frankfurt	2024/ 05/03	08:06	242.30 EUR	0.00	2
Euronext Milan MTF Trading After Hours	2024/ 02/28	18:46	225.00 EUR	0.00	1
Euronext Milan MTF Global Equity Market	2024/ 05/03	17:44	243.90 EUR	0.00	1
Duesseldorf	2024/ 05/03	19:30	242.45 EUR	0.00	7
Berlin	2024/ 05/03	08:08	242.00 EUR	0.00	2



## Company profile

### **Company Logo**



### **Contact Details**

FEDEX CORP.

- -

942 South Shady Grove Road - 38120 Memphis

Telefon: +1-901-818-7500

Fax: +

E-mail: info@fedex.com

#### **PDF Downloads**

Company report: FEDEX CORP



æ,

FedEx Corp. is a holding company, which engages in the provision of transportation, ecommerce, business services, and business solutions. It operates through the following segments: FedEx Express, FedEx Ground, FedEx Freight, FedEx Services, and Corporate, Other and Eliminations. The FedEx Express segment offers transportation and delivery services. The FedEx Ground segment provides small-package ground delivery services. The FedEx Freight segment refers to freight transportation services to business and residences. The FedEx Services segment includes sales, marketing, information technology, communications, customer service, technical support, billing and collection services, and certain back-office functions that support the company's operating segments. The Corporate, Other, and Eliminations segment is involved in the corporate headquarters costs for executive officers and certain legal and finance functions, as well as certain other costs and credits not attributed to the firm's core business. The company was founded by Frederick Wallace Smith on June 18, 1971, and is headquartered in Memphis, TN.

Members of Management Board	
Frederick Smith	Chairman of Board of Directors
Susan Schwab	Member of Board of Directors
Amy Lane	Member of Board of Directors
David Steiner	Member of Board of Directors
Frederick Perpall	Member of Board of Directors
Joshua Ramo	Member of Board of Directors
Marvin Ellison	Member of Board of Directors
Nancy Norton	Member of Board of Directors
Paul Walsh	Member of Board of Directors
R. Martin	Member of Board of Directors
Silvia Lucía Dávila Kreimerman	Member of Board of Directors
Stephen Gorman	Member of Board of Directors
Susan Patricia Griffith	Member of Board of Directors
Rajesh Subramaniam	Chairman of Managing Board
Brie Carere	Member of Executive Committee
Frederick W. Smith	Member of Executive Committee
Jill Brannon	Member of Executive Committee
John A. Smith	Member of Executive Committee



Lance D. Moll	Member of Executive Committee
Mark R. Allen	Member of Executive Committee
Mike Lenz	Member of Executive Committee
Richard W. Smith	Member of Executive Committee
Robert B. Carter	Member of Executive Committee
Sriram Krishnasamy	Member of Executive Committee

