NORSK HYDRO ASA ISIN: NO0005052605 WKN: -


Overview

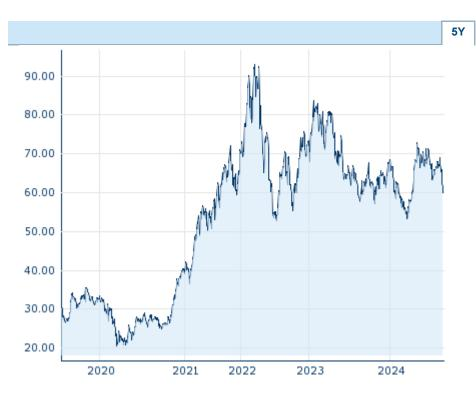
2024/07/26 18:00	0:00	
Price 60.28 NOK		
Difference	0	0.47% (0.28)

General attrib	utes
ISIN	NO0005052605
Symbol	NHY
Exchange	First North Stockholm
Currency	NOK
Sector	Industry
Security type	Stock
Market cap (m)	10,043 EUR
Benchmark	NORWAY OSLO BORS ALL SHARE(TRG)

Market data	
Bid (Bid size)	58.90 NOK (600)
Ask (Ask size)	60.82 NOK (750)
Open	61.38 NOK
High	61.38 NOK
Low	60.28 NOK
Close (prev. day)	60.00 NOK
VWAP	61.1635 NOK
Volume (pcs)	249
Trading volume	15,229.72
Number of trades	2
Last size	-

Futures and Options	
Related Futures	
Related Options	





Information about previous performance does not guarantee future performance. **Source:** FactSet

Recent research

30

on sector			
Date		Headline	Download
2024/07/24	85. L28 87 198	Global Equity Ratings	.
2024/07/12	85. L28 27 195	Global Equity Ratings	.
2024/06/21	85. L28 27 193	Global Equity Ratings	. ا
2024/06/14	85. L20 27 195	Global Equity Ratings	
2024/05/29	8. 128 27 138	Global Equity Ratings	۲



Details

2024/07/26 18:00:00 Price

60.28 NOK

Difference

0.47% (0.28)

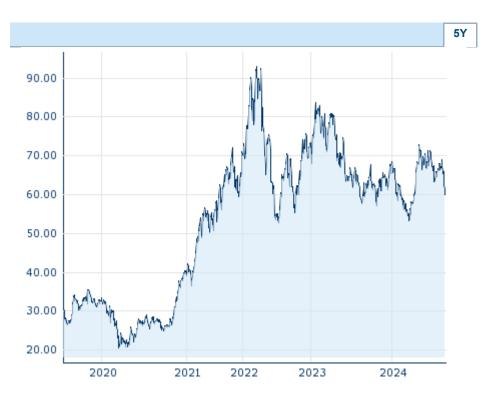
General attrib	utes
ISIN	NO0005052605
Symbol	NHY
Exchange	First North Stockholm
Currency	NOK
Sector	Industry
Security type	Stock
Market cap (m)	10,043 EUR
Benchmark	NORWAY OSLO BORS ALL SHARE(TRG)

0

Market data	
Bid (Bid size)	58.90 NOK (600)
Ask (Ask size)	60.82 NOK (750)
Open	61.38 NOK
High	61.38 NOK
Low	60.28 NOK
Close (prev. day)	60.00 NOK
VWAP	61.1635 NOK
Volume (pcs)	249
Trading volume	15,229.72
Number of trades	2
Last size	-

Performance	and	Risk	
	6m		1Y

	6m	1Y	3Y
Perf (%)	-1.54%	-6.08%	-
Perf (abs.)	-0.94	-3.90	-
Beta	1.56	1.29	1.32
Volatility	35.40	35.97	39.45



Information about previous performance does not guarantee future performance. **Source:** FactSet

Price data	
Ø price 5 days Ø volume 5 days (pcs.)	60.99 NOK (2,911)
Ø price 30 days Ø volume 30 days (pcs.)	65.34 NOK (2,589)
Ø price 100 days Ø volume 100 days (pcs.)	65.62 NOK (4,387)
Ø price 250 days Ø volume 250 days (pcs.)	63.44 NOK (4,314)
YTD High date	75.12 NOK (2024/04/15)
YTD Low date	53.34 NOK (2024/03/05)
52 Weeks High date	75.12 NOK (2024/04/15)
52 Weeks Low date	53.34 NOK (2024/03/05)

All listings for NORSK HYDRO ASA

Exchange 😫	Date	Time	Price	Trading volume (mio.)	Number of trades
Tradegate	2024/ 07/29	22:26	5.026 EUR	0.17	35
Stuttgart	2024/ 07/29	15:32	5.056 EUR	0.02	12
SIX Swiss Exchange	-	-	-	0.00	-
Munich	2024/ 07/29	08:00	5.118 EUR	0.00	2
London Stock Exchange European Trade Reporting	2024/ 07/29	16:20	60.75 NOK	0.00	2



Hanover	2024/ 07/29	08:01	5.096 EUR	0.00	3
Hamburg	2024/ 07/29	08:01	5.118 EUR	0.00	3
Frankfurt	2024/ 07/29	14:48	5.072 EUR	0.01	3
First North Stockholm	2024/ 07/26	18:00	60.28 NOK	0.02	2
FINRA other OTC Issues	2024/ 07/29	19:08	5.6075 USD	0.14	7
Duesseldorf	2024/ 07/29	08:10	5.096 EUR	0.00	2
Berlin	2024/ 07/29	08:11	5.09 EUR	0.00	3



Company profile

Company Logo



Contact Details

NORSK HYDRO ASA

Drammensveien 264 - 0283 Oslo

Telefon: +47-22-53-81-00

Fax: +

- -

E-mail: corporate@hydro.com

PDF Downloads

Company report: NORSK HYDRO ASA

Company Profile

Norsk Hydro ASA engages in producing and supplying alumina and primary aluminum. It operates through the following segments: Hydro Bauxite and Alumina, Hydro Aluminium Metal, Hydro Extrusions, Hydro Energy, Hydro Metal Markets, and Other. The Hydro Bauxite and Alumina segment includes bauxite mining activities, production of alumina, and related commercial activities, primarily the sale of alumina. The Hydro Aluminium Metal segment focuses on primary aluminium production and casting activities. The Hydro Extrusions segment delivers products within extrusion profiles, building systems and precision tubing, and is operating several recycling facilities, both integrated with its extrusion plants and separate plants. The Hydro Energy refers to operating and commercial responsibility for Hydro's power stations in Norway, a trading and wholesale business in Brazil, and energy sourcing for Hydrošs world-wide operations. The Hydro Metal Markets is involved in all sales activities relating to products from primary metal plants and operational responsibility for stand-alone recyclers as well as physical and financial metal trading activities. The company was founded on December 2, 1905 and is headquartered in Oslo, Norway.

Board of directors

Members of Management Board

Eivind Kallevik	Chairman of Managing Board
Anne-Lene Midseim	Member of Executive Committee
Arvid Moss	Member of Executive Committee
Hanne Simensen	Member of Executive Committee
Hilde Vestheim Nordh	Member of Executive Committee
John Thuestad	Member of Executive Committee
Paul Warton	Member of Executive Committee
Therese Rod Holm	Member of Executive Committee
Trond Olaf Christophersen	Member of Executive Committee

Rune Bjerke Chairman of Supervisory Board Arve Baade Member of Supervisory Board **Bjørn Peter** Member of Moxnes Supervisory Board Espen Gundersen Member of Supervisory Board Jane Toogood Member of Supervisory Board Kristin Fejerskov Member of Kragseth Supervisory Board Margunn Sundve Member of Supervisory Board Marianne Wiinholt Member of Supervisory Board Peter Kukielski Member of Supervisory Board Philip Graham Member of Supervisory Board New **Torleif Sand** Member of Supervisory Board

