# ALIBABA GROUP HOLDING LTD.

ISIN: **KYG017191142** WKN: -

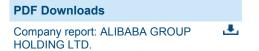
## Overview

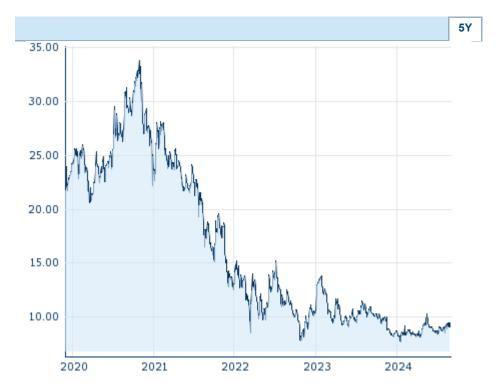
| <b>2024/09/02</b> 12:36:46       |   |                |  |  |
|----------------------------------|---|----------------|--|--|
| <b>Price</b><br><b>9.232</b> EUR |   |                |  |  |
| Difference                       | 0 | -2.82% (-0.27) |  |  |

| General attr      | ibutes                       |
|-------------------|------------------------------|
| ISIN              | KYG017191142                 |
| Symbol            | 9988                         |
| Exchange          | Munich                       |
| Currency          | EUR                          |
| Sector            | IT-Technology                |
| Security type     | Stock                        |
| Market cap<br>(m) | 160,532 EUR                  |
| Benchmark         | MSCI WORLD INDEX (STRD, UHD) |

| Market data                |             |
|----------------------------|-------------|
| Bid (Bid size)             | -           |
| Ask (Ask size)             | -           |
| Open                       | 9.307 EUR   |
| High                       | 9.307 EUR   |
| Low                        | 9.232 EUR   |
| Close (prev. day)          | 9.50 EUR    |
| VWAP                       | 9.28533 EUR |
| Volume (pcs)               | 105         |
| Trading volume             | 974.96      |
| Number of trades           | 3           |
| Last size                  | 5           |
|                            |             |
| <b>Futures and Options</b> |             |
|                            |             |

| Futures and Options |   |
|---------------------|---|
| Related Futures     | - |
| Related Options     | - |





Information about previous performance does not guarantee future performance. **Source:** FactSet

### **Recent research**

| on sector  |          |                             |          |
|------------|----------|-----------------------------|----------|
| Date       |          | Headline                    | Download |
| 2024/09/02 | <b>—</b> | Akciové trhy - denní zpráva |          |
| 2024/08/30 |          | Akciové trhy - denní zpráva |          |
| 2024/08/29 | <b>—</b> | Akciové trhy - denní zpráva |          |
| 2024/08/28 |          | Akciové trhy - denní zpráva |          |
| 2024/08/28 | <b>_</b> | Akciové trhy - denní zpráva |          |



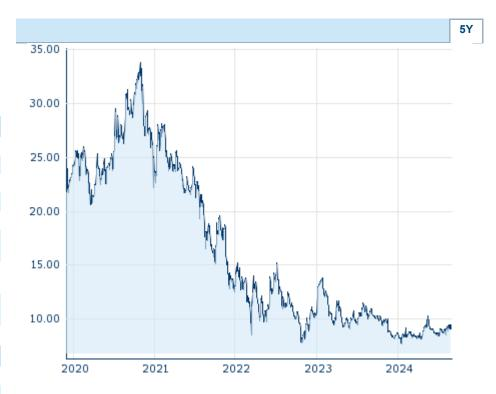
# **Details**

| <b>2024/09/02</b> 12:36:46 |   |                |  |  |
|----------------------------|---|----------------|--|--|
| Price                      |   |                |  |  |
| 9.232 EUR                  |   |                |  |  |
| Difference                 | 0 | -2.82% (-0.27) |  |  |

| General attr      | ibutes                       |
|-------------------|------------------------------|
| ISIN              | KYG017191142                 |
| Symbol            | 9988                         |
| Exchange          | Munich                       |
| Currency          | EUR                          |
| Sector            | IT-Technology                |
| Security type     | Stock                        |
| Market cap<br>(m) | 160,532 EUR                  |
| Benchmark         | MSCI WORLD INDEX (STRD, UHD) |

| Market data       |             |
|-------------------|-------------|
| Bid (Bid size)    | -           |
| Ask (Ask size)    | -           |
| Open              | 9.307 EUR   |
| High              | 9.307 EUR   |
| Low               | 9.232 EUR   |
| Close (prev. day) | 9.50 EUR    |
| VWAP              | 9.28533 EUR |
| Volume (pcs)      | 105         |
| Trading volume    | 974.96      |
| Number of trades  | 3           |
| Last size         | 5           |

| Performance and Risk |          |         |         |  |  |  |  |
|----------------------|----------|---------|---------|--|--|--|--|
|                      | 6m 1Y 3Y |         |         |  |  |  |  |
| Perf (%)             | +8.27%   | -14.10% | -51.00% |  |  |  |  |
| Perf (abs.)          | +0.71    | -1.52   | -9.61   |  |  |  |  |
| Beta                 | 0.77     | 0.64    | 0.70    |  |  |  |  |
| Volatility           | 32.31    | 32.53   | 50.53   |  |  |  |  |



Information about previous performance does not guarantee future performance.  $\textbf{Source:} \ \ \textbf{FactSet}$ 

| Price data                                  |                         |
|---|-------------------------|
| Ø price 5 days   Ø volume 5 days (pcs.)     | 9.239 EUR (395)         |
| Ø price 30 days   Ø volume 30 days (pcs.)   | 9.075 EUR (575)         |
| Ø price 100 days   Ø volume 100 days (pcs.) | 8.991 EUR (514)         |
| Ø price 250 days   Ø volume 250 days (pcs.) | 8.967 EUR (407)         |
| YTD High   date                             | 10.250 EUR (2024/05/20) |
| YTD Low   date                              | 7.699 EUR (2024/01/22)  |
| 52 Weeks High   date                        | 10.956 EUR (2023/09/04) |
| 52 Weeks Low   date                         | 7.699 EUR (2024/01/22)  |
|   | ,                       |

| All listings for ALIBABA GROUP HOLDING LTD. |                |       |           |                       |                  |
|---|----------------|-------|-----------|-----------------------|------------------|
| Exchange 🖨                                  | Date           | Time  | Price     | Trading volume (mio.) | Number of trades |
| Tradegate                                   | 2024/09/<br>02 | 22:26 | 9.339 EUR | 0.14                  | 33               |
| Stuttgart                                   | 2024/09/<br>02 | 20:23 | 9.254 EUR | 0.00                  | 4                |
| Munich                                      | 2024/09/<br>02 | 12:36 | 9.232 EUR | 0.00                  | 3                |
| Hong Kong Stock<br>Exchange                 | 2024/09/<br>03 | 05:44 | 80.25 HKD | -                     | -                |
| Hanover                                     | 2024/09/       | 17:25 | 9.253 EUR | 0.00                  | 4                |



|                        | 02             |       |           |      |    |
|------------------------|----------------|-------|-----------|------|----|
| Hamburg                | 2024/09/<br>02 | 17:25 | 9.253 EUR | 0.00 | 2  |
| Frankfurt              | 2024/09/<br>02 | 17:23 | 9.399 EUR | 0.08 | 9  |
| FINRA other OTC Issues | 2024/08/<br>30 | 21:54 | 10.25 USD | 1.19 | 10 |
| Duesseldorf            | 2024/09/<br>02 | 19:30 | 9.226 EUR | 0.00 | 7  |
| Berlin                 | 2024/09/<br>02 | 08:06 | 9.213 EUR | 0.00 | 3  |



## Company profile

#### **Company Logo**



### **Contact Details**

ALIBABA GROUP HOLDING LTD.

- -

969 West Wen Yi Road, Yu Hang District - 311121 Hangzhou

Telefon: +86-571-8502-2088 Fax: +86-571-8656-1717

E-mail: alibaba@service.alibaba.com

#### **PDF Downloads**

Company report: ALIBABA GROUP HOLDING LTD.



# Company Profile

Alibaba Group Holding Ltd. engages in providing technology infrastructure and marketing reach. It operates through the following business segments: China Commerce, International Commerce, Local Consumer Services, Cainiao, Cloud, Digital Media and Entertainment, and Innovation Initiatives and Others segments. The Core Commerce segment consists of platforms operating in retail and wholesale. The China Commerce segment includes China commerce retail and wholesale businesses. The International Commerce segment focuses on international commerce retail and wholesale businesses. The Local Consumer Services segment is involved in "To-Home" businesses, which include Ele.me, local services and delivery platform, and Taoxianda, and "To-Destination" segment businesses which include Amap, the provider of mobile digital map, navigation and real-time traffic information, and restaurant and local services guide platform. The Cainiao segment has Cainiao Network and offers domestic and international one-stop-shop logistics services and supply chain management solution. The Cloud segment includes Alibaba Cloud and DingTalk. The company was founded by Chung Tsai and Yun Ma on June 28, 1999 and is headquartered in Hangzhou, China.

| Mambaga of Managament Dagge |                                  |  |
|-----------------------------|----------------------------------|--|
| Members of Management Board |                                  |  |
| Eddie Wu                    | Chairman of Managing<br>Board    |  |
| Fan Jiang                   | Member of Executive Committee    |  |
| J. Michael<br>Evans         | Member of Executive Committee    |  |
| Jane Jiang                  | Member of Executive Committee    |  |
| Joseph C.<br>Tsai           | Member of Executive Committee    |  |
| Lin Wan                     | Member of Executive<br>Committee |  |
| Luyuan Fan                  | Member of Executive<br>Committee |  |
| Maggie Wei<br>Wu            | Member of Executive<br>Committee |  |
| Sara Yu                     | Member of Executive Committee    |  |
| Sara Yu                     | Member of Executive<br>Committee |  |
| Toby Xu                     | Member of Executive Committee    |  |
| Trudy Shan<br>Dai           | Member of Executive<br>Committee |  |

Member of Executive

Member of Executive

Committee

Committee

Yongfu Yu

Zeming Wu

| Board of directors   |                                  |  |
|----------------------|----------------------------------|--|
| Chung Hsin<br>Tsai   | Chairman of Supervisory<br>Board |  |
| Weijian Shan         | Member of Supervisory<br>Board   |  |
| Chih Yuan<br>Yang    | Member of Supervisory<br>Board   |  |
| John Evans           | Member of Supervisory<br>Board   |  |
| Kabir Misra          | Member of Supervisory<br>Board   |  |
| Kong-Ping Ng         | Member of Supervisory<br>Board   |  |
| Wan Ling<br>Martello | Member of Supervisory<br>Board   |  |
| Wei Wu               | Member of Supervisory<br>Board   |  |
| Yun-Lien Lee         | Member of Supervisory<br>Board   |  |

