### **3M COMPANY** ISIN: **US88579Y1010** W

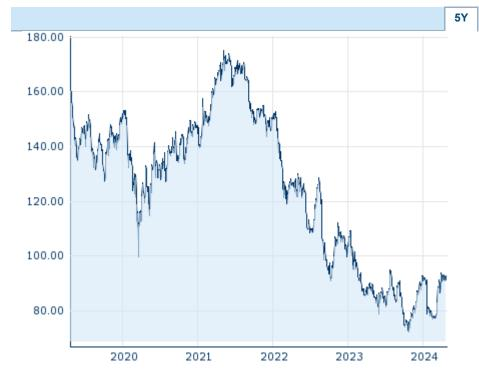
WKN: 88579Y101

## Overview

<b>2024/04/26</b> 22:00:02					
Price					
91.83 USD					
Difference	0	0.46% (0.42)			

General attributes	
ISIN	US88579Y1010
Symbol	MMM
Exchange	NYSE
Currency	USD
Sector	Consumer Products
Security type	Stock
Market cap (m)	47,371 EUR
Benchmark	S&P 500

Market data	
Bid (Bid size)	91.60 USD (300)
Ask (Ask size)	91.99 USD (1,000)
Open	91.50 USD
High	92.19 USD
Low	91.08 USD
Close (prev. day)	91.41 USD
VWAP	91.832191 USD
Volume (pcs)	4,520,901
Trading volume	415,172,707.77
Number of trades	48,273
Last size	-
Futures and Options	
Related Futures	15
Related Options	-

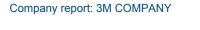


Information about previous performance does not guarantee future performance. **Source:** FactSet

### **Recent research**

Ψ.

on instrument	on sector	on market	
Date		Headline	Download
2023/06/06	85. L28 27 195	Global Equity Ratings	٠.
2023/06/01	8. L2 21 19	Global Equity Ratings	٠.
2023/05/24	85. L28 2011 195	Global Equity Ratings	٠.
2023/05/03	85. L2 21 19	Global Equity Ratings	
2023/04/25	80. 128 97 129	Global Equity Ratings	<u>الله</u>



**PDF Downloads** 



# Details

2024/04/26 22:00:02 Price

91.83 USD Difference

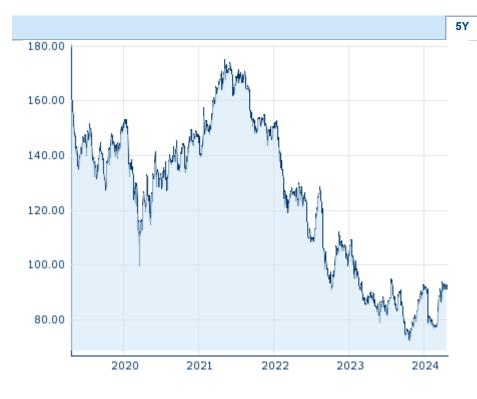
0.46% (0.42)

General attributes	
ISIN	US88579Y1010
Symbol	MMM
Exchange	NYSE
Currency	USD
Sector	Consumer Products
Security type	Stock
Market cap (m)	47,371 EUR
Benchmark	S&P 500

Ο

Market data	
Bid (Bid size)	91.60 USD (300)
Ask (Ask size)	91.99 USD (1,000)
Open	91.50 USD
High	92.19 USD
Low	91.08 USD
Close (prev. day)	91.41 USD
VWAP	91.832191 USD
Volume (pcs)	4,520,901
Trading volume	415,172,707.77
Number of trades	48,273
Last size	-

Performance and Risk						
	6m 1Y 3Y					
Perf (%)	+22.62%	+5.62%	-45.55%			
Perf (abs.)	+16.94	+4.89	-76.81			
Beta	0.74	0.99	0.79			
Volatility	28.47	29.07	26.08			



Information about previous performance does not guarantee future performance. **Source:** FactSet

Price data	
Ø price 5 days   Ø volume 5 days (pcs.)	92.17 USD (3,602,367)
Ø price 30 days   Ø volume 30 days (pcs.)	91.11 USD (6,013,416)
Ø price 100 days   Ø volume 100 days (pcs.)	86.43 USD (5,445,637)
Ø price 250 days   Ø volume 250 days (pcs.)	84.67 USD (4,751,207)
YTD High   date	95.67 USD (2024/04/04)
YTD Low   date	76.43 USD (2024/03/04)
52 Weeks High   date	95.67 USD (2024/04/04)
52 Weeks Low   date	72.10 USD (2023/10/23)

#### All listings for 3M COMPANY

Exchange 🖨	Date	Time	Price	Trading volume (mio.)	Number of trades
Xetra	2024/ 04/26	17:35	85.72 EUR	0.34	94
Vienna Stock Exchange	2024/ 04/26	17:32	85.72 EUR	0.00	3
Tradegate	2024/ 04/26	22:26	85.82 EUR	0.68	124
Stuttgart	2024/ 04/26	14:30	85.19 EUR	0.02	9



SIX Swiss Exchange	2024/ 04/17	10:52	82.00 CHF	0.00	1
NYSE	2024/ 04/26	22:00	91.83 USD	415.17	48,273
Munich	2024/ 04/26	16:19	85.78 EUR	0.01	2
London Stock Exchange European Trade Reporting	2024/ 04/26	17:30	83.745 CHF	0.00	9
Hanover	2024/ 04/26	08:58	85.25 EUR	0.00	3
Hamburg	2024/ 04/26	08:05	85.42 EUR	0.00	1
Frankfurt	2024/ 04/26	21:41	85.54 EUR	0.09	8
Euronext Milan MTF Trading After Hours	2024/ 03/13	19:59	79.6797 EUR	0.00	2
Euronext Milan MTF Global Equity Market	2024/ 04/26	17:44	85.74 EUR	0.00	1
Duesseldorf	2024/ 04/26	19:31	85.69 EUR	0.00	7
Berlin	2024/ 04/26	08:08	85.65 EUR	0.00	2



# Company profile

#### Company Logo



### **Contact Details**

3M CO.

- -3M Center - 55144-1000 St. Paul

Telefon: +1-651-733-1110 Fax: +

Tux.

E-mail: -

#### **PDF Downloads**

Company report: 3M COMPANY

#### **Company Profile**

1

3M Co. is a technology company, which manufactures industrial, safety, and consumer products. It operates through the following segments: Safety and Industrial, Transportation and Electronics, Health Care, Consumer, and Corporate and Unallocated. The Safety and Industrial segment consists of personal safety, industrial adhesives and tapes, abrasives, closure and masking systems, electrical markets, automotive aftermarket, and roofing granules. The Transportation and Electronics segment includes electronics, automotive and aerospace, commercial solutions, advanced materials, and transportation safety. The Health Care segment offers medical and surgical supplies, skin health and infection prevention products, oral care solutions, separation and purification sciences, health information systems, inhalation and transdermal drug delivery systems, and food safety products. The Consumer segment covers consumer healthcare, home care, home improvement, and stationery and office products, such as consumer bandages, braces, supports, respirators, cleaning products, retail abrasives, picture hanging, and consumer air quality solutions. The Corporate and Unallocated segment refers to special items and other corporate expensenet. The company was founded by Henry S. Bryan, Hermon W. Cable, John Dwan, William A. McGonagle, and J. Danley Budd in 1902 and is headquartered in St. Paul, MN.

#### Members of Management Board Pedro Pizarro Member of Board of Directors Member of Board of Amy Hood Directors Anne Chow Member of Board of Directors Member of Board of Audrey Choi Directors David Dillon Member of Board of Directors Gregory Page Member of Board of Directors Member of Board of James Fitterling Directors Michael Eskew Member of Board of Directors Suzan Kereere Member of Board of Directors Thomas Brown Member of Board of Directors Thomas Sweet Member of Board of Directors Michael Chairman of Managing Roman Board John P. Member of Executive Banovetz Committee Karina Chavez Member of Executive Committee Kevin Rhodes Member of Executive Committee Mark Murphy Member of Executive Committee Monish Member of Executive Patolawala Committee



Zoe Dickson Member of Executive Committee

