MERCK & CO. INC. ISIN: US58933Y1055 WKN: 58933Y105

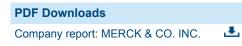
Overview

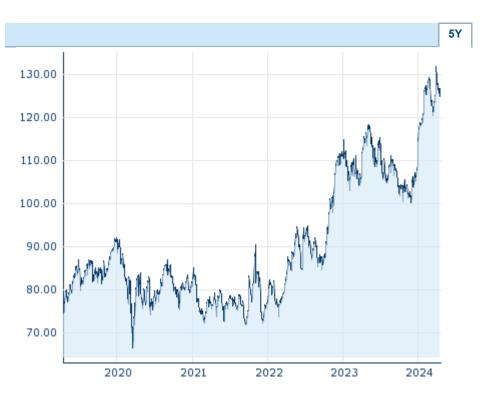
2024/04/22 22:00):02	
Price 126.94 USD		
Difference	0	0.92% (1.16)

General attrib	outes
ISIN	US58933Y1055
Symbol	MRK
Exchange	NYSE
Currency	USD
Sector	Chemical / Pharmaceutical / Health
Security type	Stock
Market cap (m)	301,787 EUR
Benchmark	S&P 500

Market data	
Bid (Bid size)	126.13 USD (100)
Ask (Ask size)	128.60 USD (100)
Open	126.71 USD
High	128.08 USD
Low	126.22 USD
Close (prev. day)	125.78 USD
VWAP	127.071944 USD
Volume (pcs)	7,805,992
Trading volume	992,089,184.66
Number of trades	84,537
Last size	-

Futures and Options	
Related Futures	
Related Options	





Information about previous performance does not guarantee future performance. **Source:** FactSet

Recent research

15 -

on instrument	on sector	on market	
Date		Headline	Download
2024/04/03	85. L28 27 155	Global Equity Ratings	٠.
2024/03/13	85. L28 87 155	Global Equity Ratings	٠
2024/02/22	85. L28 27 1 1 1 1	Global Equity Ratings	٠
2024/02/14	85 L2 21 19	Global Equity Ratings	
2024/01/23	80. 128 80 128	Global Equity Ratings	٤



Details

2024/04/22 22:00:02 Price

126.94 USD

Difference

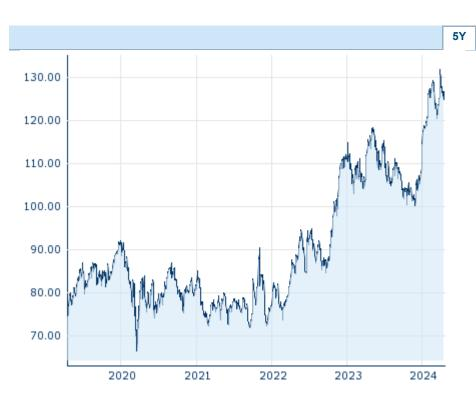
0.92% (1.16)

General attrib	outes
ISIN	US58933Y1055
Symbol	MRK
Exchange	NYSE
Currency	USD
Sector	Chemical / Pharmaceutical / Health
Security type	Stock
Market cap (m)	301,787 EUR
Benchmark	S&P 500

0

Market data	
Bid (Bid size)	126.13 USD (100)
Ask (Ask size)	128.60 USD (100)
Open	126.71 USD
High	128.08 USD
Low	126.22 USD
Close (prev. day)	125.78 USD
VWAP	127.071944 USD
Volume (pcs)	7,805,992
Trading volume	992,089,184.66
Number of trades	84,537
Last size	-

Performance and Risk				
	6m	1Y	3Y	
Perf (%)	+23.64%	+10.03%	+62.83%	
Perf (abs.)	+24.27	+11.57	+48.98	
Beta	0.28	0.30	0.27	
Volatility	17.02	17.61	21.02	



Information about previous performance does not guarantee future performance. **Source:** FactSet

Price data	
Ø price 5 days Ø volume 5 days (pcs.)	125.68 USD (6,782,655)
Ø price 30 days Ø volume 30 days (pcs.)	125.75 USD (9,183,916)
Ø price 100 days Ø volume 100 days (pcs.)	119.76 USD (8,693,659)
Ø price 250 days Ø volume 250 days (pcs.)	112.88 USD (7,684,102)
YTD High date	133.10 USD (2024/03/27)
YTD Low date	109.16 USD (2024/01/02)
52 Weeks High date	133.10 USD (2024/03/27)
52 Weeks Low date	99.14 USD (2023/10/19)

All listings for MERCK & CO. INC.

Exchange 🖨	Date	Time	Price	Trading volume (mio.)	Number of trades
Xetra	2024/ 04/22	17:35	119.40 EUR	0.04	13
Vienna Stock Exchange	2024/ 04/22	17:32	119.60 EUR	0.00	2
Tradegate	2024/ 04/22	22:26	119.20 EUR	0.46	62
Stuttgart	2024/ 04/22	17:35	119.40 EUR	0.00	4
SIX Swiss Exchange	2022/	17:36	400.00 CHF	0.00	1



	12/05				
SIX Swiss Exchange	2020/ 02/03	17:36	75.00 USD	0.00	1
NYSE	2024/ 04/22	22:00	126.94 USD	992.09	84,537
Munich	2024/ 04/22	08:03	118.00 EUR	0.00	2
London Stock Exchange	2024/ 04/22	17:35	127.10 USD	0.12	9
Hanover	2024/ 04/22	08:20	118.00 EUR	0.00	3
Hamburg	2024/ 04/22	08:20	118.00 EUR	0.00	3
Frankfurt	2024/ 04/22	20:57	119.80 EUR	0.04	6
Euronext Milan MTF Trading After Hours	2024/ 03/12	18:49	112.00 EUR	0.00	2
Euronext Milan MTF Global Equity Market	2024/ 04/22	17:44	119.40 EUR	0.00	1
Duesseldorf	2024/ 04/22	19:30	119.60 EUR	0.00	7
Berlin	2024/ 04/22	20:21	120.00 EUR	0.00	16



Company profile

Company Logo



Contact Details

MERCK & CO. INC.

- -

126 East Lincoln Avenue - 07065 Rahway
Telefon: +1-908-740-4000
Fax: +
E-mail: -

1

PDF Downloads

Company report: MERCK & CO. INC.

Company Profile

Merck & Co., Inc. is a health care company, which engages in the provision of health solutions through its prescription medicines, vaccines, biologic therapies, animal health, and consumer care products. It operates through the following segments: Pharmaceutical, Animal Health, and Other. The Pharmaceutical segment includes human health pharmaceutical and vaccine products. The Animal Health segment discovers, develops, manufactures, and markets animal health products, such as pharmaceutical and vaccine products, for the prevention, treatment and control of disease in livestock, and companion animal species. The Other segment consists of sales for the non-reportable segments of healthcare services. The company was founded in 1891 and is headquartered in Rahway, NJ.

Members of Management Board	
Christine Seidman	Member of Board of Directors
Paul Rothman	Member of Board of Directors
Risa Lavizzo- Mourey	Member of Board of Directors
Stephen Mayo	Member of Board of Directors
Douglas Baker	Member of Board of Directors
Inge Thulin	Member of Board of Directors
Kathy Warden	Member of Board of Directors
Mary Coe	Member of Board of Directors
Pamela Craig	Member of Board of Directors
Patricia Russo	Member of Board of Directors
Peter Wendell	Member of Board of Directors
Thomas Glocer	Member of Board of Directors
Robert M. Davis	Chairman of Managing Board
Caroline Litchfield	Member of Executive Committee
Chirfi Guindo	Member of Executive Committee
Cristal N. Downing	Member of Executive Committee
Dave Williams	Member of Executive Committee
Dean Y. Li	Member of Executive Committee
Jannie Oosthuizen	Member of Executive Committee
Jennifer Zachary	Member of Executive

Members of Management Board



4/5

	Committee
Joseph	Member of Executive
Romanelli	Committee
Michael A.	Member of Executive
Klobuchar	Committee
Richard R.	Member of Executive
DeLuca Jr.	Committee
Sanat	Member of Executive
Chattopadhyay	Committee
Steven C. Mizell	Member of Executive Committee

