

MITSUBISHI ESTATE CORP LTD.

ISIN: JP3899600005 WKN: 8802


Overview

|                     |              |
|---------------------|--------------|
| 2024/09/17 22:02:09 |              |
| Price               | 14.60 EUR    |
| Difference          | 0.00% (0.00) |

|                    |              |
|--------------------|--------------|
| General attributes |              |
| ISIN               | JP3899600005 |
| Symbol             | 8802         |
| Exchange           | Tradegate    |
| Currency           | EUR          |
| Sector             | Other        |
| Security type      | Stock        |
| Market cap (m)     | 18,044 EUR   |
| Benchmark          | NIKKEI 225   |

|                   |                 |
|-------------------|-----------------|
| Market data       |                 |
| Bid (Bid size)    | 14.20 EUR (354) |
| Ask (Ask size)    | 14.60 EUR (342) |
| Open              | 14.60 EUR       |
| High              | 14.60 EUR       |
| Low               | 14.60 EUR       |
| Close (prev. day) | 14.60 EUR       |
| VWAP              | 15.10 EUR       |
| Volume (pcs)      | -               |
| Trading volume    | -               |
| Number of trades  | 1               |
| Last size         | -               |










|                     |   |
|---------------------|---|
| Futures and Options |   |
| Related Futures     | - |
| Related Options     | - |

|   |   |
|---|---|
| PDF Downloads                               |   |
| Company report: MITSUBISHI ESTATE CORP LTD. |  |




Information about previous performance does not guarantee future performance.  
Source: FactSet

Recent research

| on sector  |   | on market             |   |
|------------|---|-----------------------|---|
| Date       |   | Headline              | Download  |
| 2024/09/11 |  | Global Equity Ratings |  |
| 2024/09/05 |  | Global Equity Ratings |  |
| 2024/08/12 |  | Global Equity Ratings |  |
| 2024/07/24 |  | Global Equity Ratings |  |
| 2024/07/12 |  | Global Equity Ratings |  |

Details

|                     |   |              |
|---------------------|---|--------------|
| 2024/09/17 22:02:09 |   |              |
| Price               | 14.60 EUR   |              |
| Difference          |  | 0.00% (0.00) |

|                    |              |
|--------------------|--------------|
| General attributes |              |
| ISIN               | JP3899600005 |
| Symbol             | 8802         |
| Exchange           | Tradegate    |
| Currency           | EUR          |
| Sector             | Other        |
| Security type      | Stock        |
| Market cap (m)     | 18,044 EUR   |
| Benchmark          | NIKKEI 225   |

|                   |                 |
|-------------------|-----------------|
| Market data       |                 |
| Bid (Bid size)    | 14.20 EUR (354) |
| Ask (Ask size)    | 14.60 EUR (342) |
| Open              | 14.60 EUR       |
| High              | 14.60 EUR       |
| Low               | 14.60 EUR       |
| Close (prev. day) | 14.60 EUR       |
| VWAP              | 15.10 EUR       |
| Volume (pcs)      | -               |
| Trading volume    | -               |
| Number of trades  | 1               |
| Last size         | -               |

|                      |        |         |        |
|----------------------|--------|---------|--------|
| Performance and Risk |        |         |        |
|                      | 6m     | 1Y      | 3Y     |
| Perf (%)             | -5.19% | +11.45% | +7.35% |
| Perf (abs.)          | -0.80  | +1.50   | +1.00  |
| Beta                 | -      | -       | -      |
| Volatility           | 33.81  | 31.74   | 27.18  |



Information about previous performance does not guarantee future performance.  
Source: FactSet

|   |                        |
|---|------------------------|
| Price data                                  |                        |
| Ø price 5 days   Ø volume 5 days (pcs.)     | 14.66 EUR (0)          |
| Ø price 30 days   Ø volume 30 days (pcs.)   | 14.80 EUR (46)         |
| Ø price 100 days   Ø volume 100 days (pcs.) | 15.25 EUR (82)         |
| Ø price 250 days   Ø volume 250 days (pcs.) | 14.29 EUR (131)        |
| YTD High   date                             | 18.40 EUR (2024/04/12) |
| YTD Low   date                              | 12.20 EUR (2024/01/04) |
| 52 Weeks High   date                        | 18.40 EUR (2024/04/12) |
| 52 Weeks Low   date                         | 11.80 EUR (2023/11/17) |

|  |            |       |              |                       |                  |
|--|------------|-------|--------------|-----------------------|------------------|
| Arbitrage views  |            |       |              |                       |                  |
| Exchange  | Date       | Time  | Price        | Trading volume (mio.) | Number of trades |
| Tradegate  | 2024/09/17 | 22:02 | 14.60 EUR    | 0.00                  | 1                |
| Tokyo Stock Exchange   | 2024/09/18 | 08:00 | 2,260.00 JPY | 140.48                | 11,774           |
| Stuttgart  | 2024/09/18 | 08:01 | 14.10 EUR    | 0.00                  | 1                |
| Munich   | 2024/09/18 | 17:26 | 14.00 EUR    | 0.00                  | 2                |
| Hanover  | 2024/09/18 | 17:25 | 14.10 EUR    | 0.00                  | 2                |

|                        |            |       |           |      |   |
|------------------------|------------|-------|-----------|------|---|
|                        | 18         |       |           |      |   |
| Frankfurt              | 2024/09/18 | 15:29 | 14.00 EUR | 0.00 | 4 |
| FINRA other OTC Issues | 2024/09/06 | 21:56 | 16.10 USD | 0.02 | 2 |
| Duesseldorf            | 2024/09/18 | 19:31 | 14.10 EUR | 0.00 | 5 |
| Berlin                 | 2024/09/18 | 18:46 | 14.30 EUR | 0.00 | 6 |

## Company profile

### Company Logo



### Contact Details

MITSUBISHI ESTATE CO. LTD.

--

Otemachi Park Building, 1-1-1 Otemachi -  
100-8133 Tokyo

Telefon: +81-3-3287-5100

Fax: +

E-mail: -

### PDF Downloads

Company report: MITSUBISHI ESTATE  
CORP LTD. 

### Company Profile

Mitsubishi Estate Co., Ltd. engages in the real estate business. It operates through the following segments: Commercial Property, Residential, International, Investment Management, Architectural Design and Engineering; and Real Estate Services, and Other. The Commercial Property segment includes office building, retail facility, outlet mall, logistics facility, hotel, and airport operations. The Residential segment deals with the sale, lease, and management of condominiums, rental apartments, and custom-built housing. The International segment develops office buildings, residential properties, commercial facilities, and other real estate businesses abroad. The Investment Management segment deals with real estate asset management, real estate investment trusts, and private placement funds. The Architectural Design and Engineering; and Real Estate Services segment offers construction, civil engineering, and urban and regional development planning and consulting; as well as real estate problem-solving solutions, including real estate brokerage and condominium and office building leasing management support. The Others segment includes information systems development, maintenance management, and consigned salary structure training services. The company was founded on May 7, 1937 and is headquartered in Tokyo, Japan.

### Members of Management Board

|                  |                               |
|------------------|-------------------------------|
| Junichi Yoshida  | Chairman of Managing Board    |
| Atsushi Nakajima | Member of Executive Committee |
| Bunroku Naganuma | Member of Executive Committee |
| Futoshi Chiba    | Member of Executive Committee |
| Haruhiko Araki   | Member of Executive Committee |
| Hitoshi Kubo     | Member of Executive Committee |
| Ikuo Ono         | Member of Executive Committee |
| Junichi Tanisawa | Member of Executive Committee |
| Keiji Takano     | Member of Executive Committee |
| Kenji Hosokane   | Member of Executive Committee |
| Toru Kimura      | Member of Executive Committee |
| Yuji Fujioka     | Member of Executive Committee |
| Yutaro Yotsuzuka | Member of Executive Committee |

### Board of directors

|                   |                               |
|-------------------|-------------------------------|
| Junichi Yoshida   | Chairman of Supervisory Board |
| Ayako Sonoda      | Member of Supervisory Board   |
| Bunroku Naganuma  | Member of Supervisory Board   |
| Hiroshi Katayama  | Member of Supervisory Board   |
| Masaaki Shirakawa | Member of Supervisory Board   |
| Melanie Brock     | Member of Supervisory Board   |
| Mikito Hirai      | Member of Supervisory Board   |
| Naoki Umeda       | Member of Supervisory Board   |
| Noboru Nishigai   | Member of Supervisory Board   |
| Shin Nagase       | Member of Supervisory Board   |
| Tetsuo Narukawa   | Member of Supervisory Board   |
| Tsuyoshi Okamoto  | Member of Supervisory Board   |
| Wataru Sueyoshi   | Member of Supervisory Board   |