FORD MOTOR COMPANY

ISIN: **US3453708600** WKN: **345370860**


Overview

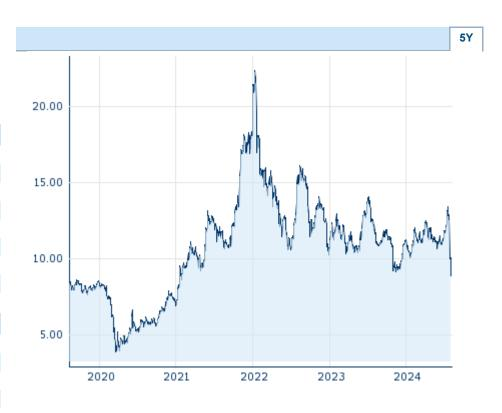
2024/08/07 16:3	0:03	
Price 9.045 EUR		
Difference	0	1.50% (0.13)

General attributes	
ISIN	US3453708600
Symbol	F
Exchange	Duesseldorf
Currency	EUR
Sector	Automotive
Security type	Stock
Market cap (m)	34,954 EUR
Benchmark	S&P 500

Market data	
Bid (Bid size)	9.007 EUR (3,400)
Ask (Ask size)	9.043 EUR (3,400)
Open	8.863 EUR
High	9.045 EUR
Low	8.863 EUR
Close (prev. day)	8.911 EUR
VWAP	-
Volume (pcs)	0
Trading volume	0.00
Number of trades	4
Last size	0







Information about previous performance does not guarantee future performance. **Source:** FactSet

Recent research

on instrument	on sector	on market	
Date		Headline	Download
2022/05/04	80 J.B 80 TS	Global Equity Ratings	
2022/04/27	8. LØ Ø1 1%	Global Equity Ratings	
2022/04/14	8. J.B 81 TS	Global Equity Ratings	
2022/03/29	8.1 L2 27 1%	Global Equity Ratings	
2022/03/10	80 Jan 27 Jan	Global Equity Ratings	



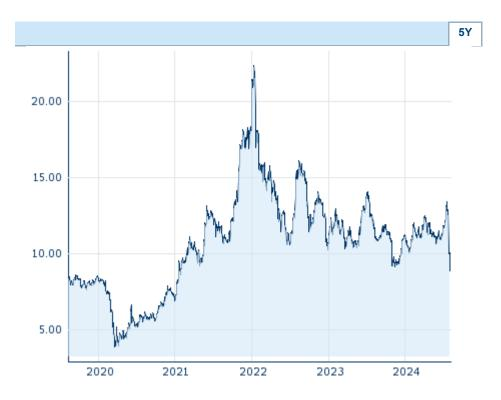
Details

2024/08/07 16:30	0:03	
Price		
9.045 EUR		
Difference	0	1.50% (0.13)

General attributes	
ISIN	US3453708600
Symbol	F
Exchange	Duesseldorf
Currency	EUR
Sector	Automotive
Security type	Stock
Market cap (m)	34,954 EUR
Benchmark	S&P 500

Market data	
Bid (Bid size)	9.007 EUR (3,400)
Ask (Ask size)	9.043 EUR (3,400)
Open	8.863 EUR
High	9.045 EUR
Low	8.863 EUR
Close (prev. day)	8.911 EUR
VWAP	-
Volume (pcs)	0
Trading volume	0.00
Number of trades	4
Last size	0

Performance and Risk				
	6m	1Y	3Y	
Perf (%)	-20.01%	-24.20%	-24.10%	
Perf (abs.)	-2.23	-2.85	-2.83	
Beta	1.22	1.23	1.40	
Volatility	39.46	36.47	41.63	



Information about previous performance does not guarantee future performance. $\textbf{Source:} \ \ \textbf{FactSet}$

Price data	
Ø price 5 days Ø volume 5 days (pcs.)	9.401 EUR (10)
Ø price 30 days Ø volume 30 days (pcs.)	11.553 EUR (41)
Ø price 100 days Ø volume 100 days (pcs.)	11.494 EUR (47)
Ø price 250 days Ø volume 250 days (pcs.)	11.075 EUR (29)
YTD High date	13.544 EUR (2024/07/18)
YTD Low date	8.746 EUR (2024/08/05)
52 Weeks High date	13.544 EUR (2024/07/18)
52 Weeks Low date	8.746 EUR (2024/08/05)

All listings for FORD MOTOR COMPANY					
Exchange 🛊	Date	Time	Price	Trading volume (mio.)	Number of trades
Xetra	2024/ 08/07	17:35	9.061 EUR	0.10	58
Vienna Stock Exchange	2024/ 08/07	17:32	9.081 EUR	0.01	12
Tradegate	2024/ 08/07	19:09	9.05 EUR	0.16	58
Stuttgart	2024/ 08/07	18:31	9.082 EUR	0.04	6
SIX Swiss Exchange	2019/	17:35	10.25 USD	0.00	1



	06/28				
SIX Swiss Exchange	2019/ 06/28	17:35	10.01 CHF	0.00	1
NYSE	2024/ 08/07	19:13	9.85 USD	366.77	81,282
Munich	2024/ 08/07	08:06	8.957 EUR	0.00	2
London Stock Exchange	2024/ 08/07	17:35	9.91 USD	0.00	9
Hanover	2024/ 08/07	08:01	8.868 EUR	0.00	1
Hamburg	2024/ 08/07	13:51	9.029 EUR	0.00	2
Frankfurt	2024/ 08/07	18:00	9.11 EUR	0.01	7
Euronext Milan MTF Trading After Hours	2024/ 07/25	19:57	10.464 EUR	0.01	1
Euronext Milan MTF Global Equity Market	2024/ 08/07	17:44	9.079 EUR	0.00	4
Duesseldorf	2024/ 08/07	16:30	9.045 EUR	0.00	4
Berlin	2024/ 08/07	17:46	9.09 EUR	0.00	2



Company profile

Company Logo



Contact Details

FORD MOTOR CO.

- -

One American Road, Suite 1026 - 48126-2798 Dearborn

Telefon: +1-313-322-3000

Fax: +

E-mail: media@ford.com

PDF Downloads

Company report: FORD MOTOR

COMPANY

Company Profile

Ford Motor Co. engages in the manufacture, distribution, and sale of automobiles. It operates through the following segments: Ford Blue, Ford Model E, Ford Pro, Ford Next, Ford Credit, and Corporate Other. The Ford Blue, Ford Model E, and Ford Pro segment includes the sale of Ford and Lincoln vehicles, service parts, and accessories, together with the associated costs to develop, manufacture, distribute, and service the vehicles, parts, and accessories. The Ford Next segment is involved in the expenses and investments for emerging business initiatives aimed at creating value for Ford in vehicle-adjacent market segments. The Ford Credit segment consists of the Ford Credit business on a consolidated basis, which is primarily vehicle-related financing and leasing activities. The Corporate Other segment refers to corporate governance expenses, past service pension and OPEB income and expense, interest income and gains and losses from cash, cash equivalents, and marketable securities, and foreign exchange derivatives gains, and losses associated with intercompany lending. The company was founded by Henry Ford on June 16, 1903 and is headquartered in Dearborn, MI.

William Ford Chairman of Board of Directors Adriana Cisneros Member of Board of

Œ,

Members of Management Board

de Griffin Directors

Alexandra English Member of Board of

Directors

Beth Mooney Member of Board of

Directors

Henry Ford Member of Board of Directors

John Lawler Member of Board of Directors

John May Member of Board of Directors

John Thornton Member of Board of Directors

John Veihmeyer Member of Board of Directors

John Weinberg Member of Board of Directors

Jon Huntsman Member of Board of Directors

Kimberly Casiano Member of Board of Directors

Lynn Radakovich Member of Board of

Directors

William Helman Member of Board of Directors

William Kennard Member of Board of

Directors

William Kozyra Member of Board of Directors

James Duncan Chairman of Managing Farley, Jr. Board

Anthony Lo Member of Executive



	Committee
Bob Holycross	Member of Executive Committee
Christopher Smith	Member of Executive Committee
Doug Field	Member of Executive Committee
Elena Ford	Member of Executive Committee
Jennifer Waldo	Member of Executive Committee
John Lawler	Member of Executive Committee
Kumar Galhotra	Member of Executive Committee

