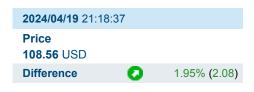
DTE ENERGY CORP

ISIN: **US2333311072** WKN: **233331107**

Overview

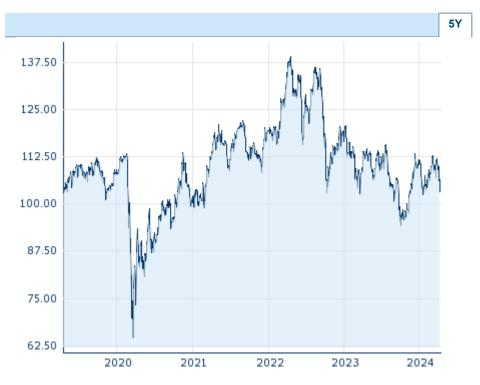


General attributes	
ISIN	US2333311072
Symbol	DTE
Exchange	NYSE
Currency	USD
Sector	Other
Security type	Stock
Market cap (m)	20,703 EUR
Benchmark	S&P 500

Market data	
Bid (Bid size)	108.56 USD (200)
Ask (Ask size)	108.59 USD (100)
Open	107.09 USD
High	108.75 USD
Low	106.80 USD
Close (prev. day)	106.48 USD
VWAP	107.91052 USD
Volume (pcs)	442,303
Trading volume	47,748,442.36
Number of trades	12,635
Last size	100

Futures and Options	
Related Futures	-
Related Options	-

PDF Downloads	
Company report: DTE ENERGY CORP	Ł



Information about previous performance does not guarantee future performance. **Source:** FactSet

Recent research

on sector on mark	et		
Date		Headline	Download
2024/04/03	80 J26 27 T8	Global Equity Ratings	
2024/03/13	80 J26 27 J78	Global Equity Ratings	
2024/02/22	80 120 221 150	Global Equity Ratings	
2024/02/14	80 J26 27 J78	Global Equity Ratings	
2024/01/23	80 20 20 180	Global Equity Ratings	



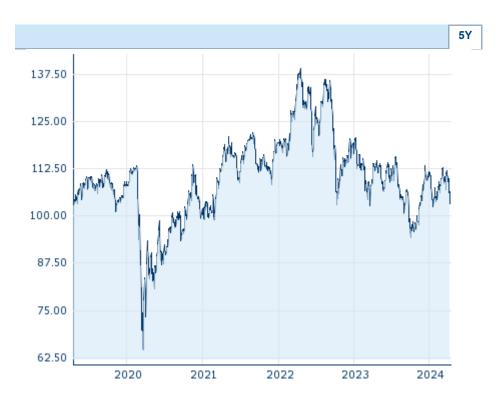
Details

2024/04/19 21:18	3:37	
Price 108.56 USD		
Difference	0	1.95% (2.08)

General attributes	
ISIN	US2333311072
Symbol	DTE
Exchange	NYSE
Currency	USD
Sector	Other
Security type	Stock
Market cap (m)	20,703 EUR
Benchmark	S&P 500

Market data	
Bid (Bid size)	108.56 USD (200)
Ask (Ask size)	108.59 USD (100)
Open	107.09 USD
High	108.75 USD
Low	106.80 USD
Close (prev. day)	106.48 USD
VWAP	107.91052 USD
Volume (pcs)	442,303
Trading volume	47,748,442.36
Number of trades	12,635
Last size	100

Performance and Risk							
	6m 1Y 3Y						
Perf (%)	+9.65%	-4.96%	-9.92%				
Perf (abs.)	+9.37	-5.56	-11.72				
Beta	0.51	0.40	0.48				
Volatility	20.16	19.16	20.00				



Information about previous performance does not guarantee future performance. $\textbf{Source:} \ \ \textbf{FactSet}$

Price data	
Ø price 5 days Ø volume 5 days (pcs.)	105.34 USD (1,367,022)
Ø price 30 days Ø volume 30 days (pcs.)	109.16 USD (1,254,830)
Ø price 100 days Ø volume 100 days (pcs.)	108.07 USD (1,221,522)
Ø price 250 days Ø volume 250 days (pcs.)	107.09 USD (1,280,436)
YTD High date	114.05 USD (2024/03/11)
YTD Low date	102.17 USD (2024/01/24)
52 Weeks High date	116.73 USD (2023/07/27)
52 Weeks Low date	90.14 USD (2023/10/06)
52 Weeks Low date	90.14 USD (2023/10/06)

All listings for DTE ENERGY CORP					
Exchange 🖨	Date	Time	Price	Trading volume (mio.)	Number of trades
Tradegate	2024/04/ 19	20:26	102.00 EUR	0.00	2
Stuttgart	2024/04/ 19	20:48	101.00 EUR	0.00	13
NYSE	2024/04/ 19	21:18	108.56 USD	47.75	12,635
Munich	2024/04/ 19	08:00	100.00 EUR	0.00	1
London Stock	2022/03/	17:09	125.9993 USD	0.06	1



Exchange	18				
Frankfurt	2024/04/ 19	08:01	99.50 EUR	0.00	1
Duesseldorf	2024/04/ 19	19:31	100.00 EUR	0.00	5
Berlin	2024/04/	80:80	99.00 EUR	0.00	1



Company profile

Company Logo

Contact Details

DTE ENERGY CO.

- -

One Energy Plaza - 48226-1279 Detroit

Telefon: +1-313-235-4000 Fax: +1-313-235-8055 E-mail: info@dteenergy.com

PDF Downloads

Company report: DTE ENERGY CORP



Company Profile

DTE Energy Co. operates as a diversified energy company, which engages in the development and management of energy-related businesses and services. It operates through the following segments: Electric, Gas, DTE Vantage, Energy Trading, and Corporate and Other. The Electric segment consists of generation, purchase, distribution, and sale of electricity to residential, commercial, and industrial customers in southeastern Michigan. The Gas segment is involved in the purchase, storage, transportation, distribution, and sale of natural gas to residential, commercial, and industrial customers throughout Michigan, and the sale of storage and transportation capacity. The DTE Vantage segment focuses on projects that deliver energy and utility-type products and services to industrial, commercial, and institutional customers, produce reduced emissions fuel, and sell electricity and pipeline-quality gas from renewable energy projects. The Energy Trading segment covers energy marketing and trading operations. The Corporate and Other segment includes various holding company activities, holds certain non-utility debt, and holds certain investments, as well as funds supporting regional development and economic growth. The company was founded in January 1995 and is headquartered in Detroit, MI.

Members of Management Board	
David Thomas	Member of Board of Directors
Charles McClure	Member of Board of Directors
David Brandon	Member of Board of Directors
Deborah Byers	Member of Board of Directors
Gail McGovern	Member of Board of Directors
Gary Torgow	Member of Board of Directors
James Vandenberghe	Member of Board of Directors
Mark Murray	Member of Board of Directors
Nicholas Akins	Member of Board of Directors
Robert Skaggs	Member of Board of Directors
Valerie Williams	Member of Board of Directors
Jerry Norcia	Chairman of Managing Board
David Ruud	Member of Executive Committee
Diane Antishin	Member of Executive Committee
JoAnn Chavez	Member of Executive Committee
Joi Harris	Member of Executive Committee
Lisa A. Muschong	Member of Executive Committee



Mark Stiers	Member of Executive Committee
Matthew Paul	Member of Executive Committee
Robert Richard	Member of Executive Committee
Trevor F. Lauer	Member of Executive Committee

