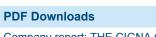
THE CIGNA GROUP ISIN: US1255231003 WKN: 125523100

Overview

2024/05/09 22:00:02			
Price 350.97 USD			
Difference	0	1.04% (3.62)	

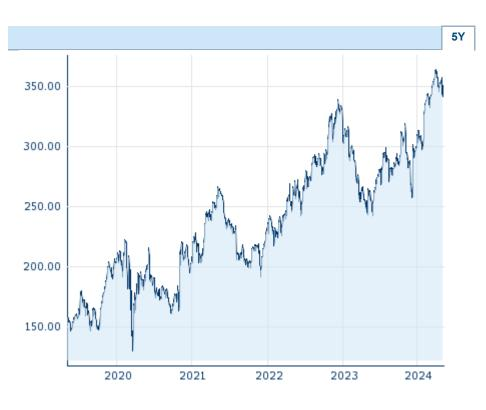
General attributes	
ISIN	US1255231003
Symbol	CI
Exchange	NYSE
Currency	USD
Sector	Financial
Security type	Stock
Market cap (m)	92,774 EUR
Benchmark	S&P 500

Market data	
Bid (Bid size)	349.44 USD (100)
Ask (Ask size)	351.08 USD (100)
Open	347.60 USD
High	351.30 USD
Low	346.47 USD
Close (prev. day)	347.35 USD
VWAP	349.990812 USD
Volume (pcs)	1,388,765
Trading volume	485,911,111.69
Number of trades	31,520
Last size	-
Futures and Options	
Related Futures	-



Related Options

Company report: THE CIGNA GROUP



Information about previous performance does not guarantee future performance. **Source:** FactSet

Recent research

on sector	on market		
Date		Headline	Download
2024/05/09		Akciové trhy - denní zpráva	۰.
2024/05/07		Akciové trhy - denní zpráva	
2024/05/06		Akciové trhy - denní zpráva	۰.
2024/05/03		Akciové trhy - denní zpráva	۰.
2024/05/02		Akciové trhy - denní zpráva	



Details

2024/05/09 22:00:02 Price

350.97 USD Difference

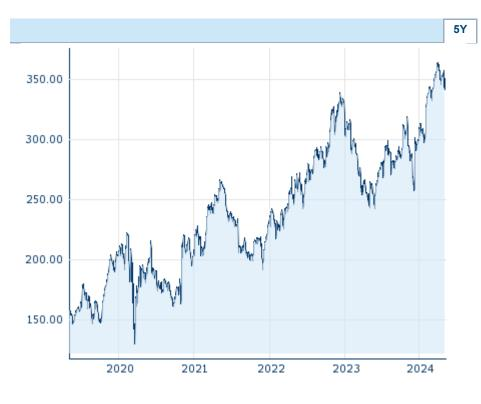
1.04% (3.62)

General attributes	
ISIN	US1255231003
Symbol	CI
Exchange	NYSE
Currency	USD
Sector	Financial
Security type	Stock
Market cap (m)	92,774 EUR
Benchmark	S&P 500

0

Market data	
Bid (Bid size)	349.44 USD (100)
Ask (Ask size)	351.08 USD (100)
Open	347.60 USD
High	351.30 USD
Low	346.47 USD
Close (prev. day)	347.35 USD
VWAP	349.990812 USD
Volume (pcs)	1,388,765
Trading volume	485,911,111.69
Number of trades	31,520
Last size	-

Performance and Risk				
	6m	1Y	3Y	
Perf (%)	+21.48%	+33.56%	+34.38%	
Perf (abs.)	+62.06	+88.18	+89.79	
Beta	0.19	0.34	0.55	
Volatility	31.28	28.00	27.04	



Information about previous performance does not guarantee future performance. **Source:** FactSet

Price data	
Ø price 5 days Ø volume 5 days (pcs.)	345.79 USD (1,609,377)
Ø price 30 days Ø volume 30 days (pcs.)	353.49 USD (1,420,989)
Ø price 100 days Ø volume 100 days (pcs.)	332.88 USD (1,576,850)
Ø price 250 days Ø volume 250 days (pcs.)	302.52 USD (1,621,722)
YTD High date	365.71 USD (2024/03/28)
YTD Low date	291.44 USD (2024/01/25)
52 Weeks High date	365.71 USD (2024/03/28)
52 Weeks Low date	240.50 USD (2023/05/30)

All listings for THE CIGNA GROUP

Exchange 🖨	Date	Time	Price	Trading volume (mio.)	Number of trades
Xetra	2023/11/ 24	17:35	263.60 EUR	0.00	1
Vienna Stock Exchange	2024/05/ 09	17:32	323.80 EUR	0.00	2
Tradegate	2024/05/ 09	22:26	324.15 EUR	0.00	3
Stuttgart	2024/05/ 09	08:03	321.40 EUR	0.00	3
NYSE	2024/05/	22:00	350.97 USD	485.91	31,520



	09				
Munich	2024/05/ 09	08:03	321.45 EUR	0.00	2
London Stock Exchange	2024/04/ 10	15:54	358.53 USD	0.02	1
Hanover	2024/05/ 09	08:05	321.40 EUR	0.00	3
Hamburg	2024/05/ 09	08:00	321.45 EUR	0.00	3
Frankfurt	2024/05/ 09	08:00	321.50 EUR	0.00	2
Duesseldorf	2024/05/ 09	19:58	323.45 EUR	0.00	6
Berlin	2024/05/ 09	19:35	324.35 EUR	0.00	15



Company profile

Company Logo



Contact Details

THE CIGNA GROUP

900 Cottage Grove Road - 06002-2920 Bloomfield

Telefon: +1-860-226-6000

Fax: +

- -

E-mail: info@cigna.com

PDF Downloads

Company report: THE CIGNA GROUP

.

Company Profile

The Cigna Group is a global health company, which engages in the provision of global health services. It operates through the following segments: Evernorth Health Services, Cigna Healthcare, Other Operations, and Corporate. The Evernorth Health Services segment partners with health plans, employers, governmental organizations, and health care providers to solve challenges in the areas of pharmacy benefits, home delivery pharmacy, specialty pharmacy, specialty distribution, and care delivery and management solutions. The Cigna Healthcare segment includes the U.S. Healthcare and International Health operating segments, which provide comprehensive medical and coordinated solutions to clients and customers. The Other Operations segment consists of the remainder of business operations, which includes certain ongoing businesses and exited businesses. The Corporate segment refers to net interest expense, certain litigation matters, expense associated with frozen pension plans, charitable contributions, operating severance, certain overhead and enterprise-wide project costs, and eliminations for products and services sold between segments. The company was founded in 1792 and is headquartered in Bloomfield, CT.

Members of Management Board

	•
Elder Granger	Member of Board of Directors
Mark McClellan	Member of Board of Directors
Philip Ozuah	Member of Board of Directors
Donna Zarcone	Member of Board of Directors
Eric Foss	Member of Board of Directors
Eric Wiseman	Member of Board of Directors
George Kurian	Member of Board of Directors
Kathleen Mazzarella	Member of Board of Directors
Kimberly Ross	Member of Board of Directors
Neesha Hathi	Member of Board of Directors
William DeLaney	Member of Board of Directors
David M. Cordani	Chairman of Managing Board
Brian Evanko	Member of Executive Committee
Eric Palmer	Member of Executive Committee
Everett Neville	Member of Executive Committee
Jason D. Sadler	Member of Executive Committee
Mike Triplett	Member of Executive Committee



Noelle K. Eder Member of Executive Committee

