## FORD MOTOR COMPANY

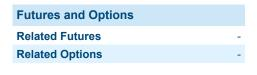
ISIN: **US3453708600** WKN: **345370860** 

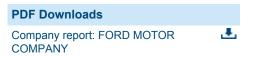
### Overview

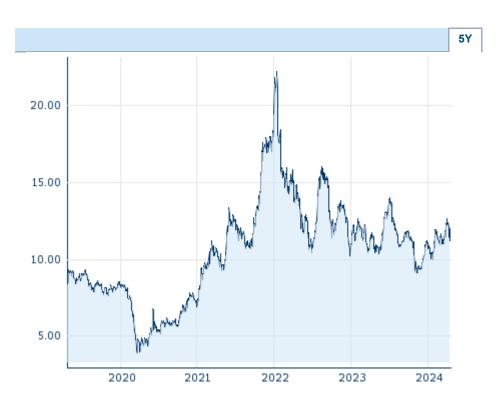
<b>2024/04/23</b> 08:08:24			
<b>Price</b> <b>11.994</b> EUR			
Difference	0	6.03% (0.68)	

General attributes	
ISIN	US3453708600
Symbol	F
Exchange	Berlin
Currency	EUR
Sector	Automotive
Security type	Stock
Market cap (m)	47,187 EUR
Benchmark	S&P 500

Market data	
Bid (Bid size)	12.14 EUR (825)
Ask (Ask size)	12.26 EUR (817)
Open	11.994 EUR
High	11.994 EUR
Low	11.994 EUR
Close (prev. day)	11.312 EUR
VWAP	-
Volume (pcs)	0
Trading volume	0.00
Number of trades	2
Last size	0







Information about previous performance does not guarantee future performance. **Source:** FactSet

#### **Recent research**

on instrument	on sector	on market	
Date		Headline	Download
2022/05/04	80 Jan 87 Po	Global Equity Ratings	
2022/04/27	84 L2 87 F8	Global Equity Ratings	
2022/04/14	80 L20 871 T80	Global Equity Ratings	
2022/03/29	84 L2 87 F8	Global Equity Ratings	
2022/03/10	80 J.80 80 J.90	Global Equity Ratings	.≛.



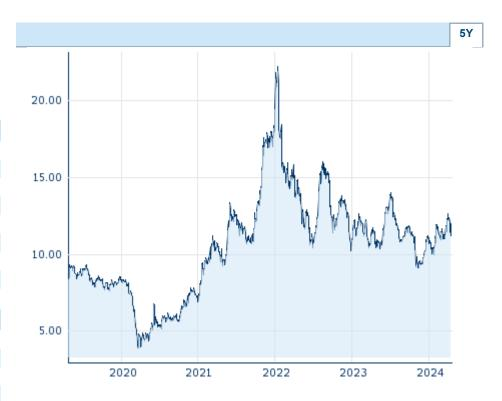
# **Details**

<b>2024/04/23</b> 08:08:24				
<b>Price</b> 11.994 EUR				
Difference	0	6.03% (0.68)		

General attributes	
ISIN	US3453708600
Symbol	F
Exchange	Berlin
Currency	EUR
Sector	Automotive
Security type	Stock
Market cap (m)	47,187 EUR
Benchmark	S&P 500

Market data	
Bid (Bid size)	12.14 EUR (825)
Ask (Ask size)	12.26 EUR (817)
Open	11.994 EUR
High	11.994 EUR
Low	11.994 EUR
Close (prev. day)	11.312 EUR
VWAP	-
Volume (pcs)	0
Trading volume	0.00
Number of trades	2
Last size	0

Performance and Risk				
	6m	1Y	3Y	
Perf (%)	+9.59%	+11.22%	+20.91%	
Perf (abs.)	+1.05	+1.21	+2.07	
Beta	1.51	1.32	1.41	
Volatility	38.74	33.88	39.89	



Information about previous performance does not guarantee future performance.  $\textbf{Source:} \ \ \textbf{FactSet}$ 

11.424 EUR (0)
11.685 EUR (3)
11.068 EUR (9)
11.265 EUR (7)
12.644 EUR (2024/04/04)
9.994 EUR (2024/01/25)
14.010 EUR (2023/07/06)
9.096 EUR (2023/11/10)

All listings for FORD MOTOR COMPANY					
Exchange 🛊	Date	Time	Price	Trading volume (mio.)	Number of trades
Xetra	2024/ 04/23	17:35	12.05 EUR	0.14	72
Vienna Stock Exchange	2024/ 04/23	17:32	12.066 EUR	0.01	4
Tradegate	2024/ 04/23	22:26	12.096 EUR	0.14	50
Stuttgart	2024/ 04/23	21:00	12.096 EUR	0.00	5
SIX Swiss Exchange	2019/	17:35	10.25 USD	0.00	1



	06/28				
SIX Swiss Exchange	2019/ 06/28	17:35	10.01 CHF	0.00	1
NYSE	2024/ 04/23	22:00	12.94 USD	812.38	158,446
Munich	2024/ 04/23	08:04	11.986 EUR	0.00	2
London Stock Exchange	2024/ 04/23	17:35	12.92 USD	0.00	11
Hanover	2024/ 04/23	08:00	11.886 EUR	0.00	3
Hamburg	2024/ 04/23	08:00	11.886 EUR	0.00	3
Frankfurt	2024/ 04/23	21:50	11.98 EUR	0.00	1
Euronext Milan MTF Trading After Hours	-	-	-	0.00	-
Euronext Milan MTF Global Equity Market	2024/ 04/23	17:44	12.07 EUR	0.03	3
Duesseldorf	2024/ 04/23	19:30	12.05 EUR	0.00	7
Berlin	2024/ 04/23	08:08	11.994 EUR	0.00	2



## Company profile

#### **Company Logo**



#### **Contact Details**

FORD MOTOR CO.

- -

One American Road, Suite 1026 - 48126-2798 Dearborn

Telefon: +1-313-322-3000

Fax: +

E-mail: media@ford.com

#### **PDF Downloads**

Company report: FORD MOTOR

COMPANY

#### **Company Profile**

Ford Motor Co. engages in the manufacture, distribution, and sale of automobiles. It operates through the following segments: Ford Blue, Ford Model E, Ford Pro, Ford Next, Ford Credit, and Corporate Other. The Ford Blue, Ford Model E, and Ford Pro segment includes the sale of Ford and Lincoln vehicles, service parts, and accessories, together with the associated costs to develop, manufacture, distribute, and service the vehicles, parts, and accessories. The Ford Next segment is involved in the expenses and investments for emerging business initiatives aimed at creating value for Ford in vehicle-adjacent market segments. The Ford Credit segment consists of the Ford Credit business on a consolidated basis, which is primarily vehicle-related financing and leasing activities. The Corporate Other segment refers to corporate governance expenses, past service pension and OPEB income and expense, interest income and gains and losses from cash, cash equivalents, and marketable securities, and foreign exchange derivatives gains, and losses associated with intercompany lending. The company was founded by Henry Ford on June 16, 1903 and is headquartered in Dearborn, MI.

#### **Members of Management Board**

æ,

	•
William Ford	Chairman of Board of Directors
Alexandra English	Member of Board of Directors
Beth Mooney	Member of Board of Directors
Henry Ford	Member of Board of Directors
John May	Member of Board of Directors
John Thornton	Member of Board of Directors
John Veihmeyer	Member of Board of Directors
John Weinberg	Member of Board of Directors
Jon Huntsman	Member of Board of Directors
Kimberly Casiano	Member of Board of Directors
Lynn Radakovich	Member of Board of Directors
William Helman	Member of Board of Directors
William Kennard	Member of Board of Directors
William Kozyra	Member of Board of Directors
James Duncan Farley, Jr.	Chairman of Managing Board
Anthony Lo	Member of Executive Committee
Bob Holycross	Member of Executive Committee
Christopher Smith	Member of Executive



	Committee
Doug Field	Member of Executive Committee
Elena Ford	Member of Executive Committee
Jennifer Waldo	Member of Executive Committee
John Lawler	Member of Executive Committee
Kumar Galhotra	Member of Executive Committee
Liz Door	Member of Executive Committee
Marin Gjaja	Member of Executive Committee

