FORD MOTOR COMPANY

ISIN: **US3453708600** WKN: **345370860**

Overview

Benchmark

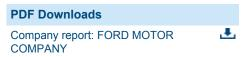
2024/05/06 08:02:22

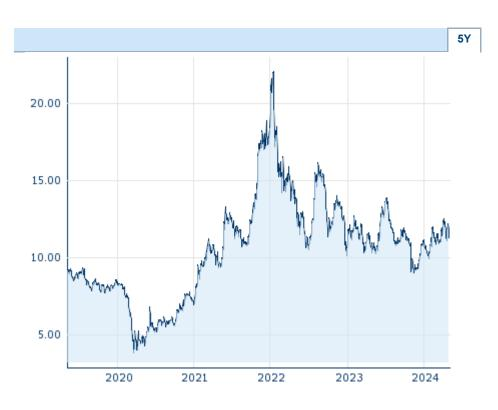
Price 11.394 EUR		
Difference	0	-1.28% (-0.15)
General attribute	s	
ISIN		-
Symbol		-
Exchange		Hamburg
Currency		EUR
Sector		-
Security type		Stock
Market cap (m)		45.350 EUR

S&P 500

Market data	
Bid (Bid size)	-
Ask (Ask size)	-
Open	11.394 EUR
High	11.394 EUR
Low	11.394 EUR
Close (prev. day)	11.542 EUR
VWAP	-
Volume (pcs)	0
Trading volume	0.00
Number of trades	3
Last size	0

Futures and Options	
Related Futures	-
Related Options	-





Information about previous performance does not guarantee future performance. **Source:** FactSet

Recent research

on instrument			
Date		Headline	Download
2022/05/04	80 July 80 TS	Global Equity Ratings	
2022/04/27	S. 1.25 271 178	Global Equity Ratings	
2022/04/14	80 July 80 TS	Global Equity Ratings	
2022/03/29	S. 1.25 271 178	Global Equity Ratings	
2022/03/10	80 J.W 87 J.W	Global Equity Ratings	



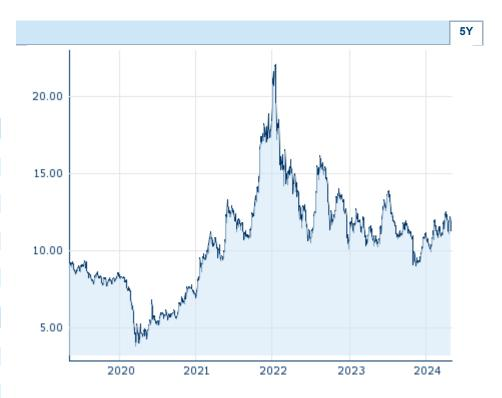
Details

2024/05/06 08:02:22			
Price			
11.394 EUR			
Difference	0	-1.28% (-0.15)	

General attributes	
ISIN	-
Symbol	-
Exchange	Hamburg
Currency	EUR
Sector	-
Security type	Stock
Market cap (m)	45,350 EUR
Benchmark	S&P 500

Market data	
Bid (Bid size)	-
Ask (Ask size)	-
Open	11.394 EUR
High	11.394 EUR
Low	11.394 EUR
Close (prev. day)	11.542 EUR
VWAP	-
Volume (pcs)	0
Trading volume	0.00
Number of trades	3
Last size	0

Performance and Risk				
	6m	1Y	3Y	
Perf (%)	+16.86%	+7.65%	+18.17%	
Perf (abs.)	+1.64	+0.81	+1.75	
Beta	1.51	1.32	1.42	
Volatility	37.37	37.40	42.35	



Information about previous performance does not guarantee future performance. $\textbf{Source:} \ \textbf{FactSet}$

Price data	
Ø price 5 days Ø volume 5 days (pcs.)	11.479 EUR (0)
Ø price 30 days Ø volume 30 days (pcs.)	11.814 EUR (35)
Ø price 100 days Ø volume 100 days (pcs.)	11.182 EUR (73)
Ø price 250 days Ø volume 250 days (pcs.)	11.236 EUR (61)
YTD High date	12.544 EUR (2024/04/04)
YTD Low date	9.893 EUR (2024/01/25)
52 Weeks High date	13.904 EUR (2023/07/06)
52 Weeks Low date	8.997 EUR (2023/11/10)

All listings for FORD MOTOR COMPANY					
Exchange 🖨	Date	Time	Price	Trading volume (mio.)	Number of trades
Xetra	2024/ 05/06	17:35	11.638 EUR	0.03	13
Vienna Stock Exchange	2024/ 05/06	17:32	11.642 EUR	0.00	2
Tradegate	2024/ 05/06	22:26	11.606 EUR	0.04	25
Stuttgart	2024/ 05/06	16:33	11.632 EUR	0.00	4
SIX Swiss Exchange	2019/	17:35	10.25 USD	0.00	1



	06/28				
SIX Swiss Exchange	2019/ 06/28	17:35	10.01 CHF	0.00	1
NYSE	2024/ 05/06	22:00	12.50 USD	372.55	73,223
Munich	2024/ 05/06	08:11	11.608 EUR	0.00	2
London Stock Exchange	2024/ 05/03	17:35	12.35 USD	0.00	2
Hanover	2024/ 05/06	08:06	11.396 EUR	0.00	3
Hamburg	2024/ 05/06	08:02	11.394 EUR	0.00	3
Frankfurt	2024/ 05/06	08:33	11.398 EUR	0.02	2
Euronext Milan MTF Trading After Hours	-	-	-	0.00	-
Euronext Milan MTF Global Equity Market	2024/ 05/06	17:44	11.662 EUR	0.00	3
Duesseldorf	2024/ 05/06	19:30	11.584 EUR	0.00	6
Berlin	2024/ 05/06	08:08	11.494 EUR	0.00	2



Company profile

Company Logo



Contact Details

FORD MOTOR CO.

- -

One American Road, Suite 1026 - 48126-2798 Dearborn

Telefon: +1-313-322-3000

Fax: +

E-mail: media@ford.com

PDF Downloads

Company report: FORD MOTOR

COMPANY

Company Profile

Ford Motor Co. engages in the manufacture, distribution, and sale of automobiles. It operates through the following segments: Ford Blue, Ford Model E, Ford Pro, Ford Next, Ford Credit, and Corporate Other. The Ford Blue, Ford Model E, and Ford Pro segment includes the sale of Ford and Lincoln vehicles, service parts, and accessories, together with the associated costs to develop, manufacture, distribute, and service the vehicles, parts, and accessories. The Ford Next segment is involved in the expenses and investments for emerging business initiatives aimed at creating value for Ford in vehicle-adjacent market segments. The Ford Credit segment consists of the Ford Credit business on a consolidated basis, which is primarily vehicle-related financing and leasing activities. The Corporate Other segment refers to corporate governance expenses, past service pension and OPEB income and expense, interest income and gains and losses from cash, cash equivalents, and marketable securities, and foreign exchange derivatives gains, and losses associated with intercompany lending. The company was founded by Henry Ford on June 16, 1903 and is headquartered in Dearborn, MI.

Members of Management Board

æ,

	•
William Ford	Chairman of Board of Directors
Alexandra English	Member of Board of Directors
Beth Mooney	Member of Board of Directors
Henry Ford	Member of Board of Directors
John May	Member of Board of Directors
John Thornton	Member of Board of Directors
John Veihmeyer	Member of Board of Directors
John Weinberg	Member of Board of Directors
Jon Huntsman	Member of Board of Directors
Kimberly Casiano	Member of Board of Directors
Lynn Radakovich	Member of Board of Directors
William Helman	Member of Board of Directors
William Kennard	Member of Board of Directors
William Kozyra	Member of Board of Directors
James Duncan Farley, Jr.	Chairman of Managing Board
Anthony Lo	Member of Executive Committee
Bob Holycross	Member of Executive Committee
Christopher Smith	Member of Executive



	Committee
Doug Field	Member of Executive Committee
Elena Ford	Member of Executive Committee
Jennifer Waldo	Member of Executive Committee
John Lawler	Member of Executive Committee
Kumar Galhotra	Member of Executive Committee
Liz Door	Member of Executive Committee
Marin Gjaja	Member of Executive Committee

