# AGILENT TECHNOLOGIES INC.

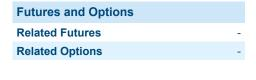
ISIN: **US00846U1016** WKN: 00846U101

## Overview

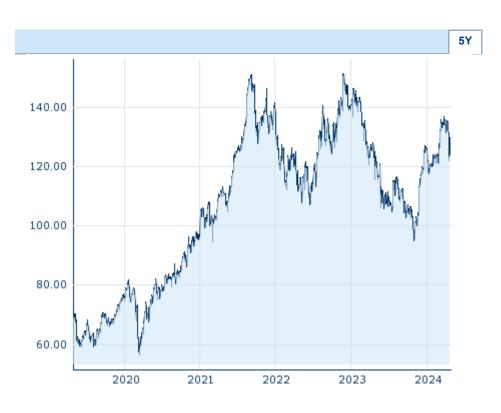
<b>2024/04/26</b> 08:20:02			
<b>Price</b> <b>126.86</b> EUR			
Difference	0	-0.53% (-0.68)	

General attributes	
ISIN	US00846U1016
Symbol	Α
Exchange	Frankfurt
Currency	EUR
Sector	Technology
Security type	Stock
Market cap (m)	37,630 EUR
Benchmark	S&P 500

Market data	
Bid (Bid size)	-
Ask (Ask size)	-
Open	126.86 EUR
High	126.86 EUR
Low	126.86 EUR
Close (prev. day)	127.54 EUR
VWAP	123.51319 EUR
Volume (pcs)	0
Trading volume	0.00
Number of trades	2
Last size	0



**PDF Downloads** Œ, Company report: AGILENT TECHNOLOGIES INC.



Information about previous performance does not guarantee future performance. Source: FactSet

## **Recent research**

on sector	on market		
Date		Headline	Download
2024/04/26	80 J.25 87 TS	Global Equity Ratings	
2024/04/26		Akciové trhy - denní zpráva	
2024/04/25	<b>_</b>	Akciové trhy - denní zpráva	
2024/04/24		Akciové trhy - denní zpráva	
2024/04/23	<b>_</b>	Akciové trhy - denní zpráva	



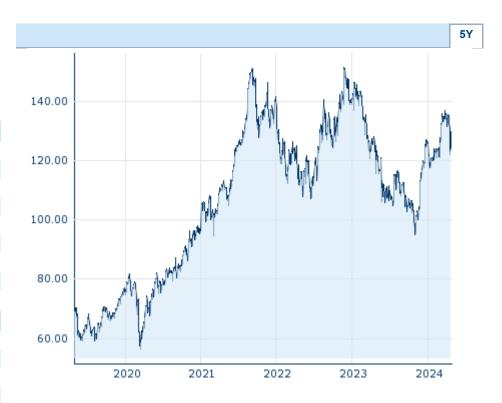
# **Details**

<b>2024/04/26</b> 08:20:02				
<b>Price</b> <b>126.86</b> EUR				
Difference	0	-0.53% (-0.68)		

General attributes	
ISIN	US00846U1016
Symbol	Α
Exchange	Frankfurt
Currency	EUR
Sector	Technology
Security type	Stock
Market cap (m)	37,630 EUR
Benchmark	S&P 500

Market data	
Bid (Bid size)	-
Ask (Ask size)	-
Open	126.86 EUR
High	126.86 EUR
Low	126.86 EUR
Close (prev. day)	127.54 EUR
VWAP	123.51319 EUR
Volume (pcs)	0
Trading volume	0.00
Number of trades	2
Last size	0

Performance and Risk				
	6m	1Y	3Y	
Perf (%)	+30.41%	+9.69%	+12.27%	
Perf (abs.)	+29.58	+11.21	+13.86	
Beta	1.06	0.85	1.04	
Volatility	27.32	30.18	28.95	



Information about previous performance does not guarantee future performance.  $\textbf{Source:} \ \ \textbf{FactSet}$ 

Price data	
Ø price 5 days   Ø volume 5 days (pcs.)	126.76 EUR (0)
Ø price 30 days   Ø volume 30 days (pcs.)	131.61 EUR (74)
Ø price 100 days   Ø volume 100 days (pcs.)	125.82 EUR (68)
Ø price 250 days   Ø volume 250 days (pcs.)	115.55 EUR (64)
YTD High   date	136.65 EUR (2024/03/22)
YTD Low   date	116.95 EUR (2024/01/18)
52 Weeks High   date	136.65 EUR (2024/03/22)
52 Weeks Low   date	94.96 EUR (2023/10/31)
YTD High   date YTD Low   date 52 Weeks High   date	136.65 EUR (2024/03/22) 116.95 EUR (2024/01/18) 136.65 EUR (2024/03/22)

All listings for AGILENT TECHNOLOGIES INC.					
Exchange 🖶	Date	Time	Price	Trading volume (mio.)	Number of trades
Tradegate	2024/ 04/26	22:02	128.68 EUR	0.00	1
Stuttgart	2024/ 04/26	08:13	126.90 EUR	0.00	3
NYSE	2024/ 04/26	22:00	137.74 USD	103.95	21,119
Munich	2024/ 04/26	08:00	126.90 EUR	0.00	2
London Stock Exchange	2024/	13:56	134.55 USD	0.03	1



	04/18				
Hanover	2024/ 04/26	08:00	126.88 EUR	0.00	1
Hamburg	2024/ 04/26	08:00	126.88 EUR	0.00	3
Frankfurt	2024/ 04/26	08:20	126.86 EUR	0.00	2
Euronext Milan MTF Trading After Hours	-	-	-	0.00	-
Euronext Milan MTF Global Equity Market	2024/ 04/26	17:44	126.96 EUR	0.00	1
Duesseldorf	2024/ 04/26	19:31	128.70 EUR	0.00	7
Berlin	2024/ 04/26	08:08	126.92 EUR	0.00	2



## Company profile

### **Company Logo**



## **Contact Details**

AGILENT TECHNOLOGIES INC.

- -

5301 Stevens Creek Boulevard - 95051 Santa Clara

Telefon: +1-408-553-2424

Fax: + E-mail: -

### **PDF Downloads**

Company report: AGILENT TECHNOLOGIES INC.



Agilent Technologies, Inc. engages in the provision of application focused solutions for life sciences, diagnostics, and applied chemical markets. It operates through the following segments: Life Sciences and Applied Markets, Diagnostics and Genomics, and Agilent CrossLab. The Life Sciences and Applied Markets segment offers application-focused solutions that include instruments and software that identify, quantify, and analyze the physical and biological properties of substances and products, as well as the clinical and life sciences research areas to interrogate samples at the molecular and cellular level. The Diagnostics and Genomics segment consists of activity providing active pharmaceutical ingredients for oligo-based therapeutics, as well as solutions that include reagents, instruments, software and consumables. The Agilent CrossLab segment includes startup, operational, training and compliance support, software as a service, and asset management and consultative services. The company was founded in May 1999 and is headquartered in Santa Clara, CA.

## **Members of Management Board**

Œ,

Members of Management Board				
Boon Hwee Koh	Chairman of Board of Directors			
Daniel Podolsky	Member of Board of Directors			
George Scangos	Member of Board of Directors			
Mikael Dolsten	Member of Board of Directors			
Otis Brawley	Member of Board of Directors			
Dow Wilson	Member of Board of Directors			
Hans Bishop	Member of Board of Directors			
Heidi Fields	Member of Board of Directors			
Mala Anand	Member of Board of Directors			
Sue Rataj	Member of Board of Directors			
Mike McMullen	Chairman of Managing Board			
Katharine Knobil	Member of Executive Committee			
Allison Ballmer	Member of Executive Committee			
Diana Chiu	Member of Executive Committee			
Dominique Grau	Member of Executive Committee			
Guillermo Gualino	Member of Executive Committee			
Henrik Ancher- Jensen	Member of Executive Committee			
Jenipher E. Dalton	Member of Executive Committee			



John Kohl	Member of Executive Committee
Michael Tang	Member of Executive Committee
Padraig McDonnell	Member of Executive Committee
Philip Binns	Member of Executive Committee
Robert W. McMahon	Member of Executive Committee
Rodney Gonsalves	Member of Executive Committee
Stephen Bonovich	Member of Executive Committee

