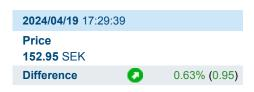
## SVENSKA CELLULOSA AB SCA SER. B

ISIN: **SE0000112724** WKN: **4865379** 

### Overview

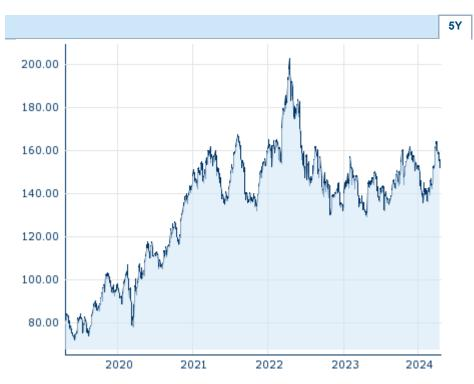


SE0000112724
SCA B
Nasdaq Stockholm
SEK
Industry
Stock
8,355 EUR
OMX STOCKHOLM 30 INDEX

Market data	
Bid (Bid size)	152.90 SEK (946)
Ask (Ask size)	153.00 SEK (971)
Open	151.20 SEK
High	153.75 SEK
Low	150.50 SEK
Close (prev. day)	152.00 SEK
VWAP	152.729404 SEK
Volume (pcs)	1,385,871
Trading volume	211,662,652.63
Number of trades	2,873
Last size	4,227

Futures and Options	
Related Futures	34
Related Options	-

PDF Downloads	
Company report: SVENSKA CELLULOSA AB SCA SER. B	



Information about previous performance does not guarantee future performance. **Source:** FactSet

### **Recent research**

on sector			
Date		Headline	Download
2024/04/03	80.   180 821   180	Global Equity Ratings	
2024/03/13	85 L29 27 [18]	Global Equity Ratings	
2024/02/22	80 Jan 80 Jan	Global Equity Ratings	
2024/02/14	85 L29 27 1%	Global Equity Ratings	
2024/01/23	80 Jan 20 Tes	Global Equity Ratings	.≛.



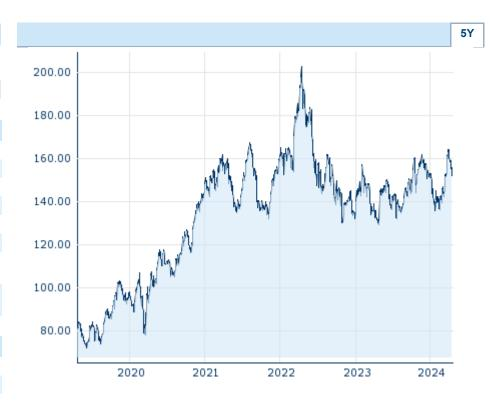
# **Details**

<b>2024/04/19</b> 17:2	9:39	
Price		
<b>152.95</b> SEK		
Difference	0	0.63% (0.95)
Difference	•	0.03% (0.93)

General attributes	
ISIN	SE0000112724
Symbol	SCA B
Exchange	Nasdaq Stockholm
Currency	SEK
Sector	Industry
Security type	Stock
Market cap (m)	8,355 EUR
Benchmark	OMX STOCKHOLM 30 INDEX

Market data	
Bid (Bid size)	152.90 SEK (946)
Ask (Ask size)	153.00 SEK (971)
Open	151.20 SEK
High	153.75 SEK
Low	150.50 SEK
Close (prev. day)	152.00 SEK
VWAP	152.729404 SEK
Volume (pcs)	1,385,871
Trading volume	211,662,652.63
Number of trades	2,873
Last size	4,227

Performance and Risk					
	6m	1Y	3Y		
Perf (%)	-0.49%	+16.31%	-2.83%		
Perf (abs.)	-0.75	+21.45	-4.45		
Beta	0.79	0.76	0.78		
Volatility	22.15	24.15	26.58		



Information about previous performance does not guarantee future performance.  $\textbf{Source:} \ \ \textbf{FactSet}$ 

Price data	
Ø price 5 days   Ø volume 5 days (pcs.)	153.47 SEK (1,287,661)
Ø price 30 days   Ø volume 30 days (pcs.)	155.83 SEK (1,612,764)
Ø price 100 days   Ø volume 100 days (pcs.)	149.40 SEK (1,790,356)
Ø price 250 days   Ø volume 250 days (pcs.)	147.12 SEK (1,548,392)
YTD High   date	167.05 SEK (2024/03/27)
YTD Low   date	127.45 SEK (2024/01/25)
52 Weeks High   date	167.05 SEK (2024/03/27)
52 Weeks Low   date	127.25 SEK (2023/04/20)

All listings for SVENSKA CELLULOSA AB SCA SER. B						
Exchange 🕏	Date	Time	Price	Trading volume (mio.)	Number of trades	
Tradegate	2024/ 04/19	22:26	13.115 EUR	0.01	6	
Stuttgart	2024/ 04/19	16:38	13.11 EUR	0.01	14	
Nasdaq Stockholm	2024/ 04/19	17:29	152.95 SEK	211.66	2,873	
Munich	2024/ 04/19	08:14	12.95 EUR	0.00	2	



London Stock Exchange European Trade Reporting	2024/ 04/19	17:25	152.625 SEK	0.00	2
Hanover	2024/ 04/19	08:01	12.82 EUR	0.00	3
Frankfurt	2024/ 04/19	08:05	12.84 EUR	0.00	2
FINRA other OTC Issues	2024/ 04/18	15:36	13.95 USD	0.02	2
Duesseldorf	2024/ 04/19	19:31	13.085 EUR	0.00	7
Berlin	2021/ 03/22	08:06	15.62 EUR	0.00	2



### Company profile

#### **Company Logo**



### **Contact Details**

SVENSKA CELLULOSA AB SCA

- -

Skepparplatsen 1 - 851 88 Sundsvall

Telefon: +46-60-19-30-00

Fax: +

E-mail: info@sca.com

#### **PDF Downloads**

Company report: SVENSKA CELLULOSA AB SCA SER. B

## Company Profile

₩,

Svenska Cellulosa AB SCA engages in the provision of products from forests. It operates through the following segments: Forest, Wood, Pulp, Containerboard, Renewable Energy, and Other. The Forest segment consists of forest business. The Wood segment includes the solid-wood business with five sawmills in northern Sweden and wood processing and distribution to the building materials trade in Sweden and France. The Pulp segment encompasses the production and sale of bleached softwood kraft pulp and chemithermomechanical pulp, which are produced at the Östrand pulp mill and Ortviken site. The Containerboard segment manufactures and sells packaging paper, with production at the integrated paper mills in Obbola and Munksund. The Renewable segment focuses on production and sales of refined and unrefined biofuels as well as liquid biofuels. The company was founded in 1929 and is headquartered in Sundsvall, Sweden.

Members of Management Board		
Ulf Larsson	Chairman of Managing Board	
Anders Edholm	Member of Executive Committee	
Andreas Ewertz	Member of Executive Committee	
Jerry Larsson	Member of Executive Committee	
Jerry Larsson	Member of Executive Committee	
Jonas Martensson	Member of Executive Committee	
Kristina Enander	Member of Executive Committee	
Magnus Svensson	Member of Executive Committee	
Mats Nordlander	Member of Executive Committee	
Mikael Källgren	Member of Executive Committee	
Mikael Källgren	Member of Executive Committee	
Sofia Haga	Member of Executive Committee	
Stina Danielsson	Member of Executive Committee	
Stina Danielsson	Member of Executive Committee	

<b>Board of directors</b>	
Helena Stjernholm	Chairman of Supervisory Board
Bo Rydin	Member of Supervisory Board
Annemarie Gardshol	Member of Supervisory Board
Asa Bergman	Member of Supervisory Board
Barbara Rose Milian Thoralfsson	Member of Supervisory Board
Carina Håkansson	Member of Supervisory Board
Erik Martin Lindqvist	Member of Supervisory Board
John Lennart Kaleb Evrell	Member of Supervisory Board
Malin Marklund	Member of Supervisory Board
Maria Jonsson	Member of Supervisory Board
Niclas Andersson	Member of Supervisory Board
Per Anders Sundström	Member of Supervisory Board
Peter Olsson	Member of Supervisory Board
Roger Boström	Member of Supervisory Board
Stefan Lundkvist	Member of Supervisory Board

