SUMITOMO REALTY & DEV. CORP LTD.

ISIN: JP3409000001 WKN: 8830

Overview

2024/07/16 08:00:00 Price 5,013.00 JPY Difference 1.44% (-73.00)

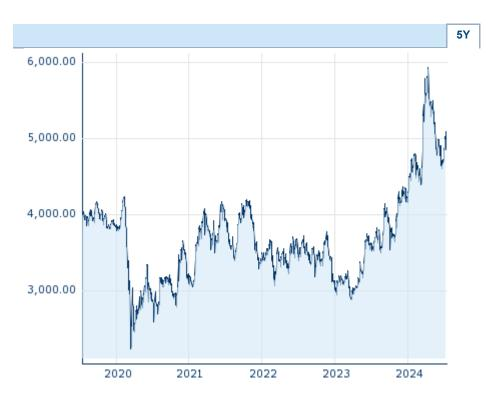
General attributes	
ISIN	JP3409000001
Symbol	8830
Exchange	Tokyo Stock Exchange
Currency	JPY
Sector	Other
Security type	Stock
Market cap (m)	13,785 EUR
Benchmark	NIKKEI 225

Market data	
Bid (Bid size)	5,006.00 JPY (600)
Ask (Ask size)	5,014.00 JPY (200)
Open	5,049.00 JPY
High	5,072.00 JPY
Low	4,963.00 JPY
Close (prev. day)	5,086.00 JPY
VWAP	5,013.9061 JPY
Volume (pcs)	943,100
Trading volume	47,286,148.00
Number of trades	2,695
Last size	228,700

Futures and Options	
Related Futures	-
Related Options	-

PDF Downloads

Company report: SUMITOMO REALTY & DEV. CORP LTD.



Information about previous performance does not guarantee future performance. **Source:** FactSet

Recent research

on sector on mark	et		
Date		Headline	Download
2024/07/12	80 M8	Global Equity Ratings	
2024/06/21	6. 22 21 10	Global Equity Ratings	
2024/06/14	80 M8	Global Equity Ratings	
2024/05/29	6. 22 21 10	Global Equity Ratings	
2024/04/26	8. 26 21 18	Global Equity Ratings	



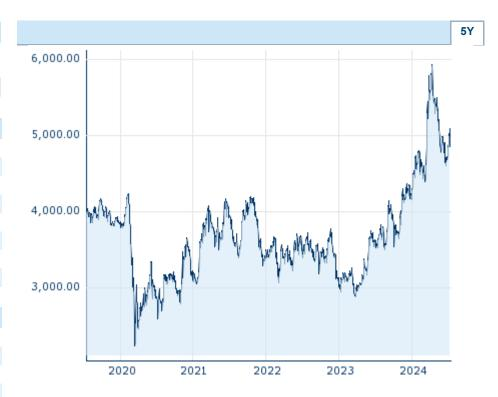
Details

2024/07/16 08:00:	00	
Price		
5,013.00 JPY		
Difference	0	-1.44% (-73.00)

General attributes	
ISIN	JP3409000001
Symbol	8830
Exchange	Tokyo Stock Exchange
Currency	JPY
Sector	Other
Security type	Stock
Market cap (m)	13,785 EUR
Benchmark	NIKKEI 225

Market data	
Bid (Bid size)	5,006.00 JPY (600)
Ask (Ask size)	5,014.00 JPY (200)
Open	5,049.00 JPY
High	5,072.00 JPY
Low	4,963.00 JPY
Close (prev. day)	5,086.00 JPY
VWAP	5,013.9061 JPY
Volume (pcs)	943,100
Trading volume	47,286,148.00
Number of trades	2,695
Last size	228,700

Performance and Risk				
	6m	1Y	3Y	
Perf (%)	+11.40%	+41.65%	+33.72%	
Perf (abs.)	+513.00	+1,474.00	+1,264.00	
Beta	0.85	1.00	0.92	
Volatility	33.75	31.37	28.77	



Information about previous performance does not guarantee future performance. $\textbf{Source:} \ \ \textbf{FactSet}$

Price data	
Ø price 5 days Ø volume 5 days (pcs.)	4,962.50 JPY (1,219,340)
Ø - 1 00 de - 1 Ø - 1 00 de ()	4 005 00 100/ (4 000 450)
Ø price 30 days Ø volume 30 days (pcs.)	4,835.00 JPY (1,222,153)
Ø price 100 days Ø volume 100 days (pcs.)	5,052.16 JPY (1,617,888)
price ree days p voidine ree days (pos.)	0,002.10 01 1 (1,017,000)
Ø price 250 days Ø volume 250 days (pcs.)	4,447.92 JPY (1,500,966)
YTD High date	6,062.00 JPY (2024/04/12)
VTD Lavel data	4 004 00 IDV (2024/04/04)
YTD Low date	4,091.00 JPY (2024/01/04)
52 Weeks High date	6,062.00 JPY (2024/04/12)
oz troono riigii į dato	0,002.00 01 1 (2024/04/12)
52 Weeks Low date	3,471.00 JPY (2023/08/18)

All listings for SUMITOMO REALTY & DEV. CORP LTD.					
Exchange 🖨	Date	Time	Price	Trading volume (mio.)	Number of trades
Tradegate	2024/07/ 16	22:02	29.20 EUR	0.00	1
Tokyo Stock Exchange	2024/07/ 16	08:00	5,013.00 JPY	47.29	2,695
Stuttgart	2024/07/ 16	08:03	28.60 EUR	0.00	3
Munich	2024/07/ 16	08:29	29.40 EUR	0.00	1
Frankfurt	2024/07/	08:47	28.80 EUR	0.00	2

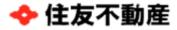


	16				
FINRA other OTC Issues	2024/07/ 11	16:18	30.30 USD	0.01	2
Duesseldorf	2024/07/ 16	19:31	28.60 EUR	0.00	7
Berlin	2024/07/ 16	08:29	28.80 EUR	0.00	3



Company profile

Company Logo



Contact Details

SUMITOMO REALTY & DEVELOPMENT CO. LTD.

-

Shinjuku NS Building, 2-4-1 Nishi-Shinjuku - 163-0820 Tokyo

Telefon: +81-3-3346-1221

Fax: +

E-mail: -

PDF Downloads

Company report: SUMITOMO REALTY & DEV. CORP LTD.

Company Profile

Sumitomo Realty & Development Co., Ltd. engages in the real estate business. It operates through the following segments: Real Estate Leasing, Real Estate Sales, Completed Construction, Real Estate Distribution and Others. The Real Estate Leasing segment engages in the development, leasing and management of office buildings, residences and other properties. The Real Estate Sales segment engages in the development and sale of condominiums, buildings, detached houses, housing land and other properties. The Completed Construction segment engages in the construction of detached houses and building works. The Real Estate Distribution segment provides brokerage and sales agency services for real estate purchasing and sale. The Others segment includes fitness and restaurant businesses. The company was founded on December 1, 1949 and is headquartered in Tokyo, Japan.

Members of Ma	anagement Board
Dai Miyamoto	Member of Executive Committee
Hiroshi Kato	Member of Executive Committee
Hiroyuki Hashizume	Member of Executive Committee
Hisatoshi Katayama	Member of Executive Committee
Ichiro Wada	Member of Executive Committee
Kenichi Kawai	Member of Executive Committee
Kojun Nishima	Member of Executive Committee
Makoto Nakano	Member of Executive Committee
Ryuzo Ameniya	Member of Executive Committee
Takeo Kojima	Member of Executive Committee
Tokiyuki Okada	Member of Executive Committee

Board of directors	
Kenichi Onodera	Chairman of Supervisory Board
Nobumasa Kemori	Member of Supervisory Board
Chiyono Terada	Member of Supervisory Board
Hakaru Tamura	Member of Supervisory Board
Hiroshi Kato	Member of Supervisory Board
Hisatoshi Katayama	Member of Supervisory Board
Kojun Nishima	Member of Supervisory Board
Masato Kobayashi	Member of Supervisory Board
Yoshiyuki Odai	Member of Supervisory Board

