SUMITOMO REALTY & DEV. CORP LTD. ISIN: JP3409000001 WKN: 8830

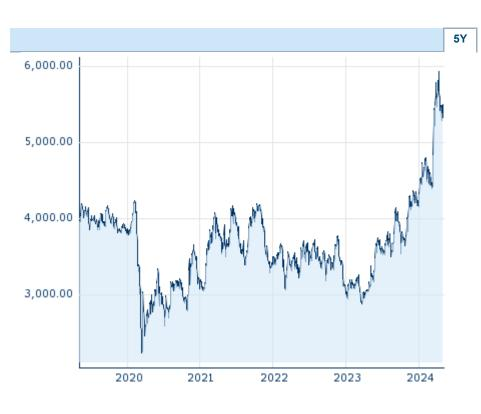
Overview

2024/05/10 08:00:00	
Price 5,502.00 JPY	
Difference	2.10% (113.00)
General attributes	
ISIN	JP3409000001
Symbol	8830
Exchange	Tokyo Stock Exchange
Currency	JPY
Sector	Other
Security type	Stock
Market cap (m)	15,562 EUR
Benchmark	NIKKEI 225
Market data	
Bid (Bid size)	5,496.00 JPY (700)
Ask (Ask size)	5,504.00 JPY (200)
Open	5,889.00 JPY
High	6,023.00 JPY
Low	5,496.00 JPY
Close (prev. day)	5,389.00 JPY
VWAP	5,697.3731 JPY
Volume (pcs)	4,876,300
Trading volume	277,821,003.00
Number of trades	15,144

Number of trades	15,144
Last size	416,000
Futures and Options	
Related Futures	-
Related Options	-

PDF Downloads

Company report: SUMITOMO REALTY & DEV. CORP LTD.



Information about previous performance does not guarantee future performance. **Source:** FactSet

Recent research

on sector or	n market		
Date		Headline	Download
2024/04/26	80. 100 801 100	Global Equity Ratings	۰.
2024/04/03	85. 146 871 198	Global Equity Ratings	
2024/03/13	80. 88 92 - 193	Global Equity Ratings	٠.
2024/02/22	85. 58 81 19	Global Equity Ratings	
2024/02/14	201 202 201 202	Global Equity Ratings	ٹ



Details

2024/05/10 08:00:00 Price 5,502.00 JPY

Difference

2.10% (113.00)

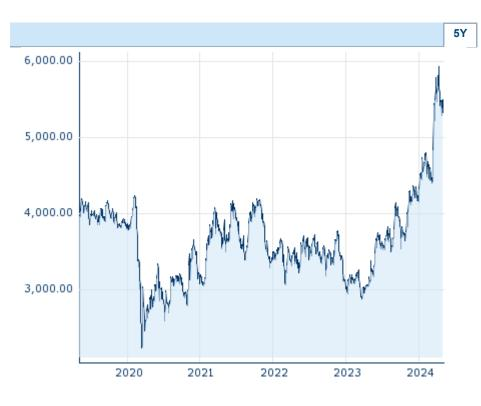
General attributes ISIN JP340900001 Symbol 8830 Exchange Tokyo Stock Exchange JPY Currency Sector Other Security type Stock Market cap (m) 15,562 EUR **Benchmark** NIKKEI 225

Ο

Market data

Bid (Bid size)	5,496.00 JPY (700)
Ask (Ask size)	5,504.00 JPY (200)
Open	5,889.00 JPY
High	6,023.00 JPY
Low	5,496.00 JPY
Close (prev. day)	5,389.00 JPY
VWAP	5,697.3731 JPY
Volume (pcs)	4,876,300
Trading volume	277,821,003.00
Number of trades	15,144
Last size	416,000

Performance and Risk				
	6m	1Y	3Y	
Perf (%)	+36.73%	+77.08%	+40.61%	
Perf (abs.)	+1,478.00	+2,395.00	+1,589.00	
Beta	1.01	1.05	0.94	
Volatility	33.92	32.08	29.49	



Information about previous performance does not guarantee future performance. **Source:** FactSet

Price data	
Ø price 5 days Ø volume 5 days (pcs.)	5,408.00 JPY (1,924,620)
Ø price 30 days Ø volume 30 days (pcs.)	5,544.67 JPY (1,640,867)
Ø price 100 days Ø volume 100 days (pcs.)	4,863.74 JPY (1,558,839)
Ø price 250 days Ø volume 250 days (pcs.)	4,191.62 JPY (1,560,734)
YTD High date	6,062.00 JPY (2024/04/12)
YTD Low date	4,091.00 JPY (2024/01/04)
52 Weeks High date	6,062.00 JPY (2024/04/12)
52 Weeks Low date	3,093.00 JPY (2023/05/11)

Arbitrage views					
Exchange 🖨	Date	Time	Price	Trading volume (mio.)	Number of trades
Tradegate	2024/05/ 10	22:02	32.80 EUR	0.00	1
Tokyo Stock Exchange	2024/05/ 10	08:00	5,502.00 JPY	277.82	15,144
Stuttgart	2024/05/ 10	08:21	32.40 EUR	0.00	3
Munich	2024/05/ 10	08:15	32.40 EUR	0.00	2
Frankfurt	2024/05/	08:20	32.40 EUR	0.00	2

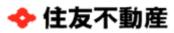


	10				
FINRA other OTC Issues	2024/05/ 09	21:59	36.39 USD	0.03	9
Duesseldorf	2024/05/ 10	19:31	32.00 EUR	0.00	5
Berlin	2024/05/ 10	08:15	32.40 EUR	0.00	1



Company profile

Company Logo



Contact Details

SUMITOMO REALTY & DEVELOPMENT CO. LTD.

Shinjuku NS Building, 2-4-1 Nishi-Shinjuku -163-0820 Tokyo

Telefon: +81-3-3346-1221

Fax: +

- -

E-mail: -

PDF Downloads

Company report: SUMITOMO REALTY & DEV. CORP LTD.

Company Profile

Sumitomo Realty & Development Co., Ltd. engages in the real estate business. It operates through the following segments: Real Estate Leasing, Real Estate Sales, Completed Construction, Real Estate Distribution and Others. The Real Estate Leasing segment engages in the development, leasing and management of office buildings, residences and other properties. The Real Estate Sales segment engages in the development and sale of condominiums, buildings, detached houses, housing land and other properties. The Completed Construction segment engages in the construction of detached houses and building works. The Real Estate Distribution segment provides brokerage and sales agency services for real estate purchasing and sale. The Others segment includes fitness and restaurant businesses. The company was founded on December 1, 1949 and is headquartered in Tokyo, Japan.

Members of Ma	anagement Board
Dai Miyamoto	Member of Executive Committee
Hiroshi Kato	Member of Executive Committee
Hiroyuki Hashizume	Member of Executive Committee
Hisatoshi Katayama	Member of Executive Committee
Ichiro Wada	Member of Executive Committee
Kenichi Kawai	Member of Executive Committee
Kojun Nishima	Member of Executive Committee
Makoto Nakano	Member of Executive Committee
Nobuaki Takemura	Member of Executive Committee
Ryuzo Ameniya	Member of Executive Committee
Takeo Kojima	Member of Executive Committee
Takuji Iba	Member of Executive Committee
Tokiyuki Okada	Member of Executive Committee

Board of directors		
Nobuaki Takemura	Chairman of Supervisory Board	
Nobumasa Kemori	Member of Supervisory Board	
Chiyono Terada	Member of Supervisory Board	
Hiroshi Kato	Member of Supervisory Board	
Hisatoshi Katayama	Member of Supervisory Board	
Kojun Nishima	Member of Supervisory Board	
Masato Kobayashi	Member of Supervisory Board	
Yoshiyuki Odai	Member of Supervisory Board	
Yozo Izuhara	Member of Supervisory Board	

