# SOUTHERN CO.

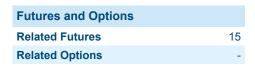
ISIN: **US8425871071** WKN: **842587107** 

# Overview

<b>2024/04/02</b> 15:53:00			
<b>Price</b> <b>71.45</b> USD			
Difference	0	0.29% (0.21)	

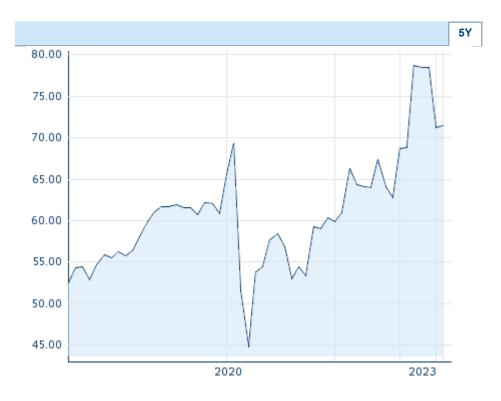
General attributes		
ISIN	US8425871071	
Symbol	SO	
Exchange	London Stock Exchange	
Currency	USD	
Sector	Utilities	
Security type	Stock	
Market cap (m)	75,640 EUR	
Benchmark	S&P 500	

Market data	
Bid (Bid size)	-
Ask (Ask size)	-
Open	71.45 USD
High	71.45 USD
Low	71.45 USD
Close (prev. day)	71.24 USD
VWAP	71.45 USD
Volume (pcs)	84
Trading volume	6,001.80
Number of trades	1
Last size	84



## PDF Downloads

Company report: SOUTHERN CO.



Information about previous performance does not guarantee future performance.  $\textbf{Source:} \ \mathsf{FactSet}$ 

## **Recent research**

on instrument	on sector	on market	
Date		Headline	Download
2024/04/03	80 Jan 80 Tes	Global Equity Ratings	
2024/03/13	85. Let 87. 1%	Global Equity Ratings	
2024/02/22	80. J.B 87 TS	Global Equity Ratings	
2024/02/14	85. Let 87. 1%	Global Equity Ratings	
2024/01/23	80. L20 871 T00	Global Equity Ratings	



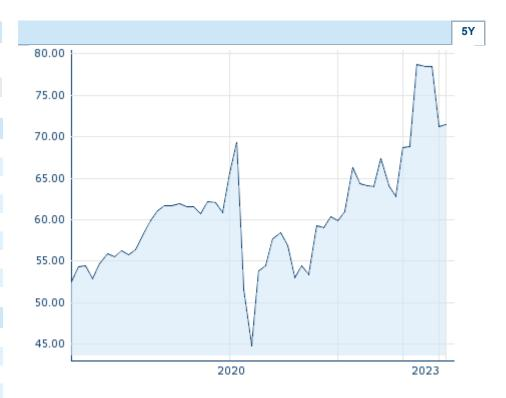
# **Details**

<b>2024/04/02</b> 15:53:00			
Price			
<b>71.45</b> USD			
Difference	0	0.29% (0.21)	

General attributes		
ISIN	US8425871071	
Symbol	SO	
Exchange	London Stock Exchange	
Currency	USD	
Sector	Utilities	
Security type	Stock	
Market cap (m)	75,640 EUR	
Benchmark	S&P 500	

Market data	
Bid (Bid size)	-
Ask (Ask size)	-
Open	71.45 USD
High	71.45 USD
Low	71.45 USD
Close (prev. day)	71.24 USD
VWAP	71.45 USD
Volume (pcs)	84
Trading volume	6,001.80
Number of trades	1
Last size	84

Performance and Risk				
	6m	1Y	3Y	
Perf (%)	-	-	-	
Perf (abs.)	-	-	-	
Beta	0.36	0.37	0.43	
Volatility	-	-	5.55	



Information about previous performance does not guarantee future performance.  $\textbf{Source:} \ \ \textbf{FactSet}$ 

Price data	
Ø price 5 days   Ø volume 5 days (pcs.)	- USD (5)
Ø price 30 days   Ø volume 30 days (pcs.)	71.45 USD (7)
Ø price 100 days   Ø volume 100 days (pcs.)	71.45 USD (16)
Ø price 250 days   Ø volume 250 days (pcs.)	71.35 USD (14)
YTD High   date	71.45 USD (2024/04/02)
YTD Low   date	71.45 USD (2024/04/02)
52 Weeks High   date	71.45 USD (2024/04/02)
52 Weeks Low   date	71.24 USD (2023/07/17)

All listings for SOUTHERN CO.					
Exchange 🕏	Date	Time	Price	Trading volume (mio.)	Number of trades
Vienna Stock Exchange	2024/ 04/25	17:32	69.16 EUR	0.00	4
Tradegate	2024/ 04/25	22:26	69.31 EUR	0.02	9
Stuttgart	2024/ 04/25	16:05	68.66 EUR	0.00	5
NYSE	2024/ 04/25	22:00	74.37 USD	456.99	52,900
Munich	2024/	08:00	68.86 EUR	0.00	2



	04/25				
London Stock Exchange	2024/ 04/02	15:53	71.45 USD	0.01	1
Hanover	2024/ 04/25	08:11	68.83 EUR	0.00	3
Hamburg	2024/ 04/25	08:00	68.83 EUR	0.00	3
Frankfurt	2024/ 04/25	08:01	68.83 EUR	0.00	2
Euronext Milan MTF Trading After Hours	-	-	-	0.00	-
Euronext Milan MTF Global Equity Market	2024/ 04/25	17:44	69.26 EUR	0.00	1
Duesseldorf	2024/ 04/25	08:10	68.84 EUR	0.00	3
Berlin	2024/ 04/25	08:08	68.86 EUR	0.00	2



# Company profile

#### **Company Logo**

#### **Contact Details**

THE SOUTHERN CO.

- -

30 Ivan Allen Jr. Boulevard, Northwest - 30308 Atlanta

Telefon: +1-404-506-5000

Fax: + E-mail: -

#### **PDF Downloads**

Company report: SOUTHERN CO.

### **Company Profile**

The Southern Co is a holding company, which engages in the generation and sale of electricity. It operates through the following segments: Traditional Electric Operating Companies, Southern Power, and Southern Company Gas. The Traditional Electric Operating Companies segment refers to vertically integrated utilities that own generation, transmission and distribution facilities, and supplies electric services in the states of Alabama, Georgia, Florida, and Mississippi. The Southern Power segment constructs, acquires, owns, and manages generation assets such as renewable energy projects and sells electricity in the wholesale market. The Southern Company Gas segment distributes natural gas through natural gas distribution facilities in the states of Illinois, Georgia, Virginia, New Jersey, Florida, Tennessee, and Maryland. The company was founded on November 9, 1945, and is headquartered in Atlanta, GA.

### **Members of Management Board**

Members of Mar	lagement Board
Dale Klein	Member of Board of Directors
Ernest Moniz	Member of Board of Directors
Janaki Akella	Member of Board of Directors
Anthony Earley	Member of Board of Directors
David Grain	Member of Board of Directors
David Meador	Member of Board of Directors
Donald James	Member of Board of Directors
E. Wood	Member of Board of Directors
Henry Clark	Member of Board of Directors
John Johns	Member of Board of Directors
Kristine Svinicki	Member of Board of Directors
Lizanne Thomas	Member of Board of Directors
Shantella Cooper	Member of Board of Directors
William Smith	Member of Board of Directors
Christopher C. Womack	Chairman of Managing Board
Anthony Wilson	Member of Executive Committee
Bryan Anderson	Member of Executive Committee
Chris Cummiskey	Member of Executive Committee
Dan Tucker	Member of Executive Committee



James Y. Kerr II	Member of Executive Committee
Jeff Peoples	Member of Executive Committee
Kimberly S. Greene	Member of Executive Committee
Martin B. Davis	Member of Executive Committee
Sloane Drake	Member of Executive Committee
Stan W. Connally, Jr.	Member of Executive Committee

