AGILENT TECHNOLOGIES INC.

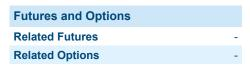
ISIN: US00846U1016 WKN: 00846U101

Overview

2024/05/07 15:49:08				
Price 140.46 USD				
Difference	0	4.39% (5.91)		

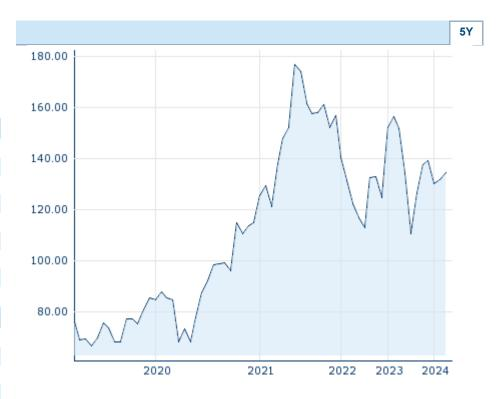
General attributes		
ISIN	US00846U1016	
Symbol	A	
Exchange	London Stock Exchange	
Currency	USD	
Sector	Technology	
Security type	Stock	
Market cap (m)	38,271 EUR	
Benchmark	S&P 500	

Market data	
Bid (Bid size)	-
Ask (Ask size)	-
Open	140.46 USD
High	140.46 USD
Low	140.46 USD
Close (prev. day)	134.55 USD
VWAP	140.46 USD
Volume (pcs)	46
Trading volume	5,899.32
Number of trades	2
Last size	42



PDF Downloads

Company report: AGILENT TECHNOLOGIES INC.



Information about previous performance does not guarantee future performance. $\textbf{Source:} \ \mathsf{FactSet}$

Recent research

Œ,

on sector	on market		
Date		Headline	Download
2024/05/07		Akciové trhy - denní zpráva	
2024/05/06		Akciové trhy - denní zpráva	
2024/05/03		Akciové trhy - denní zpráva	
2024/05/02		Akciové trhy - denní zpráva	
2024/04/30		Akciové trhy - denní zpráva	



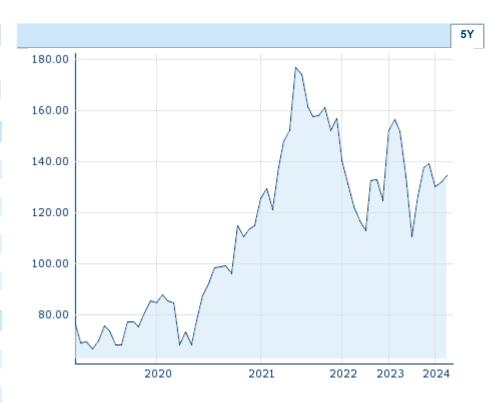
Details

2024/05/07 15:49:08			
Price 140.46 USD			
Difference	0	4.39% (5.91)	

General attributes		
ISIN	US00846U1016	
Symbol	A	
Exchange	London Stock Exchange	
Currency	USD	
Sector	Technology	
Security type	Stock	
Market cap (m)	38,271 EUR	
Benchmark	S&P 500	

Market data	
Bid (Bid size)	-
Ask (Ask size)	-
Open	140.46 USD
High	140.46 USD
Low	140.46 USD
Close (prev. day)	134.55 USD
VWAP	140.46 USD
Volume (pcs)	46
Trading volume	5,899.32
Number of trades	2
Last size	42

Performance and Risk				
	6m	1Y	3Y	
Perf (%)	-	-	-	
Perf (abs.)	-	-	-	
Beta	1.06	0.89	1.04	
Volatility	1.76	1.46	0.91	



Information about previous performance does not guarantee future performance. $\textbf{Source:} \ \ \textbf{FactSet}$

Price data	
Ø price 5 days Ø volume 5 days (pcs.)	- USD (8)
Ø price 30 days Ø volume 30 days (pcs.)	134.55 USD (20)
Ø price 100 days Ø volume 100 days (pcs.)	134.57 USD (25)
Ø price 250 days Ø volume 250 days (pcs.)	129.92 USD (25)
YTD High date	134.55 USD (2024/04/18)
YTD Low date	129.98 USD (2024/01/17)
52 Weeks High date	138.97 USD (2023/12/21)
52 Weeks Low date	110.56 USD (2023/09/27)
•	,

All listings for AGILENT TECHNOLOGIES INC.					
Exchange 🗦	Date	Time	Price	Trading volume (mio.)	Number of trades
Tradegate	2024/ 05/07	15:47	130.04 EUR	0.00	3
Stuttgart	2024/ 05/07	08:07	130.28 EUR	0.00	1
NYSE	2024/ 05/07	16:33	140.47 USD	24.24	3,342
Munich	2024/ 05/07	08:00	130.12 EUR	0.00	1
London Stock Exchange	2024/	15:49	140.46 USD	0.01	2



	05/07				
Hanover	2024/ 05/07	09:06	130.24 EUR	0.00	1
Hamburg	2024/ 05/07	08:51	130.30 EUR	0.00	1
Frankfurt	2024/ 05/07	08:20	130.28 EUR	0.00	1
Euronext Milan MTF Trading After Hours	-	-	-	0.00	-
Euronext Milan MTF Global Equity Market	2024/ 05/06	17:44	124.32 EUR	0.00	1
Duesseldorf	2024/ 05/07	16:31	129.88 EUR	0.00	4
Berlin	2024/ 05/07	08:08	130.26 EUR	0.00	1



Company profile

Company Logo



Contact Details

AGILENT TECHNOLOGIES INC.

- -

5301 Stevens Creek Boulevard - 95051 Santa Clara

Telefon: +1-408-553-2424

Fax: + E-mail: -

PDF Downloads

Company report: AGILENT TECHNOLOGIES INC.



Agilent Technologies, Inc. engages in the provision of application focused solutions for life sciences, diagnostics, and applied chemical markets. It operates through the following segments: Life Sciences and Applied Markets, Diagnostics and Genomics, and Agilent CrossLab. The Life Sciences and Applied Markets segment offers application-focused solutions that include instruments and software that identify, quantify, and analyze the physical and biological properties of substances and products, as well as the clinical and life sciences research areas to interrogate samples at the molecular and cellular level. The Diagnostics and Genomics segment consists of activity providing active pharmaceutical ingredients for oligo-based therapeutics, as well as solutions that include reagents, instruments, software and consumables. The Agilent CrossLab segment includes startup, operational, training and compliance support, software as a service, and asset management and consultative services. The company was founded in May 1999 and is headquartered in Santa Clara, CA.

Members of Management Board

Œ,

Members of Management Board		
Boon Hwee Koh	Chairman of Board of Directors	
Daniel Podolsky	Member of Board of Directors	
George Scangos	Member of Board of Directors	
Mikael Dolsten	Member of Board of Directors	
Otis Brawley	Member of Board of Directors	
Dow Wilson	Member of Board of Directors	
Hans Bishop	Member of Board of Directors	
Heidi Fields	Member of Board of Directors	
Mala Anand	Member of Board of Directors	
Sue Rataj	Member of Board of Directors	
Mike McMullen	Chairman of Managing Board	
Katharine Knobil	Member of Executive Committee	
Allison Ballmer	Member of Executive Committee	
Diana Chiu	Member of Executive Committee	
Dominique Grau	Member of Executive Committee	
Guillermo Gualino	Member of Executive Committee	
Henrik Ancher- Jensen	Member of Executive Committee	
Jenipher E. Dalton	Member of Executive Committee	



John Kohl	Member of Executive Committee
Michael Tang	Member of Executive Committee
Padraig McDonnell	Member of Executive Committee
Philip Binns	Member of Executive Committee
Robert W. McMahon	Member of Executive Committee
Rodney Gonsalves	Member of Executive Committee
Stephen Bonovich	Member of Executive Committee

