DOVER CORP

ISIN: US2600031080 WKN: 260003108

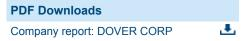
Overview

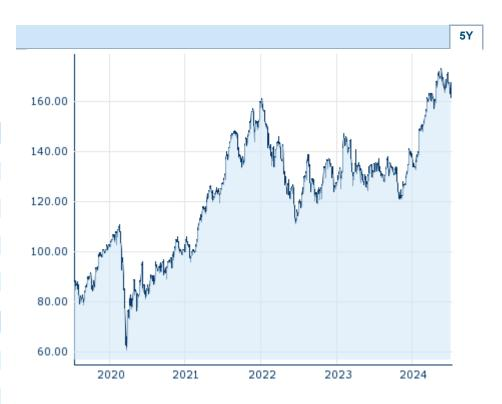
| 2024/07/12 08:02:38 | | | | |
|-----------------------------------|---|--------------|--|--|
| Price 167.50 EUR | | | | |
| Difference | 0 | 1.85% (3.05) | | |

| General attributes | | | | | | |
|--------------------|--------------|--|--|--|--|--|
| ISIN | US2600031080 | | | | | |
| Symbol | DOV | | | | | |
| Exchange | Berlin | | | | | |
| Currency | EUR | | | | | |
| Sector | Industry | | | | | |
| Security type | Stock | | | | | |
| Market cap (m) | 23,323 EUR | | | | | |
| Benchmark | S&P 500 | | | | | |
| | | | | | | |

| Market data | |
|-------------------|------------|
| Bid (Bid size) | - |
| Ask (Ask size) | - |
| Open | 167.50 EUR |
| High | 167.50 EUR |
| Low | 167.50 EUR |
| Close (prev. day) | 164.45 EUR |
| VWAP | - |
| Volume (pcs) | 0 |
| Trading volume | 0.00 |
| Number of trades | 3 |
| Last size | 0 |

| Futures and Options | |
|---------------------|---|
| Related Futures | - |
| Related Options | - |
| | |





Information about previous performance does not guarantee future performance. **Source:** FactSet

Recent research

| on sector on mark | ket | | |
|-------------------|-------------------|-----------------------|----------|
| Date | | Headline | Download |
| 2024/07/12 | 8. J.Z 21 1% | Global Equity Ratings | |
| 2024/06/21 | S. 125 271 176 | Global Equity Ratings | |
| 2024/06/14 | 8. J.Z 21 1% | Global Equity Ratings | |
| 2024/05/29 | S. 125 271 176 | Global Equity Ratings | |
| 2024/04/26 | 8. J.2 27 J.8 | Global Equity Ratings | |



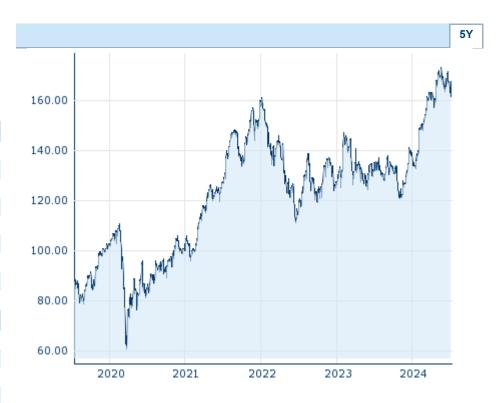
Details

| 2024/07/12 08:02:38 | | | | |
|----------------------------|---|--------------|--|--|
| Price 167.50 EUR | | | | |
| Difference | 0 | 1.85% (3.05) | | |

| General attributes | |
|--------------------|--------------|
| ISIN | US2600031080 |
| Symbol | DOV |
| Exchange | Berlin |
| Currency | EUR |
| Sector | Industry |
| Security type | Stock |
| Market cap (m) | 23,323 EUR |
| Benchmark | S&P 500 |
| | |

| Market data | |
|-------------------|------------|
| Bid (Bid size) | - |
| Ask (Ask size) | - |
| Open | 167.50 EUR |
| High | 167.50 EUR |
| Low | 167.50 EUR |
| Close (prev. day) | 164.45 EUR |
| VWAP | - |
| Volume (pcs) | 0 |
| Trading volume | 0.00 |
| Number of trades | 3 |
| Last size | 0 |

| Performance and Risk | | | | | | |
|----------------------|---------|---------|---------|--|--|--|
| | 6m | 3Y | | | | |
| Perf (%) | +25.00% | +23.71% | +30.05% | | | |
| Perf (abs.) | +33.50 | +32.10 | +38.70 | | | |
| Beta | 0.81 | 0.85 | 0.98 | | | |
| Volatility | 17.37 | 17.94 | 22.79 | | | |



Information about previous performance does not guarantee future performance. $\textbf{Source:} \ \ \textbf{FactSet}$

| Price data | |
|---|-------------------------|
| Ø price 5 days Ø volume 5 days (pcs.) | 163.77 EUR (0) |
| Ø price 30 days Ø volume 30 days (pcs.) | 166.25 EUR (0) |
| Ø price 100 days Ø volume 100 days (pcs.) | 163.28 EUR (0) |
| Ø price 250 days Ø volume 250 days (pcs.) | 145.23 EUR (1) |
| YTD High date | 173.05 EUR (2024/05/23) |
| YTD Low date | 132.20 EUR (2024/01/18) |
| 52 Weeks High date | 173.05 EUR (2024/05/23) |
| 52 Weeks Low date | 120.80 EUR (2023/10/31) |

| Arbitrage views | | | | | |
|-----------------|----------------|-------|------------|-----------------------|------------------|
| Exchange 🖨 | Date | Time | Price | Trading volume (mio.) | Number of trades |
| Tradegate | 2024/07/ 12 | 22:26 | 169.20 EUR | 0.00 | 1 |
| Stuttgart | 2024/07/ 12 | 20:14 | 169.50 EUR | 0.00 | 7 |
| NYSE | 2024/07/ 12 | 22:00 | 184.52 USD | 154.37 | 18,950 |
| Munich | 2024/07/ 12 | 08:02 | 167.45 EUR | 0.00 | 2 |
| London Stock | 2024/03/ | 14:30 | 176.34 USD | 0.01 | 1 |



| Exchange | 18 | | | | |
|-------------|----------------|-------|------------|------|---|
| Hanover | 2024/07/ 12 | 08:01 | 167.45 EUR | 0.00 | 3 |
| Frankfurt | 2024/07/ 12 | 08:05 | 167.40 EUR | 0.00 | 3 |
| Duesseldorf | 2024/07/ 12 | 19:31 | 169.00 EUR | 0.00 | 7 |
| Berlin | 2024/07/ 12 | 08:02 | 167.50 EUR | 0.00 | 3 |



Company profile

Company Logo



Contact Details

DOVER CORP.

- -

3005 Highland Parkway, Suite 200 - 60515 Downers Grove

Telefon: +1-630-541-1540

Fax: +

E-mail: info@dovercorporation.com

PDF Downloads

Company report: DOVER CORP



Company Profile

Dover Corp. operates as a manufacturer and solutions provider delivering innovative equipment and components, consumable supplies, aftermarket parts, software and digital solutions, and support services. It operates through the following segments: Engineered Products, Clean Energy and Fueling, Imaging and Identification, Pumps and Process Solutions, and Climate and Sustainability Technologies. The Engineered Products segment is involved in the equipment, components, software, solutions and services to the vehicle aftermarket, waste handling, industrial automation, aerospace and defense, industrial winch and hoist, and fluid dispensing end-markets. The Clean Energy and Fueling segment focuses on the components, equipment, software, solutions and services enabling safe and reliable storage, transport and dispensing of traditional and clean fuels, cryogenic gases, and other hazardous substances along the supply chain, and safe and efficient operation of convenience retail, retail fueling and vehicle wash establishments, as well as facilities where cryogenic gases are produced, stored or consumed. The Imaging and Identification segment supplies precision marking and coding, product traceability, brand protection and digital textile printing equipment, as well as related consumables, software and services to the global packaged and consumer goods, pharmaceutical, industrial manufacturing, textile and other end-markets. The Pumps and Process Solutions segment consists of specialty pumps and flow meters, highly engineered precision components for rotating and reciprocating machines, fluid connecting solutions and plastics and polymer processing equipment, serving single-use biopharmaceutical production, diversified industrial manufacturing, chemical production, plastics and polymer processing, midstream and downstream oil and gas and other end markets. The Climate and Sustainability Technologies segment refers to innovative and energy-efficient equipment, components and parts for the commercial refrigeration, equipment and systems, heating and cooling, and beverage can-making equipment markets. The company was founded by George L. Ohrstrom in 1947 and is headquartered in Downers Grove, IL.

| Members of Management Board | |
|-----------------------------|---------------------------------|
| Danita Ostling | Member of Board of Directors |
| Deborah DeHaas | Member of Board of Directors |
| Eric Spiegel | Member of Board of Directors |
| H. Gilbertson | Member of Board of Directors |
| Keith Wandell | Member of Board of Directors |
| Kristiane Graham | Member of Board of Directors |
| Marc Howze | Member of Board of Directors |
| Michael Johnston | Member of Board of Directors |
| Michael Mark Manley | Member of Board of Directors |
| Richard J. Tobin | Chairman of Managing Board |
| Brad M. Cerepak | Member of Executive Committee |
| Girish Juneja | Member of Executive Committee |
| Kimberly Bors | Member of Executive |



Committee

