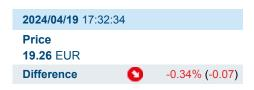
## **EVONIK INDUSTRIES AG**

ISIN: DE000EVNK013 WKN: EVNK01

### Overview



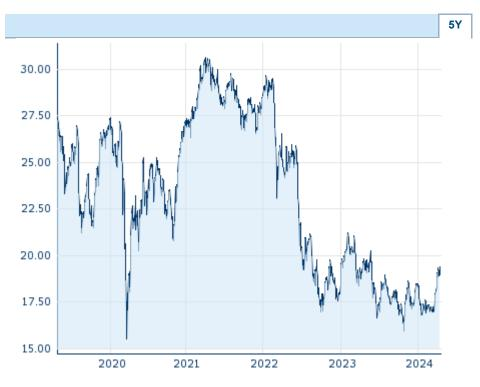
General attributes		
ISIN	DE000EVNK013	
Symbol	EVK	
Exchange	Vienna Stock Exchange	
Currency	EUR	
Sector	Chemical / Pharmaceutical / Health	
Security type	Stock	
Market cap (m)	8,989 EUR	
Benchmark	GERMANY DAX	

Market data	
Bid (Bid size)	19.21 EUR (552)
Ask (Ask size)	19.305 EUR (552)
Open	19.195 EUR
High	19.26 EUR
Low	19.195 EUR
Close (prev. day)	19.325 EUR
VWAP	0.00 EUR
Volume (pcs)	0
Trading volume	0.00
Number of trades	2
Last size	0

<b>Futures and Options</b>	
Related Futures	23
Related Options	-

### **PDF Downloads**

Company report: EVONIK INDUSTRIES 
AG



Information about previous performance does not guarantee future performance. **Source:** FactSet

### **Recent research**

on sector on mark	et		
Date		Headline	Download
2024/04/03	80   28 82   180	Global Equity Ratings	
2024/03/13	6.   26 27   19	Global Equity Ratings	
2024/02/22	80   28 82   180	Global Equity Ratings	
2024/02/14	6.   26 27   19	Global Equity Ratings	
2024/01/23	80   186 82   186	Global Equity Ratings	



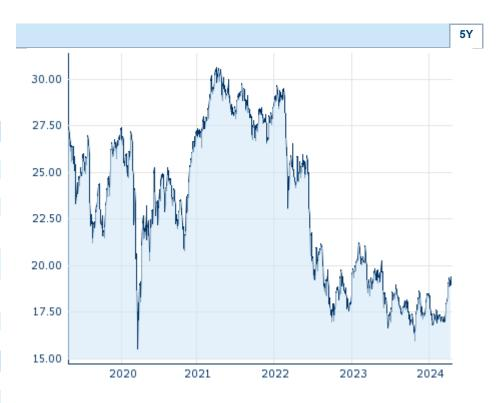
# **Details**

<b>2024/04/19</b> 17:32:34	
Price	
<b>19.26</b> EUR	
Difference 0.0	34% (-0.07)

General attributes		
ISIN	DE000EVNK013	
Symbol	EVK	
Exchange	Vienna Stock Exchange	
Currency	EUR	
Sector	Chemical / Pharmaceutical / Health	
Security type	Stock	
Market cap (m)	8,989 EUR	
Benchmark	GERMANY DAX	

Market data	
Bid (Bid size)	19.21 EUR (552)
Ask (Ask size)	19.305 EUR (552)
Open	19.195 EUR
High	19.26 EUR
Low	19.195 EUR
Close (prev. day)	19.325 EUR
VWAP	0.00 EUR
Volume (pcs)	0
Trading volume	0.00
Number of trades	2
Last size	0

Performance and Risk				
	6m	1Y	3Y	
Perf (%)	+16.23%	-2.65%	-36.87%	
Perf (abs.)	+2.69	-0.53	-11.25	
Beta	0.79	0.86	0.98	
Volatility	20.62	23.13	25.49	



Information about previous performance does not guarantee future performance.  $\textbf{Source:} \ \ \textbf{FactSet}$ 

Price data	
Ø price 5 days   Ø volume 5 days (pcs.)	19.21 EUR (0)
Ø price 30 days   Ø volume 30 days (pcs.)	18.23 EUR (0)
Ø price 100 days   Ø volume 100 days (pcs.)	17.71 EUR (9)
Ø price 250 days   Ø volume 250 days (pcs.)	17.88 EUR (21)
YTD High   date	19.42 EUR (2024/04/18)
YTD Low   date	16.77 EUR (2024/01/18)
52 Weeks High   date	20.24 EUR (2023/05/24)
52 Weeks Low   date	15.94 EUR (2023/10/25)

All listings for EVONIK INDUSTRIES AG					
Exchange 🖨	Date	Time	Price	Trading volume (mio.)	Number of trades
Xetra	2024/ 04/19	17:35	19.29 EUR	9.23	1,414
Vienna Stock Exchange	2024/ 04/19	17:32	19.26 EUR	0.00	2
Tradegate	2024/ 04/19	22:26	19.28 EUR	0.43	91
Stuttgart	2024/ 04/19	21:45	19.195 EUR	0.01	64



SIX Swiss Exchange	2019/ 06/28	17:50	28.47 CHF	0.01	4
Munich	2024/ 04/19	08:04	19.185 EUR	0.00	2
London Stock Exchange European Trade Reporting	2024/ 04/19	17:30	19.1875 EUR	0.00	2
Hanover	2024/ 04/19	08:16	19.025 EUR	0.00	3
Hamburg	2024/ 04/19	08:16	19.025 EUR	0.00	1
Frankfurt	2024/ 04/19	17:20	19.245 EUR	0.02	1
FINRA other OTC Issues	2024/ 03/25	18:17	19.45 USD	0.00	2
Euronext Milan MTF Trading After Hours	2024/ 04/19	17:44	19.255 EUR	0.00	1
Euronext Milan MTF Global Equity Market	2024/ 04/19	17:44	19.255 EUR	0.00	1
Duesseldorf	2024/ 04/19	19:30	19.215 EUR	0.00	6
Berlin	2024/ 04/19	15:55	19.205 EUR	0.00	2



### Company profile

### **Company Logo**

### **Contact Details**

**EVONIK INDUSTRIES AG** 

- -

Rellinghauser Strasse 111 - 45128 Essen

Telefon: +49-201-177-01 Fax: +49-201-177-3475 E-mail: info@evonik.com

### **PDF Downloads**

Company report: EVONIK INDUSTRIES



### **Company Profile**

Evonik Industries AG operates as a holding company, which engages in the manufacture of specialty chemical products. It operates through the following segments: Specialty Aditives, Nutrition & Care, Smart Materials, Performance Materials, and Technology & Infrastructure. The Specialty Aditives segment includes powerful additives and versatile crosslinkers. The Nutrition & Care segment provides products for human well-being and the quality of life. The Smart Materials segment includes businesses with innovative materials that enable resource-saving solutions and replace conventional materials. The Performance Materials segment brings together businesses with the same DNA and it focus on resource-saving production, new applications and specialties. The Technology & Infrastructure segment provides services which are required across the asset lifecycle of chemical production plants. The company was founded in 1919 and is headquartered in Essen, Germany.

Members of Management Board		
Christian Kullmann	Chairman of Managing Board	
Harald Schwager	Member of Executive Committee	
Maike Schuh	Member of Executive Committee	
Thomas Wessel	Member of Executive Committee	

Board of directors	
Bernd Tönjes	Chairman of Supervisory Board
Aldo Belloni	Member of Supervisory Board
Ariane Reinhart	Member of Supervisory Board
Barbara Albert	Member of Supervisory Board
Barbara Grunewald	Member of Supervisory Board
Christian Kohlpaintner	Member of Supervisory Board
Thomas Sauer	Member of Supervisory Board
Volker Trautz	Member of Supervisory Board
Alexandra Krieger	Member of Supervisory Board
Angela Titzrath	Member of Supervisory Board
Cedrik Neike	Member of Supervisory Board
Gerd Schlengermann	Member of Supervisory Board
Gerhard Ribbeheger	Member of Supervisory Board
Harald Sirkorski	Member of Supervisory Board
Hussin El Moussaoui	Member of Supervisory Board
Karin Erhard	Member of Supervisory Board
Martin Albers	Member of Supervisory Board
Martin Kubessa	Member of Supervisory Board
Martina Reisch	Member of Supervisory Board



Michael Rüdiger	Member of Supervisory Board
Ulrich Weber	Member of Supervisory Board
Werner Fuhrmann	Member of Supervisory Board

