## BANK OF CHINA LTD

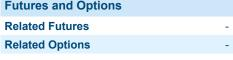
ISIN: CNE1000001Z5 WKN: -

### Overview

<b>2024/05/20</b> 08:08	8:35	
<b>Price 0.4536</b> EUR		
Difference	0	-1.63% (-0.01)

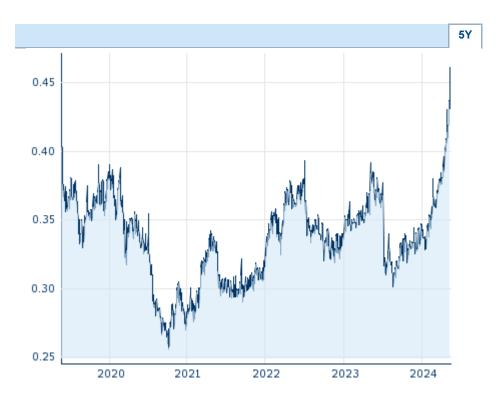
General attr	ibutes
ISIN	CNE1000001Z5
Symbol	3988
Exchange	Stuttgart
Currency	EUR
Sector	Financial
Security type	Stock
Market cap (m)	38,054 EUR
Benchmark	MSCI WORLD INDEX (STRD, UHD)

Market data	
Bid (Bid size)	0.4554 EUR (100,000)
Ask (Ask size)	0.4666 EUR (30,000)
Open	0.4536 EUR
High	0.4536 EUR
Low	0.4536 EUR
Close (prev. day)	0.4611 EUR
VWAP	-
Volume (pcs)	0
Trading volume	0.00
Number of trades	1
Last size	0
Futures and Ontion	ne



### **PDF Downloads**

Company report: BANK OF CHINA LTD 🕹



Information about previous performance does not guarantee future performance. **Source:** FactSet

### **Recent research**

on sector		
Date	Headline	Download
2024/05/20	Akciové trhy - denní zpráva	
2024/05/17	Akciové trhy - denní zpráva	
2024/05/16	Akciové trhy - denní zpráva	
2024/05/15	Akciové trhy - denní zpráva	
2024/05/14	Akciové trhy - Denní zpráva	



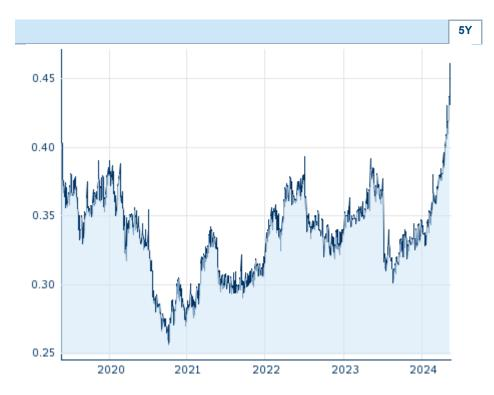
# **Details**

<b>2024/05/20</b> 08:08	3:35	
Price		
<b>0.4536</b> EUR		
Difference	0	-1.63% (-0.01)

General attr	ibutes
ISIN	CNE1000001Z5
Symbol	3988
Exchange	Stuttgart
Currency	EUR
Sector	Financial
Security type	Stock
Market cap (m)	38,054 EUR
Benchmark	MSCI WORLD INDEX (STRD, UHD)

Market data	
Bid (Bid size)	0.4554 EUR (100,000)
Ask (Ask size)	0.4666 EUR (30,000)
Open	0.4536 EUR
High	0.4536 EUR
Low	0.4536 EUR
Close (prev. day)	0.4611 EUR
VWAP	-
Volume (pcs)	0
Trading volume	0.00
Number of trades	1
Last size	0

Performance and Risk				
	6m	1Y	3Y	
Perf (%)	+39.73%	+19.77%	+41.44%	
Perf (abs.)	+0.13	+0.08	+0.14	
Beta	0.52	0.67	0.21	
Volatility	28.77	29.94	30.17	



Information about previous performance does not guarantee future performance.  $\textbf{Source:} \ \ \textbf{FactSet}$ 

Price data	
Ø price 5 days   Ø volume 5 days (pcs.)	0.4408 EUR (9,720)
Ø price 30 days   Ø volume 30 days (pcs.)	0.4089 EUR (44,063)
Ø price 100 days   Ø volume 100 days (pcs.)	0.3708 EUR (18,647)
Ø price 250 days   Ø volume 250 days (pcs.)	0.3483 EUR (17,983)
YTD High   date	0.4611 EUR (2024/05/17)
YTD Low   date	0.3232 EUR (2024/01/22)
52 Weeks High   date	0.4611 EUR (2024/05/17)
52 Weeks Low   date	0.3003 EUR (2023/08/22)

All listings for BANK	OF CHIN	A LTD			
Exchange 🖨	Date	Time	Price	Trading volume (mio.)	Number of trades
Vienna Stock Exchange	2024/05/ 20	09:05	0.4605 EUR	0.00	2
Tradegate	2024/05/ 20	11:08	0.4629 EUR	0.01	6
Stuttgart	2024/05/ 20	08:08	0.4536 EUR	0.00	1
Munich	2024/05/ 20	08:00	0.4486 EUR	0.00	1
Hong Kong Stock	2024/05/	10:08	3.92 HKD	-	-



Exchange	20				
Frankfurt	2024/05/ 20	09:08	0.46 EUR	0.00	2
FINRA other OTC Issues	2024/05/ 17	21:50	0.51 USD	0.02	5
Duesseldorf	2024/05/ 20	09:30	0.4547 EUR	0.00	2
Berlin	2024/05/ 20	80:80	0.4567 EUR	0.00	1



### Company profile

#### **Company Logo**



#### **Contact Details**

BANK OF CHINA LTD.

- -

No. 1 Fuxingmen Nei Dajie, Xicheng District - 100818 Beijing

Telefon: +86-10-6659-6688 Fax: +86-10-6601-6871

E-mail: -

### **PDF Downloads**



### **Company Profile**

Bank of China Ltd. engages in the provision of banking and financial services. It operates through the following business segments: Corporate Banking, Personal Banking, Treasury Operations, Investment Banking, Insurance, and Others. The Corporate Banking segment offers services to corporate customers, government authorities, and financial institutions such as current accounts, deposits, overdrafts, loans, custody, trade related products and other credit facilities, foreign currency, and derivative products. The Personal Banking segment provides services to retail customers such as current accounts, savings, deposits, investment savings products, credit and debit cards, consumer loans, and mortgages. The Treasury Operations segment deals in foreign exchange transactions, customer-based interest rate and foreign exchange derivative transactions, money market transactions, proprietary trading, and asset and liability management. The Investment Banking segment includes debt and equity underwriting and financial advisory, sales and trading of securities, stock brokerage, investment research and asset management services, and private equity investment services. The Insurance segment specializes in the underwriting of general and life insurance business and insurance agency services. The Others segment comprises of investment holding and miscellaneous activities. The company was founded on February 5, 1912 and is headquartered in Beijing, China.

Members of	Management Board
Chengwen Zhuo	Member of Executive Committee
Jiandong Liu	Member of Executive Committee
Jin Liu	Member of Executive Committee
Jingzhen Lin	Member of Executive Committee
Jinn Liu	Member of Executive Committee
Qian Meng	Member of Executive Committee
Rong Zhao	Member of Executive Committee
Xiadong Zhang	Member of Executive Committee
Yi Zhang	Member of Executive Committee
Zhao Cai	Member of Executive Committee

Board of directors	
Hai Jiao Ge	Chairman of Supervisory Board
Hui Liu	Member of Supervisory Board
Ping Hui	Member of Supervisory Board
Sai Peng Jose Chui	Member of Supervisory Board
Wei Nan E.	Member of Supervisory Board
Xiao Lei Liu	Member of Supervisory Board
Yi Yun Chu	Member of Supervisory Board
Yong Yan Shi	Member of Supervisory Board
Bing Hua Huang	Member of Supervisory Board
Cheung Kong Liao	Member of Supervisory Board
Giovanni Tria	Member of Supervisory Board
Han Guang Wei	Member of Supervisory Board
He Hua Zhou	Member of Supervisory Board
Jean-Louis Ekra	Member of Supervisory Board
Jian Gang Zhang	Member of Supervisory Board
Jin Liu	Member of Supervisory Board
Jing Zhen Lin	Member of Supervisory



	Board
Xiang Sen Jia	Member of Supervisory Board
Xiao Hui Lou	Member of Supervisory Board
Yi Zhang	Member of Supervisory Board
Yong Zhang	Member of Supervisory Board

