MERCK & CO. INC.

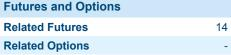
ISIN: **US58933Y1055** WKN: **58933Y105**

Overview

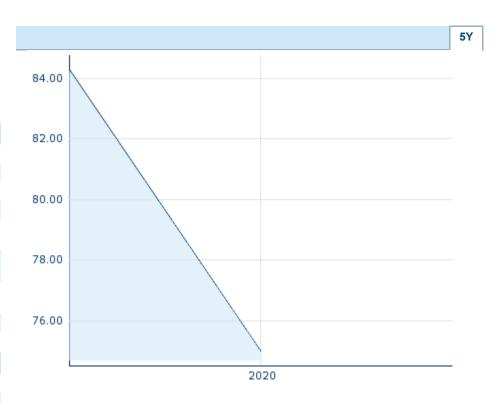
2020/02/03 17:36:	57	
Price 75.00 USD		
Difference	0	-11.01% (-9.28)

hange SIX Swiss Exchange rency USD for Chemical / Pharmaceutical / Health urity Stock	0	
hange SIX Swiss Exchange rency USD tor Chemical / Pharmaceutical / Health urity Stock	General attrib	outes
hange SIX Swiss Exchange rency USD for Chemical / Pharmaceutical / Health urity Stock	ISIN	US58933Y1055
tor Chemical / Pharmaceutical / Health urity Stock	Symbol	MRK
chemical / Pharmaceutical / Health urity Stock	Exchange	SIX Swiss Exchange
Health Stock	Currency	USD
	Sector	
ket cap 254,445 EUR	Security type	Stock
	Market cap (m)	254,445 EUR
chmark S&P 500	Benchmark	S&P 500
	Currency Sector Security type Market cap	USE Chemical / Pharmaceutical Health Stock

Market data	
Bid (Bid size)	100.90 USD (55)
Ask (Ask size)	75.00 USD (30)
Open	75.00 USD
High	75.00 USD
Low	75.00 USD
Close (prev. day)	84.28 USD
VWAP	76.4013 USD
Volume (pcs)	-
Trading volume	-
Number of trades	1
Last size	-
Futures and Options	



PDF Downloads	
Company report: MERCK & CO. INC.	



Information about previous performance does not guarantee future performance. **Source:** FactSet

Recent research

on instrument	on sector	on market	
Date		Headline	Download
2024/09/27	80 Jan 87 Tes	Global Equity Ratings	
2024/09/11	84 L2 27 F8	Global Equity Ratings	
2024/09/05	83 J.B 87 TS	Global Equity Ratings	
2024/08/12	84 L2 27 F8	Global Equity Ratings	
2024/07/24	8.1 L2 27 T%	Global Equity Ratings	.≛.



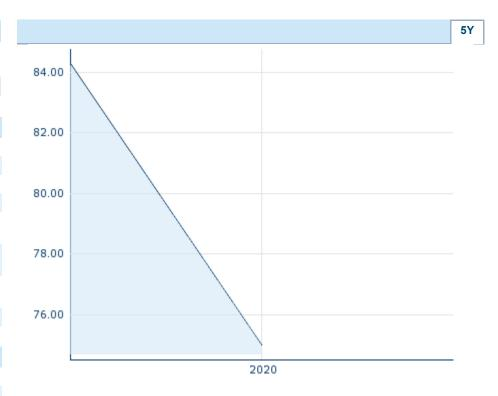
Details

2020/02/03 17:36	:57	
Price		
75.00 USD		
Difference	0	-11.01% (-9.28)

General attributes				
ISIN	US58933Y1055			
Symbol	MRK			
Exchange	SIX Swiss Exchange			
Currency	USD			
Sector	Chemical / Pharmaceutical / Health			
Security type	Stock			
Market cap (m)	254,445 EUR			
Benchmark	S&P 500			

Market data	
Bid (Bid size)	100.90 USD (55)
Ask (Ask size)	75.00 USD (30)
Open	75.00 USD
High	75.00 USD
Low	75.00 USD
Close (prev. day)	84.28 USD
VWAP	76.4013 USD
Volume (pcs)	-
Trading volume	-
Number of trades	1
Last size	-

Performance and Risk							
	6m 1Y 3Y						
Perf (%)	-	-	-				
Perf (abs.)	-	-	-				
Beta	0.08	0.15	0.25				
Volatility	-	-	-				



Information about previous performance does not guarantee future performance. $\textbf{Source:} \ \ \textbf{FactSet}$

Price data	
Ø price 5 days Ø volume 5 days (pcs.)	- USD (-)
Ø price 30 days Ø volume 30 days (pcs.)	- USD (-)
Ø price 100 days Ø volume 100 days (pcs.)	- USD (-)
Ø price 250 days Ø volume 250 days (pcs.)	- USD (-)
YTD High date	- USD (-)
YTD Low date	- USD (-)
52 Weeks High date	- USD (-)
52 Weeks Low date	- USD (-)

All listings for MERCK & CO. INC.					
Exchange 🖨	Date	Time	Price	Trading volume (mio.)	Number of trades
Xetra	2024/ 10/18	17:35	100.40 EUR	0.19	31
Vienna Stock Exchange	2024/ 10/18	17:32	100.40 EUR	0.00	5
Tradegate	2024/ 10/18	22:26	100.00 EUR	0.45	93
Stuttgart	2024/ 10/18	21:31	99.80 EUR	0.00	4
SIX Swiss Exchange	2022/	17:36	400.00 CHF	0.00	1



	12/05				
SIX Swiss Exchange	2020/ 02/03	17:36	75.00 USD	0.00	1
NYSE	2024/ 10/18	22:00	108.70 USD	1,037.57	91,532
Munich	2024/ 10/18	17:26	100.00 EUR	0.00	3
London Stock Exchange	2024/ 10/18	17:35	108.90 USD	3.24	7
Hanover	2024/ 10/18	17:25	100.00 EUR	0.00	4
Hamburg	2024/ 10/18	17:25	100.00 EUR	0.00	4
Frankfurt	2024/ 10/18	15:35	100.80 EUR	0.03	5
Euronext Milan MTF Trading After Hours	2024/ 10/03	19:39	100.40 EUR	0.00	1
Euronext Milan MTF Global Equity Market	2024/ 10/18	17:44	100.40 EUR	0.01	4
Duesseldorf	2024/ 10/18	19:30	99.90 EUR	0.00	7
Berlin	2024/ 10/18	21:48	100.00 EUR	0.00	18



Company profile

Company Logo



Contact Details

MERCK & CO. INC.

- -

126 East Lincoln Avenue - 07065 Rahway

Telefon: +1-908-740-4000

Fax: +

E-mail: -

PDF Downloads

Company report: MERCK & CO. INC.

Ł



Merck & Co., Inc. is a health care company, which engages in the provision of health solutions through its prescription medicines, vaccines, biologic therapies, animal health, and consumer care products. It operates through the following segments: Pharmaceutical, Animal Health, and Other. The Pharmaceutical segment includes human health pharmaceutical and vaccine products. The Animal Health segment discovers, develops, manufactures, and markets animal health products, such as pharmaceutical and vaccine products, for the prevention, treatment and control of disease in livestock, and companion animal species. The Other segment consists of sales for the non-reportable segments of healthcare services. The company was founded in 1891 and is headquartered in Rahway, N.I.

Members of Manage	ement Board
--------------------------	-------------

	3
Christine Seidman	Member of Board of Directors
Paul Rothman	Member of Board of Directors
Risa Lavizzo- Mourey	Member of Board of Directors
Stephen Mayo	Member of Board of Directors
Douglas Baker	Member of Board of Directors
Inge Thulin	Member of Board of Directors
Kathy Warden	Member of Board of Directors
Mary Coe	Member of Board of Directors
Pamela Craig	Member of Board of Directors
Patricia Russo	Member of Board of Directors
Thomas Glocer	Member of Board of Directors
Robert M. Davis	Chairman of Managing Board
Caroline Litchfield	Member of Executive Committee
Chirfi Guindo	Member of Executive Committee
Cristal N. Downing	Member of Executive Committee
Dave Williams	Member of Executive Committee
Dean Y. Li	Member of Executive Committee
Jannie Oosthuizen	Member of Executive Committee
Jennifer Zachary	Member of Executive Committee
Joseph	Member of Executive



Romanelli	Committee
Michael A. Klobuchar	Member of Executive Committee
Richard R. DeLuca Jr.	Member of Executive Committee
Sanat Chattopadhyay	Member of Executive Committee
Steven C. Mizell	Member of Executive Committee

