CHINA OVERSEAS LAND & INVESTMENT LTD.

ISIN: **HK0688002218** WKN: -

Overview

 2024/04/26 08:11:40

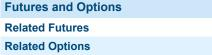
 Price

 1.6455 EUR

 Difference
 11.03% (0.16)

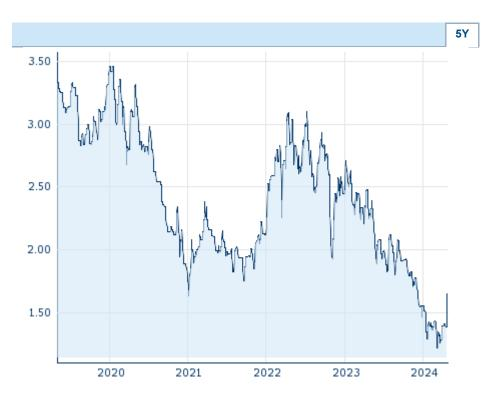
| General attributes | |
|--------------------|-----------------|
| ISIN | HK0688002218 |
| Symbol | 688 |
| Exchange | Munich |
| Currency | EUR |
| Sector | Other |
| Security type | Stock |
| Market cap (m) | 18,253 EUR |
| Benchmark | HANG SENG INDEX |

| Market data | |
|---------------------|------------|
| Bid (Bid size) | - |
| Ask (Ask size) | - |
| Open | 1.6455 EUR |
| High | 1.6455 EUR |
| Low | 1.6455 EUR |
| Close (prev. day) | 1.482 EUR |
| VWAP | 1.322 EUR |
| Volume (pcs) | 0 |
| Trading volume | 0.00 |
| Number of trades | 2 |
| Last size | 0 |
| | |
| Futures and Options | |
| Deleted Eutrope | |



PDF Downloads

Company report: CHINA OVERSEAS LAND & INVESTMENT LTD.



Information about previous performance does not guarantee future performance. **Source:** FactSet

Recent research

| on sector | | | |
|------------|------------------------|-----------------------|----------|
| Date | | Headline | Download |
| 2024/04/26 | 80. 188 82 198 | Global Equity Ratings | ٠ |
| 2024/04/03 | 80. J.22 821 J.28 | Global Equity Ratings | ٠ |
| 2024/03/13 | 80. 188 821 198 | Global Equity Ratings | ٠ |
| 2024/02/22 | 80. L28 821 110 | Global Equity Ratings | |
| 2024/02/14 | 201 202 201 202 | Global Equity Ratings | ٩ |



Details

2024/04/26 08:11:40 Price 1.6455 EUR

Difference

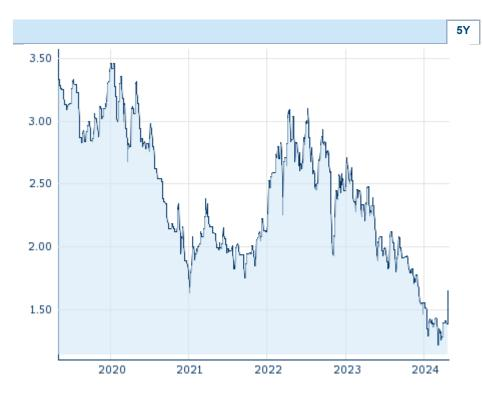
11.03% (0.16)

| General attributes | |
|--------------------|-----------------|
| ISIN | HK0688002218 |
| Symbol | 688 |
| Exchange | Munich |
| Currency | EUR |
| Sector | Other |
| Security type | Stock |
| Market cap (m) | 18,253 EUR |
| Benchmark | HANG SENG INDEX |

0

| Market data | |
|-------------------|------------|
| Bid (Bid size) | - |
| Ask (Ask size) | - |
| Open | 1.6455 EUR |
| High | 1.6455 EUR |
| Low | 1.6455 EUR |
| Close (prev. day) | 1.482 EUR |
| VWAP | 1.322 EUR |
| Volume (pcs) | 0 |
| Trading volume | 0.00 |
| Number of trades | 2 |
| Last size | 0 |

| Performance and Risk | | | | |
|----------------------|--------|---------|---------|--|
| | 6m | 1Y | 3Y | |
| Perf (%) | -8.07% | -27.57% | -22.12% | |
| Perf (abs.) | -0.14 | -0.63 | -0.47 | |
| Beta | 1.48 | 3.43 | 1.14 | |
| Volatility | 36.95 | 33.16 | 32.63 | |



Information about previous performance does not guarantee future performance. **Source:** FactSet

| Price data | |
|---|-------------------------|
| Ø price 5 days Ø volume 5 days (pcs.) | 1.4657 EUR (0) |
| Ø price 30 days Ø volume 30 days (pcs.) | 1.3670 EUR (67) |
| Ø price 100 days Ø volume 100 days (pcs.) | 1.4184 EUR (27) |
| Ø price 250 days Ø volume 250 days (pcs.) | 1.7358 EUR (19) |
| YTD High date | 1.6455 EUR (2024/04/26) |
| YTD Low date | 1.2180 EUR (2024/03/07) |
| 52 Weeks High date | 2.3920 EUR (2023/05/09) |
| 52 Weeks Low date | 1.2180 EUR (2024/03/07) |

| All listings for CHINA OVERSEAS LAND & INVESTME | NT LTD. |
|---|---------|
|---|---------|

| Exchange 🖨 | Date | Time | Price | Trading volume (mio.) | Number of trades |
|-----------------------------|----------------|-------|------------|--------------------------|------------------|
| Tradegate | 2024/04/ 26 | 22:26 | 1.6275 EUR | 0.01 | 3 |
| Stuttgart | 2024/04/ 26 | 10:33 | 1.63 EUR | 0.00 | 4 |
| Munich | 2024/04/ 26 | 08:11 | 1.6455 EUR | 0.00 | 2 |
| Hong Kong Stock Exchange | 2024/04/ 26 | 10:08 | 13.96 HKD | - | - |
| Frankfurt | 2024/04/ | 08:20 | 1.6565 EUR | 0.00 | 2 |



| | 26 | | | | |
|---------------------------|----------------|-------|------------|------|---|
| FINRA other OTC Issues | 2024/04/ 19 | 18:08 | 1.40 USD | 0.01 | 2 |
| Duesseldorf | 2024/04/ 26 | 19:30 | 1.5855 EUR | 0.00 | 7 |
| Berlin | 2024/04/ 26 | 08:08 | 1.6415 EUR | 0.00 | 2 |



Company profile

Company Logo

0

中國海外發展有限公司 CHINA OVERSEAS LAND & INVESTMENT LTD.

Contact Details

- -

CHINA OVERSEAS LAND & INVESTMENT LTD.

PDF Downloads

Company report: CHINA OVERSEAS LAND & INVESTMENT LTD.

÷

Company Profile

China Overseas Land & Investment Ltd. is an investment holding company, which engages in the provision of property development and investment, and other operations. It operates through the following segments: Property Development, Property Investment, and Other Operations. The Property Development segment is involved in the sale of property development. The Property Investment segment offers property rentals. The Other Operations segment consists of hotel operations, provision of construction and building design consultancy services, and others. The company was founded in 1979 and is headquartered in Hong Kong.

| Members of | Management Board |
|-------------------|----------------------------------|
| Zhichao Zhang | Chairman of Managing Board |
| Changsheng Liu | Member of Executive Committee |
| Feng Xu | Member of Executive Committee |
| Guanghui Guo | Member of Executive Committee |
| Huiming Liu | Member of Executive Committee |
| Jianguo Yan | Member of Executive Committee |
| Lei Guo | Member of Executive Committee |
| Liang Luo | Member of Executive Committee |
| Linlin Wang | Member of Executive Committee |
| Sai Kit Lui | Member of Executive Committee |
| Wendong Xu | Member of Executive Committee |
| Xianyong Liu | Member of Executive Committee |
| Xin Cheng | Member of Executive Committee |
| Xiwei Fu | Member of Executive Committee |
| Yingjun Li | Member of Executive Committee |

| Board of director |
|-------------------|
|-------------------|

| Jian Guo Yan | Chairman of Supervisory Board |
|------------------|----------------------------------|
| Ka Keung Chan | Member of Supervisory Board |
| Guang Hui Guo | Member of Supervisory Board |
| Liang Luo | Member of Supervisory Board |
| Man Bun Li | Member of Supervisory Board |
| Wen Hai Zhao | Member of Supervisory Board |
| Yong Zhuang | Member of Supervisory Board |

