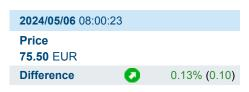
## ALIBABA GROUP HOLDING LTD. SP. ADR

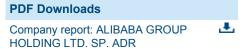
ISIN: **US01609W1027** WKN: **01609W102** 

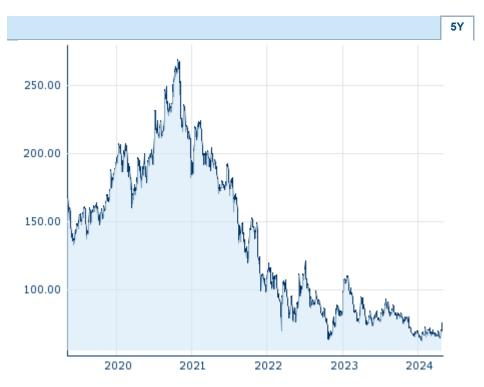
### Overview



General attr	ibutes
ISIN	US01609W1027
Symbol	BABA
Exchange	Stuttgart
Currency	EUR
Sector	IT-Technology
Security type	Stock
Market cap (m)	180,485 EUR
Benchmark	MSCI WORLD INDEX (STRD, UHD)

Market data	
Bid (Bid size)	75.30 EUR (584)
Ask (Ask size)	75.40 EUR (670)
Open	75.50 EUR
High	75.50 EUR
Low	75.50 EUR
Close (prev. day)	75.40 EUR
VWAP	-
Volume (pcs)	13
Trading volume	981.50
Number of trades	1
Last size	13
<b>Futures and Options</b>	
Related Futures	15
Related Options	-





Information about previous performance does not guarantee future performance. **Source:** FactSet

### **Recent research**

on instrument	on sector		
Date		Headline	Download
2024/04/26	800   100 800   100	Global Equity Ratings	
2024/04/03	60. L26 671 PG	Global Equity Ratings	
2024/03/13	80. 128 821 108	Global Equity Ratings	
2024/02/22	60. L26 671 PG	Global Equity Ratings	
2024/02/14	80. 128 801 100	Global Equity Ratings	



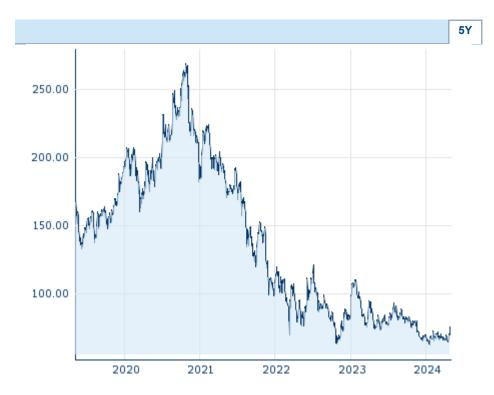
# **Details**

<b>2024/05/06</b> 08:00:23		
Price		
<b>75.50</b> EUR		
Difference	0	0.13% (0.10)

General attr	ibutes
ISIN	US01609W1027
Symbol	BABA
Exchange	Stuttgart
Currency	EUR
Sector	IT-Technology
Security type	Stock
Market cap (m)	180,485 EUR
Benchmark	MSCI WORLD INDEX (STRD, UHD)

Market data	
Bid (Bid size)	75.30 EUR (584)
Ask (Ask size)	75.40 EUR (670)
Open	75.50 EUR
High	75.50 EUR
Low	75.50 EUR
Close (prev. day)	75.40 EUR
VWAP	-
Volume (pcs)	13
Trading volume	981.50
Number of trades	1
Last size	13

Performance and Risk				
	6m	1Y	3Y	
Perf (%)	-5.34%	+2.17%	-60.73%	
Perf (abs.)	-4.25	+1.60	-116.60	
Beta	1.07	1.23	1.42	
Volatility	36.34	36.37	52.78	



Information about previous performance does not guarantee future performance.  $\textbf{Source:} \ \ \textbf{FactSet}$ 

Price data	
Ø price 5 days   Ø volume 5 days (pcs.)	73.08 EUR (1,095)
Ø price 30 days   Ø volume 30 days (pcs.)	67.97 EUR (972)
Ø price 100 days   Ø volume 100 days (pcs.)	67.73 EUR (1,409)
Ø price 250 days   Ø volume 250 days (pcs.)	75.22 EUR (1,038)
YTD High   date	76.10 EUR (2024/05/03)
YTD Low   date	61.00 EUR (2024/01/19)
52 Weeks High   date	93.20 EUR (2023/07/31)
52 Weeks Low   date	61.00 EUR (2024/01/19)

All listings for ALIBABA GROUP HOLDING LTD. SP. ADR					
Exchange 🖨	Date	Time	Price	Trading volume (mio.)	Number of trades
Xetra	2024/05/ 06	10:01	75.30 EUR	0.20	56
Vienna Stock Exchange	2024/05/ 06	09:05	75.80 EUR	0.01	1
Tradegate	2024/05/ 06	10:02	75.40 EUR	0.92	70
Stuttgart	2024/05/ 06	08:00	75.50 EUR	0.00	1
SIX Swiss Exchange	2020/02/	17:36	169.10 USD	0.00	1



	24				
SIX Swiss Exchange	2023/08/ 21	17:36	160.00 CHF	0.00	1
NYSE	2024/05/ 03	22:02	81.33 USD	1,564.00	167,611
Munich	2024/05/ 06	09:15	75.40 EUR	0.00	1
London Stock Exchange	2024/05/ 03	17:35	80.70 USD	25.66	65
Hanover	2024/05/ 06	08:59	75.40 EUR	0.00	2
Hamburg	2024/05/ 06	08:22	75.40 EUR	0.01	1
Frankfurt	2024/05/ 06	08:06	75.60 EUR	0.01	2
Duesseldorf	2024/05/ 06	09:10	75.20 EUR	0.00	3
Berlin	2024/05/ 06	08:11	75.50 EUR	0.00	1



### Company profile

#### **Company Logo**



### **Contact Details**

ALIBABA GROUP HOLDING LTD.

- -

969 West Wen Yi Road, Yu Hang District - 311121 Hangzhou

Telefon: +86-571-8502-2088 Fax: +86-571-8656-1717

E-mail: alibaba@service.alibaba.com

### **PDF Downloads**

Company report: ALIBABA GROUP HOLDING LTD. SP. ADR



**Company Profile** 

Alibaba Group Holding Ltd. engages in providing technology infrastructure and marketing reach. It operates through the following business segments: China Commerce, International Commerce, Local Consumer Services, Cainiao, Cloud, Digital Media and Entertainment, and Innovation Initiatives and Others segments. The Core Commerce segment consists of platforms operating in retail and wholesale. The China Commerce segment includes China commerce retail and wholesale businesses. The International Commerce segment focuses on international commerce retail and wholesale businesses. The Local Consumer Services segment is involved in "To-Home" businesses, which include Ele.me, local services and delivery platform, and Taoxianda, and "To-Destination" segment businesses which include Amap, the provider of mobile digital map, navigation and real-time traffic information, and restaurant and local services guide platform. The Cainiao segment has Cainiao Network and offers domestic and international one-stop-shop logistics services and supply chain management solution. The Cloud segment includes Alibaba Cloud and DingTalk. The company was founded by Chung Tsai and Yun Ma on June 28, 1999 and is headquartered in Hangzhou, China.

Members of	Management Board
Eddie Wu	Chairman of Managing Board
Fan Jiang	Member of Executive Committee
J. Michael Evans	Member of Executive Committee
Jane Jiang	Member of Executive Committee
Joseph C. Tsai	Member of Executive Committee
Lin Wan	Member of Executive Committee
Luyuan Fan	Member of Executive Committee
Maggie Wei Wu	Member of Executive Committee
Sara Yu	Member of Executive Committee
Sara Yu	Member of Executive Committee
Toby Xu	Member of Executive Committee
Trudy Shan Dai	Member of Executive Committee

Member of Executive

Member of Executive

Committee

Committee

Yongfu Yu

Zeming Wu

Board of directors				
Chung Hsin Tsai	Chairman of Supervisory Board			
Weijian Shan	Member of Supervisory Board			
Chih Yuan Yang	Member of Supervisory Board			
John Evans	Member of Supervisory Board			
Kabir Misra	Member of Supervisory Board			
Kong-Ping Ng	Member of Supervisory Board			
Wan Ling Martello	Member of Supervisory Board			
Wei Wu	Member of Supervisory Board			
Yun-Lien Lee	Member of Supervisory Board			

