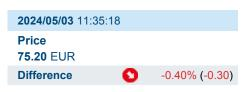
ALIBABA GROUP HOLDING LTD. SP. ADR

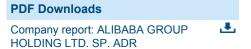
ISIN: **US01609W1027** WKN: **01609W102**

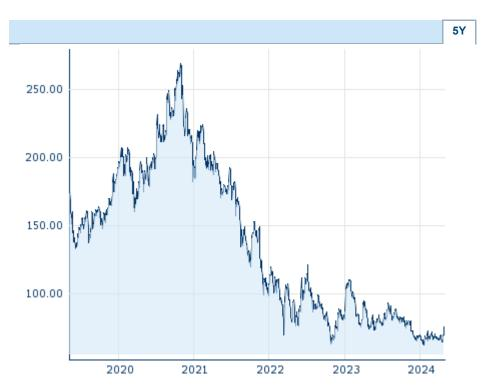
Overview



General attr	ibutes
ISIN	US01609W1027
Symbol	BABA
Exchange	Stuttgart
Currency	EUR
Sector	IT-Technology
Security type	Stock
Market cap (m)	180,994 EUR
Benchmark	MSCI WORLD INDEX (STRD, UHD)

Market data	
Bid (Bid size)	75.20 EUR (231)
Ask (Ask size)	75.30 EUR (1,513)
Open	75.10 EUR
High	76.10 EUR
Low	75.10 EUR
Close (prev. day)	75.50 EUR
VWAP	-
Volume (pcs)	323
Trading volume	24,316.00
Number of trades	8
Last size	250
Futures and Options	
Related Futures	15
Related Options	_





Information about previous performance does not guarantee future performance. **Source:** FactSet

Recent research

on instrument	on sector		
Date		Headline	Download
2024/04/26	800 100 800 100	Global Equity Ratings	
2024/04/03	60. L26 671 PG	Global Equity Ratings	
2024/03/13	80. 128 821 108	Global Equity Ratings	
2024/02/22	60. L26 671 PG	Global Equity Ratings	
2024/02/14	80. 128 801 100	Global Equity Ratings	



Details

2024/05/03 11:35	:18	
Price		
75.20 EUR		
Difference	0	-0.40% (-0.30)

General attr	ibutes
ISIN	US01609W1027
Symbol	BABA
Exchange	Stuttgart
Currency	EUR
Sector	IT-Technology
Security type	Stock
Market cap (m)	180,994 EUR
Benchmark	MSCI WORLD INDEX (STRD, UHD)

Market data	
Bid (Bid size)	75.20 EUR (231)
Ask (Ask size)	75.30 EUR (1,513)
Open	75.10 EUR
High	76.10 EUR
Low	75.10 EUR
Close (prev. day)	75.50 EUR
VWAP	-
Volume (pcs)	323
Trading volume	24,316.00
Number of trades	8
Last size	250

Performance and Risk					
	6m 1Y 3Y				
Perf (%)	-4.07%	+1.89%	-60.72%		
Perf (abs.)	-3.20	+1.40	-116.70		
Beta	1.10	1.23	1.42		
Volatility	36.34	36.39	52.78		



Information about previous performance does not guarantee future performance. $\textbf{Source:} \ \ \textbf{FactSet}$

Price data	
Ø price 5 days Ø volume 5 days (pcs.)	71.54 EUR (1,102)
Ø price 30 days Ø volume 30 days (pcs.)	67.71 EUR (976)
Ø price 100 days Ø volume 100 days (pcs.)	67.64 EUR (1,439)
Ø price 250 days Ø volume 250 days (pcs.)	75.26 EUR (1,038)
YTD High date	75.90 EUR (2024/02/07)
YTD Low date	61.00 EUR (2024/01/19)
52 Weeks High date	93.20 EUR (2023/07/31)
52 Weeks Low date	61.00 EUR (2024/01/19)

All listings for ALIBABA GROUP HOLDING LTD. SP. ADR					
Exchange 🖨	Date	Time	Price	Trading volume (mio.)	Number of trades
Xetra	2024/05/ 03	12:35	75.20 EUR	1.42	193
Vienna Stock Exchange	2024/05/ 03	09:05	75.90 EUR	0.00	1
Tradegate	2024/05/ 03	12:35	75.20 EUR	1.28	184
Stuttgart	2024/05/ 03	11:35	75.20 EUR	0.02	8
SIX Swiss Exchange	2020/02/	17:36	169.10 USD	0.00	1



	24				
SIX Swiss Exchange	2023/08/ 21	17:36	160.00 CHF	0.00	1
NYSE	2024/05/ 02	22:00	80.33 USD	2,920.06	293,230
Munich	2024/05/ 03	09:26	75.70 EUR	0.00	1
London Stock Exchange	2024/05/ 03	09:00	81.20 USD	0.00	1
Hanover	2024/05/ 03	08:00	75.00 EUR	0.00	1
Hamburg	2024/05/ 03	11:04	75.20 EUR	0.03	3
Frankfurt	2024/05/ 03	12:15	75.20 EUR	1.28	24
Duesseldorf	2024/05/ 03	09:10	75.90 EUR	0.00	2
Berlin	2024/05/ 03	09:01	76.10 EUR	0.00	2



Company profile

Company Logo



Contact Details

ALIBABA GROUP HOLDING LTD.

- -

969 West Wen Yi Road, Yu Hang District - 311121 Hangzhou

Telefon: +86-571-8502-2088 Fax: +86-571-8656-1717

E-mail: alibaba@service.alibaba.com

PDF Downloads

Company report: ALIBABA GROUP HOLDING LTD. SP. ADR



Company Profile

Alibaba Group Holding Ltd. engages in providing technology infrastructure and marketing reach. It operates through the following business segments: China Commerce, International Commerce, Local Consumer Services, Cainiao, Cloud, Digital Media and Entertainment, and Innovation Initiatives and Others segments. The Core Commerce segment consists of platforms operating in retail and wholesale. The China Commerce segment includes China commerce retail and wholesale businesses. The International Commerce segment focuses on international commerce retail and wholesale businesses. The Local Consumer Services segment is involved in "To-Home" businesses, which include Ele.me, local services and delivery platform, and Taoxianda, and "To-Destination" segment businesses which include Amap, the provider of mobile digital map, navigation and real-time traffic information, and restaurant and local services guide platform. The Cainiao segment has Cainiao Network and offers domestic and international one-stop-shop logistics services and supply chain management solution. The Cloud segment includes Alibaba Cloud and DingTalk. The company was founded by Chung Tsai and Yun Ma on June 28, 1999 and is headquartered in Hangzhou, China.

Members of	Management Board
Eddie Wu	Chairman of Managing Board
Fan Jiang	Member of Executive Committee
J. Michael Evans	Member of Executive Committee
Jane Jiang	Member of Executive Committee
Joseph C. Tsai	Member of Executive Committee
Lin Wan	Member of Executive Committee
Luyuan Fan	Member of Executive Committee
Maggie Wei Wu	Member of Executive Committee
Sara Yu	Member of Executive Committee
Sara Yu	Member of Executive Committee
Toby Xu	Member of Executive Committee
Trudy Shan Dai	Member of Executive Committee

Member of Executive

Member of Executive

Committee

Committee

Yongfu Yu

Zeming Wu

Board of directors				
Chung Hsin Tsai	Chairman of Supervisory Board			
Weijian Shan	Member of Supervisory Board			
Chih Yuan Yang	Member of Supervisory Board			
John Evans	Member of Supervisory Board			
Kabir Misra	Member of Supervisory Board			
Kong-Ping Ng	Member of Supervisory Board			
Wan Ling Martello	Member of Supervisory Board			
Wei Wu	Member of Supervisory Board			
Yun-Lien Lee	Member of Supervisory Board			

