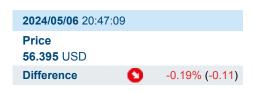
## CATALENT INC.

ISIN: **US1488061029** WKN: **148806102** 

### Overview

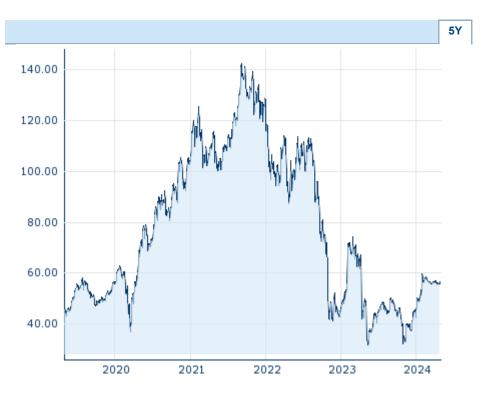


General attributes		
ISIN	US1488061029	
Symbol	CTLT	
Exchange	NYSE	
Currency	USD	
Sector	Chemical / Pharmaceutical / Health	
Security type	Stock	
Market cap (m)	9,505 EUR	
Benchmark	S&P 500	

Market data	
Bid (Bid size)	56.39 USD (200)
Ask (Ask size)	56.40 USD (300)
Open	56.57 USD
High	56.57 USD
Low	56.36 USD
Close (prev. day)	56.50 USD
VWAP	56.478593 USD
Volume (pcs)	698,928
Trading volume	39,472,703.63
Number of trades	9,048
Last size	100

Futures and Options	
Related Futures	-
Related Options	-





Information about previous performance does not guarantee future performance. **Source:** FactSet

### **Recent research**

on sector on mark	et		
Date		Headline	Download
2024/04/26	80   70 80   100	Global Equity Ratings	
2024/04/03	80 J.Z 27 J.S	Global Equity Ratings	
2024/03/13	80   70 80   100	Global Equity Ratings	
2024/02/22	80 J.Z 27 J.S	Global Equity Ratings	
2024/02/14	80   70 80   100	Global Equity Ratings	



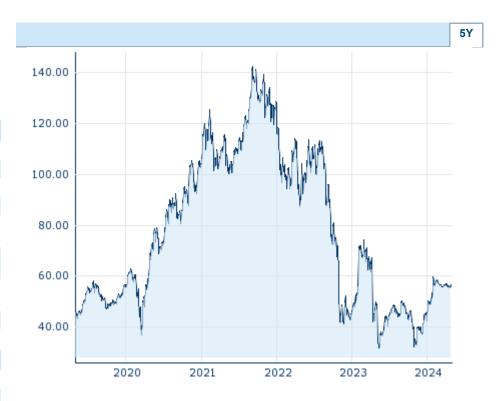
# **Details**

<b>2024/05/06</b> 20:47	<b>'</b> :09	
<b>Price 56.395</b> USD		
Difference	0	-0.19% (-0.11)

General attributes		
ISIN	US1488061029	
Symbol	CTLT	
Exchange	NYSE	
Currency	USD	
Sector	Chemical / Pharmaceutical / Health	
Security type	Stock	
Market cap (m)	9,505 EUR	
Benchmark	S&P 500	

Market data	
Bid (Bid size)	56.39 USD (200)
Ask (Ask size)	56.40 USD (300)
Open	56.57 USD
High	56.57 USD
Low	56.36 USD
Close (prev. day)	56.50 USD
VWAP	56.478593 USD
Volume (pcs)	698,928
Trading volume	39,472,703.63
Number of trades	9,048
Last size	100

Performance and Risk				
	6m	1Y	3Y	
Perf (%)	+60.19%	+15.68%	-49.45%	
Perf (abs.)	+21.23	+7.66	-55.28	
Beta	0.95	0.91	1.19	
Volatility	35.73	52.75	53.37	



Information about previous performance does not guarantee future performance.  $\textbf{Source:} \ \textbf{FactSet}$ 

Price data	
Ø price 5 days   Ø volume 5 days (pcs.)	56.198 USD (1,649,073)
Ø price 30 days   Ø volume 30 days (pcs.)	56.280 USD (1,666,206)
Ø price 100 days   Ø volume 100 days (pcs.)	53.066 USD (2,411,688)
Ø price 250 days   Ø volume 250 days (pcs.)	46.698 USD (2,868,294)
YTD High   date	60.200 USD (2024/02/05)
YTD Low   date	42.110 USD (2024/01/04)
52 Weeks High   date	60.200 USD (2024/02/05)
52 Weeks Low   date	31.450 USD (2023/05/15)

Arbitrage views					
Exchange	Date	Time	Price	Trading volume (mio.)	Number of trades
Tradegate	2024/05/ 06	17:03	52.40 EUR	0.00	1
Stuttgart	2024/05/ 06	19:02	52.36 EUR	0.00	2
NYSE	2024/05/ 06	20:47	56.395 USD	39.47	9,048
Munich	2024/05/ 06	08:11	52.49 EUR	0.00	1
Frankfurt	2024/05/	08:03	52.32 EUR	0.00	1



	06			
Berlin	2024/05/ 06	08:11 52.33 EUR	0.00	1



### Company profile

### **Company Logo**

### **Contact Details**

CATALENT INC.

\_ \_

14 Schoolhouse Road - 08873 Somerset

Telefon: +1-732-537-6200

Fax: +

E-mail: info@catalent.com

### **PDF Downloads**

Company report: CATALENT INC.



±.

Catalent, Inc. is a holding company, which engages in the provision of delivery technologies, development, and manufacturing solutions for drugs, biologics, cell and gene therapies, and consumer health products. It operates through the following segments: Softgel and Oral Technologies, Biologics, Oral and Specialty Delivery, and Clinical Supply Services. The Softgel and Oral Technologies segment offers formulation, development, and manufacturing services for soft capsules or softgels, as well as large-scale production of oral solid dose forms for pharmaceutical and consumer health markets and supporting ancillary services. The Biologics segment develops and produces biologic cell-line, cell therapy, and viral vector gene therapy, formulation for parenteral dose forms, which include prefilled syringes, vials, and cartridges, and analytical development and testing services for large molecules. The Oral and Specialty Delivery segment is composed of advanced formulation of a range of technologies along with integrated downstream clinical development and commercial supply solutions. The Clinical Supply Services segment is involved in packaging, storage, distribution, and inventory management of drugs and biologics in clinical trials. The company was founded in 1933 and is headquartered in Somerset, NJ.

Members of M	anagement Board
John Greisch	Chairman of Board of Directors
Donald Morel	Member of Board of Directors
Frank D'Amelio	Member of Board of Directors
Gregory Lucier	Member of Board of Directors
J. Carroll	Member of Board of Directors
Jack Stahl	Member of Board of Directors
Michael Barber	Member of Board of Directors
Michelle Ryan	Member of Board of Directors
Rolf Classon	Member of Board of Directors
Stephanie Okey	Member of Board of Directors
Steven Barg	Member of Board of Directors
Alessandro Maselli	Chairman of Managing Board
Charles Lickfold	Member of Executive Committee
Joseph A. Ferraro	Member of Executive Committee
Karen Santiago	Member of Executive Committee
Lisa Evoli	Member of Executive Committee
Matti Masanovich	Member of Executive Committee



Ricky Hopson Member of Executive Committee

